



Board of Directors

| Dr. P. Sreemannarayana |
|-------------------------|
| Mr. Y. Nayudamma |
| Mr. Y. Janaki Ramaiah |
| Dr. Y. Venkateswarlu |
| a. Mr. K. Srinivasa Rao |
| Mr. P. Anjaneyulu |
| Dr. G. S. R. Anjaneyulu |
| Mr. M. Sree Ram Murthy |
| Mr. K. Ravindra Babu |
| Mr. S. Y. Sampath Kumar |
| Mrs. G. Vijitha |
| Mr. N. Nagendra Naidu |
| Mr. Pavansingh Thakur |
| Mr. B. Sambasiva Rao |

- Chairman
- Managing Director
- Executive Director
- Director
- Alternate Director
- Director
- Independent Director
- Independent Director
- Independent Director (upto 12-05-2023)
- Independent Director
- Independent Director
- Independent Director (w.e.f. 27-05-2023)
- Company Secretary & Compliance Officer
- Chief Financial Officer

Auditors

M/s. Yelamanchi & Associates Chartered Accountants, 806, Raghava Ratna Towers, Chirag Ali Lane, Hyderabad - 500 001.

Secretarial Auditors

M/s. Vijendra & Co., Company Secretaries, No.1-57/38, C Block, 3rd Floor, Sri Ram Nagar Colony, Kondapur, Hyderabad – 500 084.

Bankers

M/s. The Federal Bank Limited, Hyderabad Branch, Bank Street, Koti, Hyderabad - 500 001.

Common Share Transfer Agents

(Physical & Electronic)

M/s. Bigshare Service's Pvt. Limited, No.306, 3rd Floor, Right Wing, Amrutha Ville, Opp: Yashoda Hospital, Raj Bhavan Road, Somajiguda, Hyderabad - 500 082. Phone No: 040-23374967.

Corporate Office

No.8-3-229/23, First Floor, Thaherville, Yousufguda Checkpost, Hyderabad - 500 045. Phone No: 040-23557712, 23557713.

Registered Office & Factory

Survey No. 628, Temple Street, Bonthapally - 502 313, Gummadidala Mandal, Sangareddy Dist., Telangana State.

Notice of Annual General Meeting:

Notice is hereby given that the Thirty Fifth Annual General Meeting of the Members of M/s Phyto Chem (India) Limited (CIN: L24110TG1989 PLC009500) will be held on Friday the 27th day of September 2024 at 11:45 A.M. at the Registered Office of the Company at # Survey No. 628, Temple Street, Bonthapally - 502 313, Gummadidala Mandal, Sangareddy District, Telangana State, India to transact the following business:

Ordinary Business:

- To receive, consider and adopt the Audited Financial Statements of the Company as at 31st March 2024, along with the Reports of the Board of Directors and Auditors thereon.
- To appoint a Director in place of Dr. Sreemannarayana Prathipati (DIN: 00377472), who retires by rotation and being eligible, offers himself for reappointment.

Special Business:

 Re-appointment of Mr. Y. Janaki Ramaiah (DIN: 06949910) as Executive Director of the Company.

To consider and if thought fit, to pass with or without modification(s) the following resolution as Ordinary Resolution:

"RESOLVED THAT pursuant to provisions of Sections 196 and 197 read with Schedule V and all other applicable provisions if any, of the Companies Act, 2013 and the Companies (Appointment and Remuneration of Managerial Personnel) Rules, 2014 (including any statutory modification(s) or re-enactment thereof for the time being in force) and as recommended by Nomination and Remuneration Committee, approval of the Company be and is hereby accorded to the reappointment of Mr. Y. Janaki Ramaiah (DIN: 06949910) as Executive Director of the Company for a period of 5 years w.e.f. 29th July, 2024 on the following revised terms and conditions."

- a. Salary: Rs.1,55,000.00 per month in scale of Rs.1,55,000.00 - Rs.20,000.00 -Rs.2,35,000.00
- b. Incentive Bonus: Equivalent to one month salary.
- c. Perquisites:
- i. P.F: 12% of the salary as per applicable rules,

- ii. Gratuity: Half month salary per every year of completed service,
- iii. Entitled to encashment of Leave at the end of tenure which will not be included in the computation of the ceiling on perquisites.

"RESOLVED FURTHER THAT the terms and conditions of the said reappointment may be altered and varied from time to time by the Board as it may, in its discretion, deem fit and remuneration payable to Mr. Y. Janaki Ramaiah (DIN: 06949910) shall not exceed the overall ceiling of the total managerial remuneration as provided under Section 197 of the Companies Act, 2013 or such other limits as may be prescribed from time to time including the remuneration payable to other Directors."

"RESOLVED FURTHER THAT in the event of loss or inadequacy of profits in any financial year, during his tenure as Excutive Director, minimum remuneration shall alone be paid as prescribed under provisions of the Companies Act, 2013 and Schedule V.

"**RESOLVED FURTHER THAT** the Board of Directors of the Company be and are hereby authorised to do all such acts and deeds as may be necessary, proper or expedient to give effect to this resolution."

For and on behalf of the Board

Y. Nayudamma Managing Director DIN: 00377721

Place : Hyderabad Date : 12th August 2024



<u>Notes</u>

 A member entitled to attend and vote at the Annual General Meeting is entitled to appoint a proxy to attend and vote on poll instead of himself/ herself and a proxy need not be a member of the Company. The instrument of Proxy in order to be effective should be deposited at its Registered Office of the Company not later than forty eight hours before the commencement of the meeting.

A person can act as a proxy on behalf of members not exceeding fifty and holding in aggregate not more than ten percent of the total share capital of the Company carrying voting rights. A member holding more than ten percent of the total share capital of the Company carrying voting rights may appoint a single person as proxy and such person shall not act as a proxy for any other person or shareholders.

- The Register of Members and Share Transfer Books of the Company will remain closed from 21-09-2024 to 27-09-2024 (both days inclusive) for the purpose of the meeting.
- 3. Electronic copy of the Annual Report and the Notice of the Annual General Meeting of the Company 'inter-alia' indicating the process and manner of e-voting along with Attendance Slip and Proxy Form are being sent to all the members whose e-mail id's are registered with the Company/ Depository Participant (s) for communication purposes, unless any member has requested for a hard copy of the same. For members who have not registered their e-mail address, physical copies of the above documents are being sent in the permitted mode.
- 4. Members are requested to notify any change in their addresses to the Company or Registrar and Transfer Agent of the Company immediately. Members holding shares in electronic form are requested to approach Depository Participants in case of any change of address, e-mail id's and Bank details.

The Members are aware that the Company's shares are tradable compulsorily in electronic form and your Company has established connectivity with Central Depository Services (India) Limited (CDSL) and National Securities Depository Limited (NSDL). In view of the numerous advantages offered by the depository system, the Members are requested to avail the facility of Dematerialisation of the Company's shares on NSDL or CDSL. The ISIN allotted to the Company's Equity shares is **INE 037C01010**.

- 5. Members are requested to affix their signatures at the space provided on the attendance slip annexed to proxy form and handover the slip at the entrance of the meeting hall. The Corporate Members are requested to send a duly certified copy of the Board Resolution/ Power of Attorney authorising their representatives to attend and vote at the Annual General Meeting.
- 6. Members may also note that the Notice of the Annual General Meeting and the Annual Report will also be available on the Company's website. The physical copies of the aforesaid documents will also be available at the Company's Registered Office at # Survey No. 628, Temple Street, Bonthapally – 502 313, Gummadidala Mandal, Sangareddy District, Telangana State for inspection during normal business hours on all working days. Even after registering for e-communication, members are entitled to receive such communication in physical form upon making a request for the same by post at free of cost.
- 7. Voting through Electronic means:
- a. The Company is pleased to provide members the facility to exercise their right to vote on the resolutions as set out in the Notice calling for the Annual General Meeting (AGM) by 'electronic means' and all the business may be transacted through e-voting services provided by Central Depository Services (India) Limited (CDSL), in compliance with the provisions of Section 108 of the Companies Act, 2013 and Rule 20 of the Companies (Management and Administration) Rules, 2014 as amended.
- b. Voting rights are reckoned on the basis of the shares registered in the names of the members/ beneficial owners as on the record date fixed for this purpose viz., **20-09-2024.**
- c. Mr. Palavalasa Vijendra, representing M/s. Vijendra & Co., Practicing Company Secretary has been appointed as scrutinizer for conducting the e-voting process in a fair and transparent manner.
- d. Members are requested to read the instructions given below:
- e. The e-voting facility is available at the link:

| EVSN (e-voting | Commencement | End |
|------------------|--------------|-------------|
| Sequence Number) | of e-voting | of e-voting |
| 240822025 | 24-09-2024 | 26-09-2024 |

In case of members receiving e-mail:

- i. Log on to the e-voting website: www.evotingindia.com.
- ii. Click on "Shareholders" tab to cast your votes.
- Now, select the "EVSN" along with "PHYTO CHEM (INDIA) LIMITED" from the drop down menu and click on "SUBMIT".
- iv. Now Enter your User ID
 - a. For CDSL: 16 digits beneficiary ID,
 - b. For NSDL: 8 Character DP ID followed by 8 Digits Client ID,
 - c. Members holding shares in Physical Form should enter Folio Number registered with the Company.
- v. Next enter the Image Verification as displayed and Click on Login.
- vi. If you are holding shares in demat form and had logged on to <u>www.evotingindia.com</u> and voted on an earlier voting of any Company, then your existing password is to be used.
- vii. If you are a **first time user**, follow the steps given below:

| | For Members holding shares in Demat Form and Physical Form |
|------------------------------|---------------------------------------------------------------------------------------------------------------------------------------------------------------------------------------------------------------------------------------------------------------------|
| PAN* | Enter your 10 digit alpha-numeric *PAN issued by Income Tax Department (Applicable for both demat shareholders as well as physical shareholders). |
| | * Members who have not updated their PAN with the Company/ Depository Participant are requested to use the first two letters of their name and the last 8 digits of the demat account/ folio number in the PAN field. |
| | * In case the folio number is less than 8 digits enter the applicable number of 0's before the number after the first two characters of the name in CAPITAL letters. Eg. If your name is Ramesh Kumar with folio number 100 then enter RA00000100 in the PAN field. |
| DOB# | Enter the Date of Birth as recorded in your demat account or in the Company records for the said demat account or folio in dd/mm/yyyy format. |
| Dividend Bank Details# | Enter the Dividend Bank Details as recorded in your demat account or in the Company records for the said demat account or folio. |
| | * Please enter the DOB or Dividend Bank Details in order to login. If the details are not recorded with the depository or Company, please enter the number of shares held by you as on the cut off date in the Dividend Bank details field. |
| | |

- viii. After entering these details appropriately, click on "SUBMIT" tab.
- ix. Members holding shares in physical form will then reach directly the Company selection screen. However, members holding shares in demat form will now reach 'Password Creation' menu wherein they are required to mandatorily enter their login password in the new password field. Kindly note that this password is to be also used by the demat holders for voting on the resolutions of any other Company on which they are eligible to vote, provided that Company opts for e-voting through CDSL platform. It is strongly recommended not to share your password with any other person and take utmost care to keep your password is confidential.
- x. For Members holding shares in physical form, the details can be used only for e-voting on the resolutions contained in this Notice.
- xi. Click on the relevant **EVSN** on which you choose to vote.
- xii. On the voting page, you will see "RESOLUTION DESCRIPTION" and against the same the option "YES/NO" for voting. Select the option YES or NO as desired. The option YES implies that you assent to the Resolution and option NO implies that you dissent to the Resolution.
- xiii. Click on the "**RESOLUTIONS FILE LINK**" if you wish to view the entire Resolution details.
- xiv. After selecting the resolution if you have decided to vote on, click on "SUBMIT". A confirmation box will be displayed. If you wish to confirm your vote, click on "OK", else to change your vote, click on "CANCEL" and accordingly modify your vote.
- xv. Once you "CONFIRM" your vote on the resolution, you will not be allowed to modify your vote.
- xvi. You can also take out print of the voting done by you by clicking on "Click here to print" option on the Voting page.
- xvii. If Demat account holder has forgotten the changed password then enter the User ID and the image verification code and click on Forgot Password & enter the details as prompted by the system.



- Institutional shareholders (i.e. otherthan Individuals, HUF, NRI etc.) are required to log on to <u>https://</u><u>www.evotingindia.co.in</u> and register themselves as Corporates.
- * They should e-mail a scanned copy of the Registration Form bearing the stamp and sign of the entity <u>helpdesk.evoting@cdslindia.com</u>.
- * After receiving the login details, they have to create a compliance user using the admin login and password. The compliance user would be able to link the account(s) which they wish to vote.
- * The list of accounts should be mailed to helpdesk.evoting@cdslindia.com and on approval of the accounts they would be able to cast their vote.
- * They should upload a scanned copy of the Board Resolution and Power of Attorney (POA) which they have issued in favour of the Custodian, if any, in PDF format in the system for the scrutinizer to verify the same.

In case of members receiving the physical copy:

- A. Please follow all steps from S.No. i to xvii of notes 7.e. above to cast vote.
- B. The e-voting period begins from 9:00 am on Tuesday, the 24th September 2024 and will end by 5:00 pm on Thursday, the 26th September 2024. During this period, shareholders' of the Company, holding shares either in physical form or in dematerialised form, as on the cut-off date (holding date) i.e Friday, 20th September 2024, may cast their vote electronically. The e-voting module shall be disabled by CDSL for voting thereafter.
- C. In case you have any queries or issues regarding e-voting, you may refer the Frequently Asked Questions ("FAQs") and e-voting manual available at <u>www.evotingindia.co.in</u> under help section or write an e-mail to <u>helpdesk.evoting@cdsl</u> <u>india.com</u>.
- D. The Scrutinizer shall within a period not exceeding two working days from the conclusion of the evoting period unblock the votes in the presence of at least two witnesses not in the employment of the Company and make a Scrutinizer's Report of the votes cast "in favour" or "against", if any, forthwith to the Chairman of the Company.

- E. The results declared along with the Scrutinizer's Report will be placed on the Company's website <u>www.phytochemindia.com</u> and on the website of CDSL within two days of passing of the resolutions at the AGM and communicated to the Stock Exchange.
- F. All documents referred to in the accompanying Notice and the Explanatory Statement will be open for inspection at the Registered Office of the Company during normal business hours on all working days upto and including the date of the AGM.

Additional information about the Directors/ being appointed/ reappointed as required under SEBI (Listing Obligations and Disclosure Requirements) Regulations, 2015.

Item No. 2. Re-appointment of Dr. Sreemannarayana Prathipati (DIN: 00377472) as Director of the Company.

Dr. Sreemannarayana Prathipati (DIN: 00377472) aged about 77 years, is a Post Graduate in Medicine, Non-Resident Indian and he had worked for more than 30 years in U.S.A. He has been the Chairman of the Company since 1995. He is presently residing in India.

Explanatory Statement:

This explanatory statement is provided as per Section 102 of the Act read with Secretarial Standard-2 on General Meetings issued by the Institute of Company Secretaries of India.

Special Business:

Item No. 3:

At the Annual General Meeting of the Company held on 25th September, 2019, the Members had approved for appointment of Mr. Y. Janaki Ramaiah (DIN: 06949910) as Executive Director of the Company for a period of 5 years upto 28-07-2024. The Board had considered for reappointment of Mr. Y. Janaki Ramaiah (DIN:06949910) as Executive Director of the Company in its Meeting held on 12th August, 2024 for a period of 5 years from 29-07-2024 to 28-07-2029 as recommended by the Nomination and Remuneration Committee on the revised terms and conditions detailed in the resolution. It is proposed to seek the members' approval for the reappointment of and remuneration payable to Mr. Y. Janaki Ramaiah (DIN: 06949910) as Executive Director of the Company in terms of Sections

196 and 197 read with Schedule V and other applicable provisions of the Companies Act, 2013 and rules made thereunder.

I. General Information:

- a. Nature of Industry: Manufacturing and Marketing of Pesticides.
- b. Date of commencement of commercial production: 30th October 1993.
- c. Financial Performance.

| (Rs. in Lakh | | | |
|-------------------------|---------|---------|----------|
| Particulars | 2021-22 | 2022-23 | 2023-24 |
| Gross Revenue | 2441.24 | | |
| Total Expenditure | 2211.98 | 2455.31 | 1841.92 |
| Financial Expenses | 209.53 | 210.11 | 204.97 |
| Operating Profit/(Loss) | 19.73 | 26.43 | (333.93) |

II. Information about the Appointee: Enclosed Annexure.

III. Other Information:

a. Reasons for inadequacy of profits:

The Company has achieved a turnover of Rs.1,712.96 lakhs against Rs.2,691.85 lakhs of the corresponding period of previous year and could register relatively less turnovers. The factors which influenced the turnovers mainly are the following:

- 1. Insufficient/ lack of rainfall during most period of the season and non availability of sufficient water in reservoirs.
- 2. Severe drought conditions in the Agri States othe Country.
- 3. Less crop acreage lead to decrease in pesticides consumption.
- b. Steps taken or proposed to be taken for improvement: Restructuring of operations to optimize cost, expenses and improving revenues was undertaken during current financial year.
- c. Expected increase in productivity and profits in measurable terms.

IV. Disclosures:

The remuneration package payable to the Managerial Personnel is provided in the Annual Report of the Company.

None of the Directors other than Mr. Y. Janaki Ramaiah (DIN: 06949910) is in any way

concerned or interested in the resolutions. This Explanatory Statement may also be regarded as a disclosure under SEBI (Listing Obligation and Disclosure Requirements) Regulations, 2015.

The Board recommends the Ordinary Resolution set forth in Item No. 3 for approval of the shareholders.

For and on behalf of the Board

Y. Nayudamma Managing Director DIN: 00377721

Place : Hyderabad Date : 12th August 2024



Annexure

Details Of Director Seeking Appointment/ Re-Appointment

(Pursuant to Regulation 36 of the SEBI (Listing Obligation and Disclosure Requirement) Regulations, 2015 and Secretarial Standard on General Meeting (SS-2) issued by the Institute of Company Secretaries of India and approved by the Central Government under Section 118(10) of the Companies Act, 2013, as applicable, the brief profile of Director eligible for appointment vide item no. 3 is as follows:)

| Name of the Director | Mr. Y. Janaki Ramaiah |
|--------------------------------------------------------------------------------------------------------------------------------------------------------------------------------------------------------------------------------------------------------|-----------------------------------------------------------------------------------------------------------------------------------------------------------------------------------------------------------------------------------------------------------------------------------------------------------------------------------------------------------------------------------------------------------------------------------------------------------------------------------------------------------------------------------|
| Date of Birth | 09-08-1977 |
| Nationality | Indian |
| Date of Appointment on the Board | 29-07-2014 |
| Qualification | Bachelor of Engineering in Chemical. |
| DIN No. | 06949910 |
| Expertise in specific functional area | Total experience of 22 Years in Process Development, Procurement, Production, Marketing & Administration. |
| | IICT (Indian Institute of Chemical Technology) Worked as Project Assistant for Process Development in Chemical Engineering Division for 3 Years i.e. from January 2002 to March 2005. M/s. Phyto Chem (India) Limited: As a General Manager from 19-10-2005 Procurement, Production and Administration til 28-07-2014. As Executive Director from 29-07-2014 to till date - Procurement, Production, Marketing and Administration. |
| Number of shares held in the Company | 97372 |
| Names of the other listed entities in which the person holds the directorship and the membership of Committees of the Board along with listed entities from which the person has resigned in the past three years | Nil |
| Directorship in all other public companies except foreign companies and companies under Section 8 of the Companies Act, 2013 | Nil |
| Membership/ Chairman of the Committees of the Board of other public limited companies (Membership/ Chairmanships of only Audit Committees and Stakeholders Relationship Committees in other public limited companies have been considered) | Nil |
| Relationship with other directors Interest | Nil |
| Terms and Conditions of appointment | As per the Board Resolution read with letter of appointment. |
| Remuneration last drawn | Rs.1,55,000.00 per month |
| Remuneration proposed to be paid | Rs.1,55,000.00 per month subject to the approval of the Share holders in the ensuing AGM |

Directors' Report

Dear Shareholders,

Your Directors have the pleasure to present the 35th Annual Report of the Company together with the Audited financial statements for the financial year ended 31st March 2024 along with Auditors' Report thereon.

1. Financial Results :

The Financial Results for the year ended 31st March 2024 are summarised as under:

| | | (Rs. in lakhs) |
|---------------------------------------------------------|-------------------------|--------------------------|
| Particulars | Current Year 2023-24 | Previous Year 2022-23 |
| Sales | 1744.66 | 3130.96 |
| Less: GST | 263.59 | 454.93 |
| Net Sales | 1481.07 | 2676.03 |
| Other operating Income | 231.89 | 15.82 |
| Total Income from operations (Net) | 1712.96 | 2691.85 |
| Profit before finance cost, depreciation & amortisation | (94.72) | 276.05 |
| Finance Cost | 204.97 | 210.11 |
| Profit Before Depreciation & Amortisation | (299.69) | 65.94 |
| Depreciation & Amortisation | 34.24 | 39.51 |
| Profit/(Loss) Before Tax | (333.93) | 26.43 |
| Provision for Taxation | | |
| Current Tax | | 11.08 |
| Deferred Tax | (0.87) | (6.89) |
| Net Profit/(Loss) for the Period | (333.06) | 22.24 |
| EPS (Basic) Rs. | (7.75) | 0.52 |

2. Indian Accounting Standards:

The Company has followed Indian Accounting Standards and accounting principles generally accepted in India in preparation of financial statements for the financial year 2023-24.

3. Performance:

Your Company has registered a turnover of Rs.1,712.96 lakhs during the year 2023-24 as against the turnover of Rs.2,691.85 lakhs during the previous year. The Company has incurred a loss of Rs.333.93 lakhs during the financial year 2023-24 before taxes as against a profit of Rs.26.43 lakhs during the previous year. After providing for taxes, the Company incurred loss of Rs.333.06 lakhs during the financial year 2023-24 as against earned net profit of Rs.22.24 lakhs during the financial year 2023-24 as compared to previous year in which the Company could make nominal profit and also could not make estimated turnovers due to heavy competition and shortfall of rains in many places across the country.

During the year 2023-24, the turnover decreased by 36.36% as compared to the turnover of 2022-23. The ratio of manufacturing expenses to the Sales during the year 2023-24 is 79.55% as against 69.15% during 2022-23. The ratio of Administrative, Selling and other expenses to the total expenditure is 17.69% during the year 2023-24 as against 16.65% during 2022-23.



4. Review of Operations:

a. Brief about Activities and Operations of the Company:

Your Company is mainly into the business of manufacturing & marketing of Pesticides for agriculture sector and presently carrying on the business in two segments i.e. Pesticides Formulations and Real Estate Activities.

The main focus is on the Pesticides Business and the following manufacturing facilities for various pesticides formulations are available at the Factory:

- i. Liquid and SC Formulations
- ii. Weedcide Formulations
- iii. Wettable and Powder Formulations
- iv. Granule Formulations

Presently, the Company has Production Capacity of 90,00,000 Ltr's/ Kg's per annum to manufacture various pesticide formulations and has established its marketing network in the states of Telangana, Andhra Pradesh, Maharashtra and Karnataka. The products are marketed with its own brands through dealers and distributors network. The Company has disposed its house plots at Bangalore during financial year 2022-23 itself and received an amount of Rs. 200.00 lakhs compensation/ profit through price escalation during the current financial year 2023-24.

b. Performance of the Company:

The Company has achieved a turnover of Rs.1,712.96 lakhs during the year 2023-24 as against turnover of Rs.2,691.85 lakhs during the previous year. Though Company has taken steps such as establishing new sales divisions and continuous introduction of new products to match with current needs of the market, the Company could not achieve the projected sales due to heavy competition and less consumption of Pesticides prevailing in the Country.

c. Prospects for the Financial Year 2024-25:

The Company estimates a turnover of Rs.2,000.40 lakhs from pesticide formulations and Rs.3,515.42 lakhs from the proposed Ferro alloy manufacturing activities during the financial year 2024-25. Since the Primary business of the Company is Agri related, monsoon conditions, unlimited credit period, price war etc., play major role in achieving the turnovers. The Company is hopeful of achieving the estimated turnovers with the existed marketing network.

5. Dividend:

In the light of the financials, your Board could not recommend any dividend for the year under review.

6. Change in the nature of Business:

During the year under review, there has been no change in the nature of business of the Company.

7. Details of Subsidiary / Joint Ventures / Associate Companies:

The Company does not have any Subsidiaries or Joint Ventures or Associate Companies.

8. Finance:

The cash and cash equivalents as at 31st March 2024 was Rs.16.33 lakhs. The Company continues to focus on judicious management of its working capital, receivables, inventories and other working capital parameters and they were kept under strict check through continuous monitoring at all levels.

9. Material changes and Commitments, affecting the Financial Position of the Company: There were no material changes and commitments affecting the financial position of the Company from the year ended 31st March 2024 to till the date of this report.

10. Details of Significant and Material Orders passed by the Regulators/ Courts/ Tribunals impacting the going concern status and the Company's operations in future:

There are no significant and material orders passed by the Regulators or Courts or Tribunals which would impact the going concern status, growth and operations of the Company in future.

11. Share Capital:

The Company in its Extra Ordinary General Meeting held on 12th May 2024 increased its Authorised Share Capital of the Company from Rs.1,350.00 Lakhs divided into 1,35,00,000 Equity Shares of Rs.10/- each to Rs.2,450.00 divided into 2,45,00,000 Equity Shares of Rs.10/- each ranking pari-passu in all respects with the existing equity shares of the Company. As on 31st March 2024, the Authorised Share Capital of the Company is Rs.2,450.00 lakhs divided into 2,45,00,000 equity shares of Rs.10/- each and the Paid up Share Capital is Rs.430.02 lakhs divided into 43,00,200 equity shares of Rs.10/- each. There were no other changes that have been made in the share capital of the Company during the year under review. The Details of Share Capital are mentioned at Note No. 12 of the Financial Statements.

12. Reserves:

The Reserves in Profit and Loss account as per last Balance Sheet is Rs.631.21 lakhs and the Company transferred the loss of Rs.325.26 lakhs for the financial year 2023-24 to Reserves and Surplus account. The balance in Reserves and Surplus available at the end of the year 2023-24 is Rs.305.95 lakhs. Further details of Reserves and Surplus are mentioned at Note No. 13 of the Financial Statements.

13. Details in respect of adequacy of internal financial controls with reference to the financial statements:

Based on the framework of internal financial controls and compliance systems established and maintained by the Company, work performed by the Internal, Statutory and Secretarial Auditors including audit of internal financial controls over financial reporting by the Statutory Auditors and the reviews performed by Management and the relevant Board Committees, including the Audit Committee, the Board is of the opinion that the Company's internal financial controls are adequate and effective during the period ended on 31st March 2024.

14. Corporate Social Responsibility (CSR):

The compliance of the Provisions of CSR criteria mentioned in the provisions of Companies Act, 2013 are not applicable to the Company as on date.

15. Deposits:

The Company has not accepted any fixed deposits from the public during the year.

16. Particulars of Loans, Guarantees or Investments under Section 186 of the Companies Act, 2013:

The Company has not granted any Loans, given Guarantees or made any Investments in any other Companies during the year under Section 186 of the Companies Act, 2013.

17. Extract of Annual Return:

The extract of Annual Return of the Company is given in Annexure - I in the prescribed Form MGT-9, which forms part of this Report as required under Section 92(3) of the Companies Act, 2013. The extract of the Annual Return is also placed on Company's website <u>www.phytochemindia.com</u>.

18. Secretarial Auditors and Secretarial Audit Report:

Pursuant to provisions of Section 204 of the Companies Act, 2013, the Company has appointed M/s. Vijendra & Co., Company Secretaries for the financial year 2023-24 to undertake the Secretarial Audit of the Company. The Secretarial Audit Report is annexed as Annexure-II.

The below are the observations along with the management reply:



- Delay in filing of Compliance certificate under Regulation 74(5) of SEBI (Depositories Participants) Regulations, 2018 for the quarter ended 30th June 2023:
 - There was an inadvertent delay of 6 days in filing the same for the said quarter.
- 2. Company is yet to file form SH-7 for increase in authorised capital of the Company:
 - The Company shall file the same at the earliest.

19. Particulars of Contracts or Arrangements with Related Parities under Section 188 of the Companies Act, 2013 :

All contracts/ arrangements/ transactions entered by the Company during the financial year with related parties were in the ordinary course of business and on an arm's length basis. During the year, the Company has taken an Unsecured Loan(s) from Mr. Y. Nayudamma (DIN: 00377721), Managing Director & Mr. Y. Janaki Ramaiah (DIN: 06949910), Executive Director and also the Company has paid rent for Office premises to Mr. Y. Sreemannarayana (Son of Managing Director). During the year under review, the Company has received Rs.200.00 lakhs as compensation or profit due to price escalation against the sale of house plots in the inventory during the financial year 2022-23 to M/s. Rasasri Developers Private Limited, which is the Company where significant influence of key managerial personnel of our Company exists. The house plots sold were originally bought from M/s. Rasasri Developers Private Limited and the same were sold to them only. Disclosures as required under form AOC-2 are annexed as Annexure- III and also contained in Note No. 9, Note No. 16 & Note No. 30 of Financial Statements and the Company has not entered into any other related party transactions. The Loans provided by the Directors were not from borrowed funds.

20. Disclosures under Sexual Harassment of Women at workplace (Prevention, Prohibition and Redressal) Act, 2013:

Your Company has complied with provisions relating to the constitution of Internal Complaints Committee under the Sexual Harassment of women at workplace (Prevention, Prohibition and Redressal) Act, 2013. There are no cases filed/ complaints lodged in the Company during the year under review in respect of the Sexual Harassment of Women at workplace.

21. Directors and Key Managerial Personnel:

Pursuant to provisions of Section 149 and other applicable provisions of the Companies Act, 2013 read with Rules thereon, the following Directors were appointed as Independent Directors of the Company at the 31st Annual General Meeting held on 28-12-2020 for a period of five years effective from the meeting date:

| i. | Dr. G. S. R. Anjaneyulu | - | DIN: 01874325 |
|------|-------------------------|---|---------------|
| ii. | Mr. S. Y. Sampath Kumar | - | DIN: 02389255 |
| iii. | Mrs. G. Vijitha | - | DIN: 03492979 |

and Mr. M. Sree Ram Murthy (DIN: 01932910) was appointed as Independent Director of the Company at the Extra Ordinary General Meeting held on 12-05-2023 for a period of five years with effect from 14th February 2023 and Mr. N. Nagendra Naidu (DIN: 10180163) was appointed as Independent Director of the Company at the 34th Annual General Meeting held on 07-08-2023 for a period of five years with effect from 07-08-2023. In accordance with the provisions of Section 152 of the Companies Act, 2013, Dr. Sreemannarayana Prathipati (DIN: 00377472), Director of the Company will retire by rotation at this Annual General Meeting and being eligible, has offered himself for re-appointment. During the year, the Non- Executive and Independent Directors of the Company had no pecuniary relationship or transactions with the Company.

22. Declaration by the Independent Directors of the Company that they meet the criteria of independence as provided in Sec 149(6) of the Companies Act, 2013:

All the independent Directors have given declarations that they meet the requisite criteria of independence as provided in sub-section (6) of Section 149 of the Companies Act, 2013 and SEBI (Listing Obligations and Disclosure Requirements) Regulations, 2015.

23. Formal evaluation statement by the Board of its own performance, it's committees and individual Directors:

Pursuant to the provisions of the Companies Act, 2013 and SEBI (Listing Obligations and Disclosure Requirements) Regulations, 2015, the Board has formulated a policy for evaluation of its Board, Board Committees, Directors and their performances and carried out evaluation of them. The manner in which the evaluation was carried out has been explained in the Corporate Governance Report.

24. Number of Meetings of the Board:

Six meetings of the Board were held during the year. The details of the meetings of the Board are given in the Corporate Governance Report.

25. Audit Committee:

Five meetings of the Audit Committee were held during the year. The details pertaining to composition of Audit Committee are included in the Corporate Governance Report.

26. Risk Management Policy:

The Company has formulated effective risk management policy and through a Steering Committee oversees the Risk Management process including risk identification, impact assessment, effective implementation of the mitigation plans and risk reporting. The major risks identified in the Company are systematically addressed through justifying actions on a continuous basis. In addition to this, the audit committee has additional oversight in the area of financial risks and controls. The details of Risk Management as practiced by the Company is provided as part of Management Discussion and Analysis Report attached to this report.

27. Stakeholders Relationship Committee:

The Committee focuses on shareholders' grievances and strengthening of investor relations. The Committee coordinates the services of the Registrars and Share Transfer Agent and recommends measures for providing efficient services to investors. The Committee specifically looks into investor complaints like transfer/ transmission/ transposition of shares and other related issues. There were no complaints pending for redressal as at 31st March 2024. The details pertaining to composition of Stakeholders Relationship Committee are given in the Corporate Governance Report.

28. Directors' Responsibility Statement:

As required under Section 134(5) of the Companies Act, 2013, with respect to Directors' Responsibility Statement, it is hereby confirmed that:

- a. In the preparation of the annual accounts for the year ended 31st March 2024, the applicable accounting standards have been followed including Ind AS Accounting Standards as notified by the Ministry of Corporate Affairs (MCA) on 16th February, 2015.
- b. The Directors have selected such accounting policies and applied them consistently and made judgements and estimates that are reasonable and prudent so as to give a true and fair view of the state of affairs of the Company as at 31st March 2024 and of the profit of the Company for the year ended on that date.
- c. The Directors have taken proper and sufficient care for the maintenance of adequate accounting records in accordance with the provisions of Companies Act, 2013 for safeguarding the assets of the Company and for preventing and detecting fraud and other irregularities.
- d. The Directors have prepared the annual accounts of the Company for the Financial Year ended 31st March 2024 on a going concern basis.
- e. The Directors had laid down internal financial controls to be followed by the Company and that such internal financial controls are adequate and were operating effectively, and
- f. The Directors had devised proper systems to ensure compliance with the provisions of all applicable laws and that such systems were adequate and operating effectively.



29. CEO and CFO Certification:

In accordance with the Regulation 17(8) of the SEBI (Listing Obligations and Disclosure Requirements) Regulations, 2015, the Managing Director (C.E.O.) and Chief Financial Officer of the Company have submitted a certificate for the year ended 31st March 2024 to the Board of Directors which forms part of the Annual Report.

30. Auditors & Observations:

M/s. T. Adinarayana & Co., Chartered Accountants (FRN: 000041S), Hyderabad were appointed as Statutory Auditors of the Company for a period of five years at the 34th Annual General Meeting till the Conclusion of 39th Annual General Meeting of the Company. The name of Statutory Auditors of our Company is changed from M/s. T. Adinarayana & Co., Chartered Accountants (FRN: 000041S), Hyderabad to M/s. Yelamanchi & Associates, Chartered Accountants (FRN: 000041S), Hyderabad with effect from 15th April 2024. The Board of directors in its meeting held on 29th May 2024 was considered, took note of the same and informed to the BSE Limited and Registrar of Companies (ROC) through necessary filings.

The Auditors' Report for the year ended 31st March 2024 does not contain any qualification, reservation or adverse remarks on the accounts and related matters of the Company.

31. Internal Auditor:

M/s. R. B. Associates, Chartered Accountants (FRN: 009112S), Hyderabad are the Internal Auditors for the financial year 2023-24. They have submitted quarterly reports for the financial year 2023-24 to the Board and there are no material adverse comments.

32. Cost Accountant for Cost Accounting Records:

Pursuant to the provisions of Section 148 of the Companies Act, 2013, as amended by the Companies Amendment Act, 2017 read with Rule 6 of Companies (Cost Records and Audit) Rules, 2014, the Company has maintained Cost Accounting Records for the financial year 2023-24.

33. Policy on Directors' Appointment and Remuneration and other details:

The Nomination and Remuneration Committee has laid down the policy for Remuneration of Directors, KMP & other Employees and the criteria has been formulated by the Committee for determining qualifications, positive attributes and independence of a Director. The Company's policy on Directors' appointment and remuneration and other matters provided in Section 178(3) of the Act has been disclosed in the Corporate Governance Report.

34. Depository System:

As the Members are aware, your Company's shares are tradable compulsorily in electronic form and your Company has established connectivity with Central Depository Services (India) Limited (CDSL) and National Securities Depository Limited (NSDL). In view of the numerous advantages offered by the depository system, the members are requested to avail the facility of Dematerialisation of the Company's shares on CDSL or NSDL. The ISIN allotted to the Company's Equity shares is INE 037C01010.

35. Vigil Mechanism / Whistle Blower Policy:

Pursuant to Section 177(9) of the Companies Act, 2013 read with Rule 7 of the Companies (Meetings of Board and its Powers) Rules, 2014, the Board of Directors had approved the Policy on Vigil Mechanism/ Whistle Blower and the same is posted on the official website of the Company. This Policy inter-alia provides a direct access to the Chairman of the Audit Committee.

Your Company hereby affirms that no Director/ Employee has been denied access to the Chairman of the Audit Committee and that no complaints were received during the year.

36. Particulars of Employees:

The Company has no employee whose remuneration falls within the purview of the limits prescribed under the provisions of Section 197 of the Companies Act, 2013, read with Rule 5(2) of the Companies (Appointment and Remuneration of Managerial Personnel) Rules, 2014.

Particulars of Remuneration:

Disclosures with respect to the remuneration of Directors and Employees as required under Section 197(12) of Companies Act, 2013 and Rule 5 (1) Companies (Appointment and Remuneration of Managerial Personnel) Rules, 2014 are given below:

a. The ratio of the remuneration of each Director to the median remuneration of the employees of the Company for the financial year 2023-24:

i. Executive Directors:

| S.No. | Executive Directors | Ratio |
|-------|----------------------------|-------|
| 1. | Mr. Y. Nayudamma | 8.39 |
| 2. | Mr. Y. Janaki Ramaiah | 6.87 |

ii. Non-Executive Directors:

| S.No. | Name of the Director | Ratio |
|-------|-------------------------------------------|-------|
| 1. | Dr. P. Sreemannarayana | 0.10 |
| 2. | Dr. Y. Venkateswarlu | 0.02 |
| | Mr. K. Srinivasa Rao - Alternate Director | 0.02 |
| 3. | Mr. P. Anjaneyulu | 0.09 |
| 4. | Dr. G. S. R. Anjaneyulu | 0.16 |
| 5. | Mr. M. Sree Ram Murthy | 0.14 |
| 6. | Mr.K.Ravindra Babu (upto 12-05-2023) | |
| 7. | Mr. S. Y. Sampath Kumar | 0.16 |
| 8. | Mrs. G. Vijitha | 0.14 |
| 9. | Mr. N.Nagendra Naidu (w.e.f. 27-05-2023) | 0.10 |

The Company has not paid any remuneration to the Non-Executive Directors except sitting fee.

b. The percentage increase or decrese in remuneration of each Director, Chief Executive Officer, Chief Financial Officer, Company Secretary in the financial year:

There is decrease in remuneration of Managing Director is 24.23% and decrease in remuneration of Executive Director is 0.87% which is in comparison to previous financial year.

- c. Percentage increase/ (decrease) in the median remuneration of employees in the financial year: (10.98%).
- d. The number of permanent employees on the rolls of Company: 55.
- e. The explanation on the relationship between average increase or decrease in remuneration and Company performance:

The changes in average decrease of remuneration was registered on account of overall decrease of employees on the rolls of the Company when compared with the last year.

f. Variations in the market capitalisation of the Company as at the closing date of the current financial year and previous financial year:



| Particulars | As at 31-03-2024 | As at 31-03-2023 |
|--------------------------------------|------------------|------------------|
| Closing rate of share at BSE (Rs.) | 31.97 | 32.82 |
| EPS (Rs.) | (7.75) | 0.52 |
| Market Capitalization (Rs. in Lakhs) | 1,374.77 | 1411.33 |

g. Percentage increase or decrease in the market quotations of the shares of the Company in comparison to the rate at which the Company came out with the last public offer:

The Company made an Initial Public Offer in the year 1995 at par price of Rs.10/- per each equity share. As on 31st March 2024, the Market quotation for the Company's Equity shares at BSE Limited is Rs.31.97.

h. Average percentile increase already made in the salaries of employees other than the managerial personnel in the last financial year and its comparison with the percentile increase or decrease in the managerial remuneration:

There has been decrease of 24.23% (Rs.24.34 lakhs) of Managing Director and decrease of 0.87% (Rs.19.92 lakhs) of Executive Director in the managerial remuneration and 10.98% of decrease in the salaries to employees of the Company.

i. Comparison of each remuneration of the Key Managerial Personnel against the performance of the Company:

| Name of the Person | Remuneration (Rs. in Lakhs) | Total Revenue (Rs. in Lakhs) | Remuneration as a % of Revenue |
|---------------------------------------------------|--------------------------------|---------------------------------|--------------------------------------|
| Mr. Y. Nayudamma - Managing Director | 24.34 | 1712.96 | 1.42% |
| Mr. Y. Janaki Ramaiah - Executive Director | 19.92 | 1712.96 | 1.16% |
| Mr. Pavansingh Thakur - Company Secretary | 9.38 | 1712.96 | 0.55% |
| Mr. B. Sambasiva Rao - Chief Financial Officer | 4.64 | 1712.96 | 0.27% |

j. The key parameters for any variable component of remuneration availed by the Directors: Nil.

k. The ratio of the remuneration of the highest paid Director to that of the employees who are not Directors but receive remuneration in excess of the highest paid Director during the year: None.

 Affirmation that the remuneration is as per the remuneration policy of the Company: The Company affirms remuneration paid to Key Managerial Personnel is as per the remuneration policy of the Company.

37. Corporate Governance:

The Company is committed to maintain and adhere to the good standards of Corporate Governance. As per SEBI (Listing Obligations and Disclosure Requirements) Regulations, 2015, a Report on Corporate Governance forming part of this Report, together with the Secretarial Auditors' Certificate regarding the compliance of the conditions of Corporate Governance is given in a separate section in the Annual Report.

38. Management Discussion and Analysis Report:

The Management Discussion and Analysis Report, pursuant to Regulation 34 (2) of SEBI (LODR) Regulations, 2015 a Report on Management Discussion and Analysis is annexed hereto as Annexure - IV.

39. Particulars regarding Energy Consumption, Technology Absorption and Foreign Exchange Earning and Outgo:

The particulars prescribed under Section 134 of the Companies Act, 2013 read with Rule 8 (3) of the Companies (Accounts) Rules, 2014, relating to Conservation of Energy, Technology Absorption, Foreign Exchange Earnings and Outgo are furnished in Annexure-V to this Report.

40. Prevention of Insider Trading:

Your Company has in place code of conduct to regulate, monitor and report trading by designated persons and code of practices and procedures for fair disclosure of unpublished price sensitive information which is in adherence to the SEBI (Prohibition of insider trading) Amendment Regulations, 2018. The disclosures received pursuant to this code and the Regulations are disseminated to the Stock Exchanges within prescribed time limit. The Report of compliance officer was placed before the Board. The code is available at the Company's website at the following link <u>www.phytochemindia.com</u>.

All the Board Members and the designated employees have confirmed the compliance with the Code.

41. Payment of Listing fee:

The shares of the Company are listed at BSE Limited, which has nation wide trading terminals and the listing fee has been paid by the Company for the F.Y. 2023-24.

42. The details of application made or any proceeding pending under the Insolvency and Bankruptcy Code, 2016 (31 of 2016) during the year along with their status as at the end of the financial year:

During the year under review, there were no applications made or proceedings pending in the name of Company under the insolvency and Bankruptcy Code, 2016.

43. The details of difference between amount of the valuation done at the time of one time settlement and the valuation done while taking loan from the Banks or Financial Institutions along with the reasons thereof:

During the year under review, there has been no one time settlement of loans from Banks/ Financial Institutions.

44. Acknowledgements:

The Directors wish to express their appreciation for the assistance and continued co-operation received from the Central and State Governments, Banks, Financial Institutions, Customers, Dealers and Suppliers and also the Directors wish to thank all the employees for their dedicated contribution, support and continued co-operation throughout the year at all levels.

For and on behalf of the Board

Place : Hyderabad Date : 12th August 2024 Y. Nayudamma Managing Director DIN: 00377721



| (Pur | Form MGT as on the financial year end suant to Section 92(3) of the Companies A (Management and Adminis | ed on ct, 20 ⁴ | 13 and rule 12(1) | of the Companies |
|--------|-------------------------------------------------------------------------------------------------------------------|-------------------------------------------------------------------------------------------------------------------------------------------------------------------------------------|---------------------------------------------------------------------------------------|---------------------------------------|
| REGI | STRATION AND OTHER DETAILS | | | |
| i. C | ompany Identification Number(CIN) | L241 | 10TG1989PLC009 | 500 |
| ii. R | egistration Date | 11-01 | 1-1989 | |
| iii. N | ame of the Company | M/s F | Phyto Chem (India) | Limited |
| iv. C | ategory / Sub-Category of the Company | Com | pany Limited by sh | ares / |
| | | India | n Non-Governmen | t Company |
| | ddress of the Registered office and ontact details | Survey No. 628, Temple Street, Bonthapally - 502313, Gummadidala Mandal, Sangareddy District, Telangana State. Tel : +91 9393913357 E-Mail ID : info@phytochemindia.com | | |
| vi. W | hether Listed Company | Yes | | |
| PRIN | nd Transfer Agent, if any CIPAL BUSINESS ACTIVITIES OF THE COMPA ne business activities contributing 10% or | Opp Soma Phon E-Ma | : Yashoda Hospital ajiguda, Hyderabad le No.: 040-233749 ill ID : bsshyd1@bi | 967. gshareonline.com |
| | be stated) | more | | |
| S.No. | Name and Description of main products/ services | ; | NIC Code of the Product / Service | % to total turnover of the Company |
| 1 | Pesticides Formulations | | 20211 | 88.10% |
| 2 | Real Estate- Price enhancement of House Plot | ts sold | 70105 | 11.90% |
| | | | | 100.00% |
| PART | ICULARS OF HOLDING, SUBSIDIARY AND AS | SOCIA | TE COMPANIES: I | NotApplicable |

| Category of | No.of Shares held at the end of the Year (As on 31st March 2023) | | | No.of Shares held at the end of the Year (As on 31 st March 2024) | | | | % Change | |
|------------------------------------------------------------------------------------------------------------|------------------------------------------------------------------|-------------|------------------|---------------------------------------------------------------------------------|------------------|-------------|-------------------|-------------------------|--------------------|
| Shareholders | Demat | Physical | Total | % of Total Shares | Demat | Physical | Total | % of Total Shares | during the year |
| A. Promoters | | | | | | | | | |
| 1. Indian | • | | • | • | - | - | | - | |
| a. Individual / HUF | 1,728,527 | 8,782 | 1,737,309 | 40.401 | 1,728,547 | 8,782 | 1,737,329 | 40.401 | 0.00 |
| b. Central Govt. | - | - | • | • | - | - | - | • | |
| c. State Govt. | - | - | - | • | - | - | • | - | |
| d. Bodies Corp. | - | - | • | • | - | - | - | - | |
| e. Banks / Fl.s | • | • | - | - | - | - | • | - | |
| f. Any other | - | - | - | - | - | - | - | - | |
| Sub Total = A - 1 | 1,728,527 | 8,782 | 1,737,309 | 40.401 | 1,728,547 | 8,782 | 1,737,329 | 40.401 | 0.00 |
| 2. Foreign a. Individuals (Non-Resident Individuals / Foreign Individuals) | | | | | | | | | |
| b. Bodies Corporate | | | | | | | | | |
| c. Institutions | | | | | | | | | |
| d. any other | | | | | | | | | |
| Sub Total = A - 2 | | | • | - | - | | | - | |
| Total Shareholding of Promoter = A - 1+2 | 1,728,527 | 8,782 | 1,737,309 | 40.401 | 1,728,547 | 8,782 | 1,737,329 | 40.40 | 0.00 |
| B. Public Shareholding | ,,. | | , | | , ,,,,,,, | ·,· · · | | <i>"</i> | |
| 1. Institutions | - | - | - | - | - | - | | - | |
| a. Mutual Funds | - | 8,000 | 8,000 | 0.19 | - | 8,000 | 8,000 | 0.19 | |
| b. Banks / Fl.s | - | | • | - | - | - | • | - | |
| c. Central Govt. | | | | - | - | - | | • | |
| d. State Govt(s). | - | - | - | - | - | - | - | - | |
| e. Venture Capital Fund | - | • | • | - | - | - | | - | |
| f. Insurance Companies | • | - | - | - | | - | • | - | |
| g. FII's. | - | - | - | | | • | • | - | |
| h. Foreign Venture Capital Funds | • | • | • | - | - | - | | • | |
| i. Others Sub Total = B - 1 | - | - 8,000 | 8,000 | 0.19 | | 8,000 | 8,000 | 0.19 | |
| 2. Non-Institutions | | 0,000 | 0,000 | 0.19 | | 0,000 | 0,000 | 0.19 | |
| a. Bodies Corp. | 249,659 | 7,200 | 256,859 | 5.98 | 251,637 | 7,200 | 258,837 | 6.02 | 0.04 |
| i. Indian | 243,033 | 1,200 | 230,033 | 5.50 | 201,007 | 7,200 | 200,007 | 0.02 | 0.0 |
| ii. Overseas | | | | | | | | | |
| b. Individuals | | | | | - | | | | |
| Individual as Shareholders holding nominal share capital upto Rs.2.00 Lakhs | 1,275,195 | 675,134 | 1,950,329 | 45.35 | 1,159,876 | 669,534 | 1,829,410 | 42.54 | (2.81 |
| ii. Individual as Shareholders holding nominal share capital in excess of Da 2 00 l akkas | 467 545 | | 467 545 | | 040 704 | | 040 704 | | |
| Rs.2.00 Lakhs | 167,515 | • | 167,515 | 3.90 | 246,724 | • | 246,724 | 5.74 | 1.8 |
| c. Others (Hindu Undivided Family) d. Non Resident Indians | 99,412 17,396 | - 61,400 | 99,412 78,796 | 2.31 1.83 | 98,816 58,884 | - 61,400 | 98,816 120,284 | 2.30 2.80 | (0.01 0.9 |
| e. Overseas Corporate Bodies | 1,530 | 61,400 | 10,130 | 1.03 | 30,004 | 01,400 | 120,204 | 2.00 | 0.9 |
| f. Foreign Nationals | | | | | | | | | |
| g. Clearing Members | 1.980 | | 1,980 | 0.05 | - | | | | |
| h. Trusts | ., | | ., | | - | | | - | |
| i. Foreign Bodies | - | | - | - | | | | - | |
| j. Any other (Proprietory Firm) | - | - | | - | 800 | | 800 | 0.02 | 0.0 |
| Sub Total = B - 2 | 1,811,157 | 743,734 | 2,554,891 | 59.41 | 1,816,737 | 738,134 | 2,554,871 | 59.41 | |
| Total Public Shareholding = B - 1+ 2 | 1,811,157 | 751,734 | 2,562,891 | 59.60 | 1,816,737 | 746,134 | 2,562,871 | 59.60 | |
| C. Shares held by Custodian for GDRs & ADRs | - | | - | - | - | | - | - | |
| Grand Total = (A+B+C) | 3,539,684 | 760,516 | 4,300,200 | 100.00 | 3,545,284 | 754,916 | 4,300,200 | 100.00 | |



| SI. | | | ing at the be ar as on 01-0 | | Shareholding at the end of the year as on 31-03-2024 | | | % change in share |
|------------|-----------------------------|------------------|-------------------------------------|----------------------------------------------------------------|------------------------------------------------------|-------------------------------------|----------------------------------------------------------------|-------------------------------|
| 51. No. | Shareholder's Name | No. of Shares | % of Shares of the Company | % of Shares pledged/ encumbered to total shares | No. of Shares | % of Shares of the Company | % of Shares pledged/ encumbered to total shares | holding during the year |
| 1 | Mr. Y. Nayudamma | 338306 | 7.87 | - | 338306 | 7.87 | - | - |
| 2 | Mrs. U. Ramadevi | 162400 | 3.78 | - | 162400 | 3.78 | - | - |
| 3 | Dr. P. Sreemannarayana | 125100 | 2.91 | - | 125100 | 2.91 | - | - |
| 4 | Mr. Y. Janakiramaiah | 97372 | 2.26 | - | 97372 | 2.26 | - | - |
| 5 | Dr. Y. Venkateswarlu | 95000 | 2.21 | - | 95000 | 2.21 | - | - |
| 6 | Mrs. P. Akkamma | 84400 | 1.96 | - | 84400 | 1.96 | - | - |
| 7 | Mrs. M. Nagendram | 75800 | 1.76 | - | 75800 | 1.76 | - | - |
| 8 | Mr. P. Nagaraja | 70500 | 1.64 | - | 70500 | 1.64 | - | - |
| 9 | Mr. Y. Prabhakara Rao | 65200 | 1.52 | - | 65200 | 1.52 | - | - |
| 10 | Mr. P. Anjaneyulu | 64400 | 1.50 | - | 64400 | 1.50 | - | - |
| 11 | Mrs. Y. Lakshmi Prasanna | 55078 | 1.28 | - | 55078 | 1.28 | - | - |
| 12 | Mrs. A. Ranga kumari | 46000 | 1.07 | - | 46000 | 1.07 | - | - |
| 13 | Mrs. T. Rajanee Devi | 40500 | 0.94 | - | 40500 | 0.94 | - | - |
| 14 | Mrs. J. Anjana Devi | 39700 | 0.92 | - | 39700 | 0.92 | - | - |
| 15 | Mrs.K. Subhashini | 32700 | 0.76 | - | 32700 | 0.76 | - | - |
| 16 | Mr. Y. Sreemannarayana | 102011 | 2.37 | - | 102011 | 2.37 | - | - |
| 17 | Mrs. M. Sreelakshmi Bhavani | 32500 | 0.76 | - | 32500 | 0.76 | - | - |
| 18 | Mrs. P. Umadevi | 31000 | 0.72 | - | 31000 | 0.72 | - | - |
| 19 | Mrs. Y. Nirmala Devi | 30000 | 0.70 | - | 30000 | 0.70 | - | - |
| 20 | Mr. K. R. Choudary | 26300 | 0.61 | - | 26300 | 0.61 | - | - |
| 21 | Mr. K. Srinivasa Rao | 20094 | 0.47 | - | 19994 | 0.47 | - | - |
| 22 | Mrs. K. Lakshmi Devi | 18300 | 0.43 | - | 18300 | 0.43 | - | - |
| 23 | Mr. Y. Anil Choudary | 17600 | 0.41 | - | 17600 | 0.41 | - | - |
| 24 | Mr. Y. Venkateswarlu | 14400 | 0.33 | - | 14400 | 0.33 | - | - |
| 25 | Mrs. R. Jyotsna | 12500 | 0.29 | - | 12500 | 0.29 | - | - |
| 26 | Mrs. K. Ramasasi | 11990 | 0.28 | - | 11990 | 0.28 | - | - |
| 27 | Mr. K. Koteswara Rao | 8300 | 0.19 | - | 8300 | 0.19 | - | - |
| 28 | Mrs. R. Vijaya Sasi | 8176 | 0.19 | - | 8176 | 0.19 | - | - |
| 29 | Mr. T. Venkateswarlu | 8000 | 0.19 | - | 8000 | 0.19 | - | - |
| 30 | Mr. P. Nageswara Rao | 2500 | 0.06 | - | 2500 | 0.06 | - | - |
| 31 | Mr. U. Venkateswara Rao | 900 | 0.02 | - | 900 | 0.02 | - | |
| 32 | Mr. B. Srinivasa Rao | 182 | 0.004 | - | 182 | 0.004 | - | - |
| 33 | Mr. C. N. Chary | 100 | 0.002 | - | 100 | 0.002 | - | - |
| 34 | Mr. N. Sudhakar | - | 0.00 | - | 20 | 0.0005 | - | 0.0005 |
| TO | TAL | 1737309 | 40.4006 | - | 1737293 | 40.4011 | - | 0.0005 |

4. iii. Change in Promoters' Shareholding (please specify, if there is no change)

| | | beginning o | ding at the f the year 1-04-2023 | Cumulative Shareholding during the year | | |
|--------|------------------------------------------------------------------|------------------|-------------------------------------------|-----------------------------------------------|-------------------------------------------|--|
| SI.No. | Particulars | No. of shares | % of total shares of the Company | No. of shares | % of total shares of the Company | |
| 1 | At the beginning of the year date wise Increase / Decrease in | 1,737,309 | 40.4006 | 1,737,309 | 40.4006 | |
| 2 | Promoters: a. Increase by transfer b. Decrease by transfer | 20 | 0.0005 | 1,737,329 | 40.4011 | |
| 3 | At the end of the year - 31-03-2024 | 1,737,329 | 40.4011 | 1,737,329 | 40.4011 | |

4. iv. Shareholding Pattern of top ten Shareholders: (otherthan Directors, Promoters and Holders of GDRs and ADRs):

| SI. No. | For each of the Top 10 Shareholders | beginning | ding at the of the year 4-2023 | Shareholding at the end of the year 31-03-2024 | | |
|------------|--------------------------------------------------------------|------------------|-------------------------------------------|------------------------------------------------------|-------------------------------------------|--|
| | | No. of Shares | % of total Shares of the Company | No. of Shares | % of total Shares of the Company | |
| 1 | Andhra Pradesh Industrial Development Corporation Limited | 199000 | 4.63 | 199000 | 4.63 | |
| 2 | Raj Kumar Agarwal HUF | 50000 | 1.16 | 46253 | 1.08 | |
| 3 | Mrs. P. Himabindu | 38021 | 0.88 | 38021 | 0.88 | |
| 4 | Mr. Kasu Srirami Reddy | - | 0.00 | 34478 | 0.80 | |
| 5 | Mr. Kashyap Mukeshbhai Prajapati | 31933 | 0.74 | 31933 | 0.74 | |
| 6 | Mr. Rasilaben Dipakbhai Gaudani | 34926 | 0.81 | 26000 | 0.60 | |
| 7 | Mr. Heena Jayesh Patel | 25461 | 0.59 | 25461 | 0.59 | |
| 8 | Mr. Raj Kumar Agarwal | 25000 | 0.58 | 25000 | 0.58 | |
| 9 | Mr. Bharatbhai Chhotabhai Patel | 12883 | 0.30 | 24545 | 0.57 | |
| 10 | Mr. Mohineesh Yalamanchili | 21100 | 0.49 | 21150 | 0.49 | |



| S. | Shareholding of each Director | Shareholding a of the year as | at the beginning on 01-04-2023 | | shareholding the year |
|-----|-----------------------------------|----------------------------------|----------------------------------------|------------------|----------------------------------------|
| No. | and each Key Managerial Personnel | No. of shares | % of total shares of the Company | No. of shares | % of total shares of the Company |
| 1 | Dr. P. Sreemannarayana | | | | |
| | a. At the beginning of the year | 125,100 | 2.91 | 125,100 | 2.91 |
| | b. Date wise Increase/Decrease | - | - | - | - |
| | c. At the end of the year | 125,100 | 2.91 | 125,100 | 2.91 |
| 2 | Mr. Y. Nayudamma | | | | |
| | a. At the beginning of the year | 338,306 | 7.87 | 338,306 | 7.87 |
| | b. Date wise Increase/Decrease | - | - | - | - |
| | c. At the End of the year | 338,306 | 7.87 | 338,306 | 7.87 |
| 3 | Mr. Y. Janaki Ramaiah | | | | |
| | a. At the beginning of the year | 97,372 | 2.26 | 97,372 | 2.26 |
| | b. Date wise Increase/Decrease | - | - | - | - |
| | c. At the end of the year | 97,372 | 2.26 | 97,372 | 2.26 |
| 4 | Mr. P. Anjaneyulu | | | | |
| | a. At the beginning of the year | 64,400 | 1.50 | 64,400 | 1.50 |
| | b. Date wise Increase/Decrease | - | - | - | - |
| | c. At the end of the year | 64,400 | 1.50 | 64,400 | 1.50 |
| 5 | Dr. Y. Venkateswarlu | | | | |
| | a. At the beginning of the year | 95,000 | 2.21 | 95,000 | 2.21 |
| | b. Date wise Increase/Decrease | - | - | - | - |
| | c. At the end of the year | 95,000 | 2.21 | 95,000 | 2.21 |
| 6 | Mr. G. S. R. Anjaneyulu | | | | |
| | a. At the beginning of the year | - | - | - | - |
| | b. Date wise Increase/Decrease | - | - | - | - |
| | c. At the end of the year | - | - | - | - |
| 7 | Mr. M. Sree Ram Murthy | | | | |
| | a. At the beginning of the year | - | - | - | - |
| | b. Date wise Increase/Decrease | - | - | - | - |
| | c. At the end of the year | - | - | - | - |
| 8 | Mr. S. Y. Sampath Kumar | 1 | | | |
| | a. At the beginning of the year | - | - | - | - |
| | b. Date wise Increase/Decrease | - | - | - | - |
| | c. At the end of the year | - | - | - | - |
| 9 | Mr. N. Nagendra Naidu | 1 | | | |
| | a. At the beginning of the year | - | - | - | - |
| | b. Date wise Increase/Decrease | - | - | - | - |
| | c. At the end of the year | - | - | - | - |
| 10 | Mrs. G. Vijitha | | | | |
| | a. At the beginning of the year | - | - | - | - |
| | b. Date wise Increase/Decrease | - | - | - | - |
| | c. At the end of the year | - | - | - | - |
| 11 | Mr. Pavansingh Thakur | | | | |
| | a. At the beginning of the year | - | - | - | - |
| | b. Date wise Increase/Decrease | - | - | - | - |
| | c. At the end of the year | - | - | - | - |
| 12 | Mr. B. Sambasiva Rao | | | | |
| | a. At the beginning of the year | 15,700 | 0.37 | 15,700 | 0.37 |
| | b. Date wise Increase/Decrease | | - | | - |
| | c. At the end of the year | 15,700 | 0.37 | 15,700 | 0.37 |

| 5. INDEBTEDNESS: | | | | (Rs. in lakhs) |
|--------------------------------------|-------------------------------------------|--------------------|----------|-----------------------|
| Particulars | Secured loans excluding deposits | Unsecured Ioans | Deposits | Total indebtedness |
| Indebtedness at the beginning of the | | | | |
| financial year (01-04-2023) | | | | |
| i. Prinicipal Amount | 1,626.03 | 328.28 | - | 1,954.31 |
| ii. Interest due but not paid | - | - | - | - |
| iii. Interest accrued but not due | - | - | - | - |
| Total (i+ii+iii) | 1,626.03 | 328.28 | - | 1,954.31 |
| Change in Indebtedness during the | | | | |
| financial year - 2023-24 | | | | |
| * Addition | - | - | - | - |
| * Reduction | (62.67) | (92.05) | - | (154.72) |
| Net Change | (62.67) | (92.05) | - | (154.72) |
| Indebtedness at the end of the | | | | |
| financial year (31-03-2024) | | | | |
| i. Prinicipal Amount | 1,563.36 | 236.23 | - | 1,799.59 |
| ii. Interest due but not paid | - | - | - | - |
| iii. Interest accrued but not due | - | - | - | - |
| Total (i+ii+iii) | 1,563.36 | 236.23 | - | 1,799.59 |

6. REMUNERATION OF DIRECTORS AND KEY MANAGERIAL PERSONNEL:

A. Remuneration to Managing Director, Whole-Time Directors and/ or Manager: (Rs.in lakhs)

| | | Name of MD/ W | TD/ Manager | Total | |
|-------|---------------------------------------------------------------------------------------------------------|----------------------|------------------------|--------|--|
| S.No. | Particulars of Remuneration | * Y. Nayudamma | * Y. Janaki Ramaiah | Amount | |
| 4 | | Managing Director | Executive Director | | |
| 1 | Gross Salary | | | | |
| | Salary as per provisions contained in section 17(1) of the Income Tax Act, 1961 | 24.34 | 19.92 | 44.26 | |
| | b. Value of perquisites u/s 17(2) Income Tax Act, 1961 | - | - | - | |
| | c. Profits in lieu of Salary under section 17(3) Income Tax Act, 1961 | - | - | - | |
| 2 | Stock Option | - | - | - | |
| 3 | Sweat Equity | - | - | - | |
| 4 | Commission -as % of profit | - | - | - | |
| | -others, specify | - | - | - | |
| 5 | Others, please specify | - | - | - | |
| | Total -A | 24.34 | 19.92 | 44.26 | |
| | Ceiling as per the Act | Rs. 84.00 lakhs p.a. | Rs. 84.00 lakhs p.a. | - | |



| SI. | News of the Directory | Particulars of Remuneration | | | | | |
|-----|----------------------------------------------------|---------------------------------------------------|--------------|------------------------------|-----------------|--|--|
| No. | Name of the Director | Fee for attending Board, Committee meetings | Commission | Others, please specify | Total amount | | |
| I | Independent Directors | | | | | | |
| 1 | Dr. G. S. R. Anjaneyulu | 0.47 | - | - | 0.47 | | |
| 2 | Mr. M. Sree Ram Murthy | 0.40 | - | - | 0.40 | | |
| 3 | Mr. K. Ravindra Babu (Upto 12-05-2023) | - | - | - | - | | |
| 4 | Mr. S. Y. Sampath Kumar | 0.47 | - | - | 0.47 | | |
| 5 | Mrs. G. Vijitha | 0.40 | - | - | 0.40 | | |
| 6 | Mr. N. Nagendra Naidu (w.e.f. 27-05-2023) | 0.29 | - | - | 0.29 | | |
| | Total - I | 2.03 | - | - | 2.03 | | |
| II | Other Non-Executive Directors | | | | | | |
| 1 | Mr. P. Sreemannarayana | 0.30 | - | - | 0.30 | | |
| 2 | Mr. P. Anjaneyulu | 0.25 | - | - | 0.25 | | |
| 3 | Dr. Y. Venkateswarlu | 0.05 | - | - | 0.05 | | |
| 4 | Mr. K. Srinivasa Rao - Alternate Director | 0.05 | - | - | 0.05 | | |
| | Total - II | 0.65 | - | - | 0.65 | | |
| | Total - B (I+II) | 2.68 | - | - | 2.68 | | |
| Ov | erall ceiling for Sitting fee as per the Act Not e | exceeding Rs.1.00 la | kh each meet | ing per mem | ıber | | |
| Tot | tal Managerial Remuneration (A+B) | - | | | 46.94 | | |

6. C. Remuneration to Key Managerial Personnel otherthan MD/ WTD/ Manager: (Rs. in lakhs) S.N Particulars of Remuneration Key Managerial Personnel

| S.N | Particulars of Remuneration | Key Managerial Personnel | | | | | |
|-----|-----------------------------------------------|--------------------------|------|------|-------|--|--|
| | | CEO | CFO | CS | Total | | |
| 1 | Gross Salary | | | | | | |
| a. | Salary as per provisions | | | | | | |
| | Contained in Section 17(1) of the | | | | | | |
| | Income tax Act, 1961 | - | 4.64 | 9.38 | 14.02 | | |
| b. | Value of perquisites u/s 17(2) | | | | | | |
| | Income tax Act, 1961 | - | - | - | - | | |
| с. | Profits in lieu of salary under section 17(3) | | | | | | |
| | Income tax Act, 1961 | - | - | - | - | | |
| 2 | Stock Option | - | - | - | - | | |
| 3 | Sweat Equity | - | - | - | - | | |
| 4 | Commission | - | - | - | - | | |
| | - as % of profit | - | - | - | - | | |
| | - others, specify | - | - | - | - | | |
| 5 | Others, please specify | - | - | - | - | | |
| | Total | - | 4.64 | 9.38 | 14.02 | | |

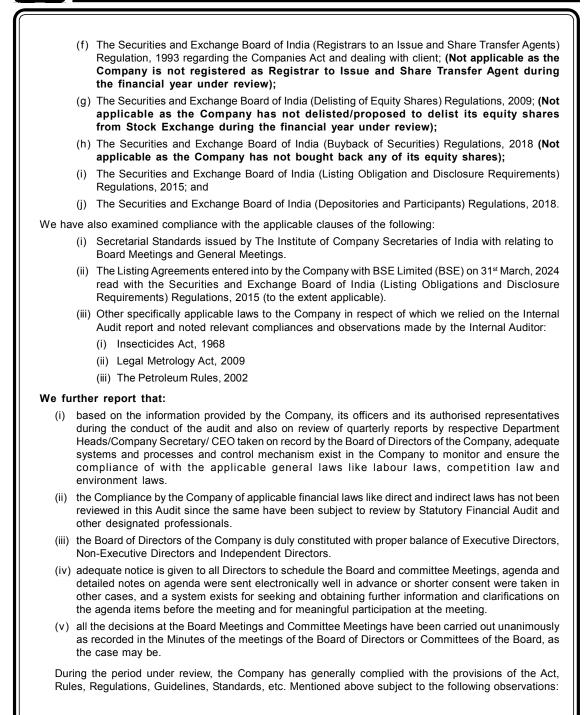
Note:

* Mr. Y. Nayudamma is the Managing Director as well as CEO of the Company and his remuneration particulars are given in Table 6.A. above and Remuneration Particulars of Mr. Y. Janaki Ramaiah, Executive Director are also given in Table 6.A. above.

7. PENALTIES/ PUNISHMENTS/ COMPOUNDING OF OFFENCES: None

Form No. MR-3 Annexure: II [Pursuant to Section 204(1) of the Companies Act, 2013 and Rule No. 9 of the Companies (Appointment and Remuneration of Managerial Personnel) Rules, 2014] Secretarial Audit Report For the Financial Year ended on 31st March 2024 То The Members of, M/s Phyto Chem (India) Limited, Survey No. 628, Temple Street, Bonthapally - 502 313, Gumadidala Mandal, Sangareddy District, Telangana State, India. We have conducted the Secretarial Audit pursuant to section 204 of the Companies Act, 2013, on the compliance of applicable statutory provisions and the adherence to good corporate practices by M/s.Phyto Chem (India) Limited (CIN: L24110TG1989PLC009500) (hereinafter called "the Company"). Secretarial Audit was conducted in a manner that provided us a reasonable basis for evaluating the Corporate Conducts/ Statutory Compliances and expressing our opinion thereon. Based on our verification of the Company's books, papers, minute books, forms and returns filed and other records maintained by the Company and also the information provided by the Company, its officers, agents and authorized representatives during the conduct of secretarial audit, I/We hereby report that in my/our opinion, the Company has, during the audit period covering the financial year ended on 31st March, 2024 complied with the statutory provisions listed hereunder and also that the Company has proper Boardprocesses and compliance-mechanism in place to the extent, in the manner and subject to the reporting made hereinafter: We have examined the books, papers, minute books, forms and returns filed and other records maintained by the Company for the financial year ended on 31st March, 2024 according to the provisions of: (i) The Companies Act, 2013 (the Act) and the rules made there under; (ii) The Securities Contracts (Regulation) Act, 1956 ('SCRA') and the rules made there under; (iii) The Depositories Act, 1996 and the Regulations and Bye-laws framed there under; (iv) Foreign Exchange Management Act, 1999 and the rules and regulations made thereunder to the extent of Foreign Direct Investment, Overseas Direct Investment and External Commercial Borrowings; (v) The following Regulations and Guidelines prescribed under the Securities and Exchange Board of India Act, 1992 ('SEBI Act') :-(a) The Securities and Exchange Board of India (Issue of Capital and Disclosure Requirements) Regulations, 2018 (b) The Securities and Exchange Board of India (Substantial Acquisition of Shares and Takeovers) Regulations, 2011; (c) The Securities and Exchange Board of India (Prohibition of Insider Trading) Regulations, 2015; (d) The Securities and Exchange Board of India (Share Based Employee Benefits and Sweat Equity) Regulations, 2021; (Not applicable to the Company during the financial year under review); (e) The Securities and Exchange Board of India (Issue and listing of Debt Securities) Regulations, 2008; (Not applicable to the Company during the financial year under review);





| COMPANIES ACT, 2013 read with rules made thereune | der: | | | | | |
|------------------------------------------------------------------------------------------------------------------------------------------------------------------------------------------------------------------------------------------------------------------------------------------------------------------------------------|-------------------------------------------------------------------------------------------------------------------------------------------------------------------|--|--|--|--|--|
| * The Company is yet to file form SH-7 for increase in authorized share capital of the Company for the resolution passed in the Extra Ordinary General Meeting of the Company held on 12 th May, 2023 pursuant to Section 64 of the Companies Act, 2013 read with Companies (Share Capital and Debentures) Rules. | | | | | | |
| SEBI (Depositories and Participants) Regulations, 201 | 8: | | | | | |
| There was a delay in filing of compliance certificate for th regulation 74(5). | ne quarter ended 30 th June 2023 pursuant to | | | | | |
| We further report that: | | | | | | |
| (i) there are adequate systems and processes in the Company commensurate with the size and operations of the Company to monitor and ensure compliance with applicable laws, rules, regulations and guidelines. | | | | | | |
| (ii) there were no specific events/actions in pursuance of th having a major bearing on the Company's affairs except a | | | | | | |
| | For Vijendra & Co., Company Secretaries | | | | | |
| Place : Hyderabad Date : 12 th August 2024 | Palavalasa Vijendra Proprietor Practicing Company Secretary M.No:A60004 CP No: 22570 Peer Review Certificate No: 1424/2021 UDIN: A060004F000975908 | | | | | |
| Note: This report is to be read with our letter of even da integral part of this report. | te which is annexed as "Annexure" and forms | | | | | |
| | | | | | | |



| | Secretarial Audit Repo | <u>ort</u> | Annexure: II-A | | | |
|-------------------|------------------------------------------------------------------------------------------------------------------------------------------------------------------------------------------------------------------------------------------------------------------|------------------------------------------------------------------------------------------------------------------------------------|-------------------------|--|--|--|
| M/s Sur Bor | e Board of Directors, Phyto Chem (India) Limited, vey No. 628, Temple Street, nthapally - 502313, Gummadidala Mandal, gareddy District, Telangana, India. | | | | | |
| Oui | report of event date is to be read along with this let | er: | | | | |
| 1. | Maintenance of secretarial records is the responsibility of the r (" the Company"). Our responsibility is to express an opinion audit. | | | | | |
| 2. | We have followed the audit practices and processes as were a about the correctness of the contents of the Secretarial recor to ensure that correct facts are reflected in secretarial recor practices, we followed provide a reasonable basis for our o | ds. The verification was cords. We believe that the | lone on test basis | | | |
| 3. | We have not verified the correctness and appropriateness of financial records and Books of accounts of the Company. | | | | | |
| 4. | Wherever required, we have obtained the Management representation about the compliance of laws, rules and regulations and happening of events etc. | | | | | |
| 5. | The compliance of the provisions of Corporate and other ap is the responsibility of management. Our examination was lim basis. | | | | | |
| 6. | The Secretarial Audit report is neither an assurance as to the efficacy or effectiveness with which the management has c | | | | | |
| 7. | We have relied up on the information provided by the Managem for its compliance. | ent with respect to related | party transactions | | | |
| 8. | With regard to various submission(s) of information/docume Company with the Stock Exchange(s), the reporting of Compli- documents made available. | | | | | |
| | | For Vijendra & Co., Company Secretaris | | | | |
| Plac Dat | ce : Hyderabad e : 12 th August 2024 | Palavalasa Vijendra Proprietor Practicing Company S M.No:A60004 CP No: 2 Peer Review Certificat UDIN: A060004F00097 | 2570 e No: 1424/2021 | | | |

Annexure – III

FORM NO. AOC – 2

[Pursuant to clause (h) of sub-section (3) of section 134 of the Companies Act, 2013 and Rule 8 (2) of the Companies (Accounts) Rules, 2014]

Form for Disclosure of particulars of Contracts / Arrangements entered into by the Company with the related parties referred to in Section 188 of the Companies Act, 2013.

1. Details of contracts or arrangements or transactions not at arm's length basis: Nil

2. Details of material contracts or arrangements or transactions at arm's length basis:

| Name(s) of the related party and nature of relationship | Nature of contracts/ arrangements/ transactions | Duration of the contracts/ arrange- ments/ transa- ctions | Salient terms of the contracts/ arrangements/ transactions including the value, if any | Dates of approval by the Board, if any | Amount Rs. in Iakhs |
|----------------------------------------------------------------------------------------------------------------------|----------------------------------------------------------|-----------------------------------------------------------------------------|----------------------------------------------------------------------------------------------------------|----------------------------------------------------|---------------------------|
| Mr. Y. Nayudamma (Managing Director) | Unsecured loan | On demand | Repayable with interest | 28-05-2022 | 225.73 |
| Mr. Y. Janaki Ramaiah (Executive Director) | Unsecured loan | On demand | Repayable with interest | 28-05-2022 | 10.50 |
| Mr. Y. Sreemannarayana (S/o Y. Nayudamma, Managing Director) | Office rent | 11 Months | Monthly payment | - | 6.39 |
| M/s. Rasari Developers Pvt. Ltd. (Company which is significant influence of key managerial personnel) | Price Enhancement of house plots sold | - | - | 14-02-2023 | 200.00 |



Management Discussion and Analysis

Annexure – IV

Your Directors have pleasure in presenting the Management Discussion and Analysis report for the year ended on 31st March 2024

Industry Structure and Development:

The pesticide industry is highly fragmented, competitive, and vulnerable to big changes in local demand, making prices extremely volatile. The ferroalloy market is expanding rapidly and is highly reliable. As a result, the company's demand and profits from the ferroalloys industry are expanding.

Opportunities and Threats:

The company is taking maximum efforts to capitalize on business opportunities & further expect a better outlook in the coming years. The threats to the segment in which the company operates are pricing pressure arising due to competition from low cost suppliers, technology up gradation, severe competition and newly emerging competitive nations and stricter environment laws.

Strength:

The existing management has a strong technical, finance and administrative expertise in the business of the Company.

Risks and Concerns:

Your company invests more on receivables and needs to sell pesticides to customers with a long credit period. However since the company is into manufacturing activity It is attributed to all the risk and concerns attached with the industries as a whole.

Internal Control System and their Adequacy:

The internal control system is looked after by Directors themselves, who also looked after the day to day affairs to ensure compliances of guide lines and policies adhere to the management instructions and policies to ensure improvements in the system. The Internal Audit reports are regularly reviewed by the management. The Company has proper and adequate internal control system commensurate with the size of the business operations geared towards achieving efficiency in its various business operations, safeguarding assets, optimum utilization of resources and compliance with statutory regulations. Efforts for continued improvement of internal control system are being consistently made in this regard.

Human Resources vis-a-vis Industrial Relations:

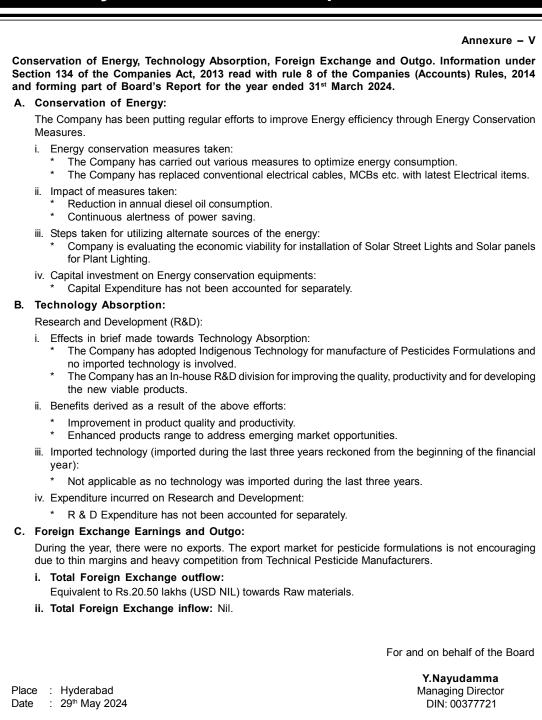
The Company values and appreciates the dedication and drive with which its employees have contributed towards improved performance during the year under review. The relations with workers and staff are cordial during the year under review. All issues pertaining to staff matters are resolved in harmonious and cordial manner.

Cautionary Statement:

Statements in the Management Discussion and Analysis describing the Company's objectives, projections, estimates and expectations may be 'forward looking statements' within the meaning of applicable securities laws and regulations. Actual results could differ materially from those expressed or implied. Important factors that could make a difference to the Company's operations include economic conditions affecting demand/supply and price conditions in the domestic and overseas markets in which the Company operates changes in the Government regulations, tax laws, and other statutes and other incidental factors.

For and on behalf of the Board

Place : Hyderabad Date : 29th May 2024 Y. Nayudamma Managing Director DIN: 00377721





Corporate Governance Report

1. Company's Philosophy on Corporate Governance:

The Board lays strong emphasis on attainment of high levels of Transparency, Accountability and Integrity and the corporate actions, which balance the interest of the stakeholders. The Company has adopted a code of conduct for Members of the Board, Senior Management and Key Managerial Personnel, who have all affirmed in writing their adherence to the Code.

2. Board of Directors:

The Board of Directors comprises of 10 Directors of which 3 are Promoter Directors. viz. Dr. P. Sreemannarayana, Mr. Y. Nayudamma and Dr. Y. Venkateswarlu. Six Board Meetings were held during the period from April 2023 to March 2024 on the following dates:

15th April 2023, 12th May 2023, 27th May 2023, 07th August 2023, 01st November 2023 and 12th February 2024.

| The Attendance of the Directors at Meetings and Number of other Directorships: |
|--------------------------------------------------------------------------------|
|--------------------------------------------------------------------------------|

| SI. No. | Name of the Director | Designation | Category | Number of Board Meetings attended | Attendance of last AGM (Yes/No) | Other Directorships |
|------------|----------------------------------------------|-------------|----------|-----------------------------------------|---------------------------------------|------------------------|
| 1. | Dr. P. Sreemannarayana | Chairman | NE & NI | 6 | Yes | 2 |
| 2. | Mr. Y. Nayudamma | M.D | E & NI | 6 | Yes | 4 |
| 3. | Mr. Y. Janaki Ramaiah | E.D | E & NI | 6 | Yes | 1 |
| 4. | Dr. Y. Venkateswarlu | Director | NE & NI | 1 | No | - |
| | a. Mr. K. Srinivasa Rao | Alternate | NE & NI | 1 | Yes | 1 |
| 5. | Mr. P. Anjaneyulu | Director | NE & NI | 5 | Yes | 3 |
| 6. | Dr. G.S.R. Anjaneyulu | Director | NE & I | 6 | Yes | 1 |
| 7. | Mr. M. Sree Ram Murthy | Director | NE & I | 5 | No | 4 |
| 8. | Mr. K. Ravindra Babu (upto 12-05-2023) | Director | NE & I | - | No | - |
| 9. | Mr. S.Y. Sampath Kumar | Director | NE & I | 6 | Yes | 3 |
| 10. | Mrs. G.Vijitha | Director | NE & I | 5 | No | 3 |
| 11. | Mr. N. Nagendra Naidu (w.e.f. 27-05-2023) | Director | NE & I | 4 | Yes | - |

NE = Non-Executive, I = Independent, E = Executive, NI = Non - Independent.

None of the Directors on the Board is a member of more than 10 Committees and Chairman of more than 5 Committees across all the Companies in which they are Directors.

3 Code of Conduct:

Pursuant to SEBI (Listing Obligations and Disclosure Requirements) Regulations, 2015, the Board has suitably modified the 'Code of Conduct for Board of Directors, Senior Management and Key Managerial Personnel' (Code of Conduct) and is available on the Company's website. The Directors, Key Managerial Personnel and Senior Management Personnel have affirmed their compliance with the Code of Conduct as at 31st March 2024.

4 Audit Committee:

The Company has a qualified and independent Audit Committee comprising of five non-executive Independent Directors, constituted in accordance with the provisions of SEBI (Listing Obligations and Disclosure Requirements) Regulations, 2015 entered with the Stock Exchange and Section 177 of the Companies Act, 2013. The role, terms of reference, authority and powers of the Audit Committee are in conformity with the requirements of the Companies Act, 2013 and Listing Agreement.

The Committee held Five meetings during the year 2023-24 i.e. on 12th May 2023, 27th May 2023, 07th August 2023, 01st November 2023 and 12th February 2024 and the attendance at the meetings of the members was as under:

| S.No. | Name of the Member | Attendance Particulars | Category |
|-------|-------------------------------------------|------------------------|----------|
| 1. | Dr. G. S. R. Anjaneyulu | 5 | Chairman |
| 2. | Mr. M. Sree Ram Murthy | 4 | Member |
| 3. | Mr. K. Ravindra Babu (upto 12-05-2023) | - | Member |
| 4. | Mr. S. Y. Sampath Kumar | 5 | Member |
| 5. | Mrs. G. Vijitha | 4 | Member |
| 6. | Mr. N. Nagendra Naidu (w.e.f. 27-05-2023) | 3 | Member |

The Audit Committee discussed with the Statutory Auditors on the "Limited Review" of the quarterly/ half- yearly/ yearly accounts, the audit plan for the year, matters relating to compliance with accounting standards, the Auditors observations arising from the Annual Audit of the Company's accounts and other related matters.

5. Nomination and Remuneration Committee:

The Nomination and Remuneration Committee held two meetings during the year 2023-24 i.e., 12th May 2023 and 27th May 2023 with the following members:

| SI.No. | Name of the Member | Attendance | Category |
|--------|-------------------------------------------|------------|----------|
| 1. | Mr. M. Sree Ram Murthy | 2 | Chairman |
| 2. | Dr. G. S. R. Anjaneyulu | 2 | Member |
| 3. | Mr. K. Ravindra Babu (upto 12-05-2023) | - | Member |
| 4. | Mr. S. Y. Sampath Kumar | 2 | Member |
| 5. | Mrs. G. Vijitha | 2 | Member |
| 6. | Mr. N. Nagendra Naidu (w.e.f. 27-05-2023) | - | Member |

Remuneration Policy:

Remuneration Policy of the Company is summarised as follows:

a. Policy for Selection and Appointment of Directors and their Remuneration:

The Remuneration Committee has adopted a Charter which, inter-alia, deals with the manner of selection of Board of Directors and Executive Directors and their remuneration.

b· Criteria of Selection of Non-Executive Directors:

The Non-Executive Directors shall be of high integrity with relevant expertise and experience so as to have a diverse Board with Directors having expertise in the fields of manufacturing, marketing, finance, taxation, laws, governance and general management.

In case of appointment of Independent Directors, the Remuneration Committee shall satisfy itself with regard to the independent nature of the Directors vis-à-vis the Company so as to enable the Board to discharge its functions and duties effectively.

The Remuneration Committee shall ensure that the candidate identified for appointment as a Director is not disqualified for appointment under Section 164 of the Companies Act, 2013. The Remuneration Committee shall consider the following attributes/ criteria, whilst recommending to the Board the candidature for appointment as Director.



- i. Qualification, expertise and experience of the Directors in their respective fields;
- ii. Personal, Professional or business standing;
- iii. Diversity of the Board.

In case of reappointment of Non Executive Directors, the Board shall take into consideration the performance evaluation of the Director and his engagement level.

c. Remuneration:

i. For Managing Director and Executive Director:

The total remuneration payable to Managing Director and Executive Director is subject to Shareholders' approval and consists of Salary, Allowances. Perquisites and Benefits are in line with the Company's rules for Senior Managerial Personnel and Key Managerial Personnel.

ii. For Non-Executive Directors:

Sitting Fees is paid as per applicable provisions of the Companies Act, 2013 and rules made thereunder and the Articles of Association of the Company for attending meetings of the Board or any committees of the Board. The Directors are also reimbursed with actual travel costs and incidental expenses incurred for attending such meetings or in connection with the Company's business. The Chairman of the Company is reimbursed with the cost of travel and expenses incurred for attending Board and General Meetings.

The details of Remuneration of Directors during the period under review are as follows: (Rs. in lakhs)

| SI. No. | Name of the Director | Relationship with other Directors | Sitting fees | Commission on profits | Salary and allowances | Perquisites | Total |
|------------|----------------------------------------------|-----------------------------------------|-----------------|--------------------------|-----------------------|-------------|-------|
| 1. | Dr. P. Sreemannarayana | Relative | 0.30 | _ | | _ | 0.30 |
| 2. | Mr. Y. Nayudamma | Relative | _ | — | 24.34 | — | 24.34 |
| 3. | Mr.Y. Janaki Ramaiah | Relative | _ | — | 19.92 | — | 19.92 |
| 4. | Dr. Y. Venkateswarlu | Relative | 0.05 | — | — | — | 0.05 |
| | a. Mr. K. Srinivasa Rao | Relative | 0.05 | — | — | — | 0.05 |
| 5. | Mr. P. Anjaneyulu | Relative | 0.25 | — | _ | — | 0.25 |
| 6. | Dr. G. S. R. Anjaneyulu | — | 0.47 | — | — | — | 0.47 |
| 7. | Mr. M. Sree Ram Murthy | — | 0.40 | — | _ | — | 0.40 |
| 8. | Mr. K. Ravindra Babu (upto 12-05-2023) | — | _ | — | — | — | - |
| 9. | Mr. S. Y. Sampath Kumar | — | 0.47 | — | — | — | 0.47 |
| 10. | Mrs. G. Vijitha | — | 0.40 | — | — | — | 0.40 |
| 11. | Mr. N. Nagendra Naidu (w.e.f. 27-05-2023) | _ | 0.29 | — | _ | — | 0.29 |

Sitting fee to Non-executive Directors is Rs.5,000/- for each Board meeting, Rs.1,500/- for each Audit Committee, Nomination and Remuneration Committee, Performance Evaluation Committee, Risk Management Committee, Stakeholders Relationship Committee, Independent Directors Committee and Share Transfer Committee meetings.

6. Performance Evaluation Committee:

The Performance Evaluation Committee met once on 12th February 2024 during the year 2023-24. The attendance record of the members at the meeting was as follows:

| SI.No. | Name of the Member | Attendance | Category |
|--------|-------------------------------------------|------------|----------|
| 1 | Mr. N. Nagendra Naidu (w.e.f. 27-05-2023) | 1 | Chairman |
| 2. | Dr. G. S. R. Anjaneyulu | 1 | Member |
| 3. | Mr. M. Sree Ram Murthy | 1 | Member |
| 4. | Mrs. G. Vijitha | 1 | Member |
| 5. | Mr. S.Y. Sampath Kumar | 1 | Member |
| 6 | Mr. K. Ravindra Babu (upto 12-05-2023) | - | Chairman |

7. Risk Management Committee:

The Risk Management Committee met once on 12th February 2024 during the year 2023-24. The attendance record of the members at the meeting was as follows:

| SI.No. | Name of the Member | Attendance | Category |
|--------|-------------------------------------------|------------|----------|
| 1. | Mr. Y. Nayudamma | 1 | Chairman |
| 2. | Dr. G. S. R. Anjaneyulu | 1 | Member |
| 3. | Mr. M. Sree Ram Murthy | 1 | Member |
| 4. | Mr. K. Ravindra Babu (upto 12-05-2023) | - | Member |
| 5. | Mr. S.Y. Sampath Kumar | 1 | Member |
| 6. | Mrs. G. Vijitha | 1 | Member |
| 7. | Mr. N. Nagendra Naidu (w.e.f. 27-05-2023) | 1 | Member |

Business Risk and Management is ongoing process within the Organization. The Company has proper risk management framework to identify, monitor and minimise risks and also identify business opportunities.

The objectives and scope of the Risk Management Committee broadly comprises of:

- a. Oversight of risk management performed by the Executive Management;
- b. Reviewing the Business Risk and Management Policy and framework in line with local legal requirements and SEBI guidelines;
- c. Reviewing risks and evaluate treatment including initiating mitigation actions and ownership as per a predefined cycle;
- d. Defining framework for identification, assessment, monitoring, mitigation and reporting of risks; within its overall scope as aforesaid, the Committee shall review risks, trends, exposure and potential impact analysis and mitigation plan.

8. Independent Directors' Committee Meeting:

During the year under review, the Committee comprises of Mr. S. Y. Sampath Kumar as Chairperson, Dr. G. S. R. Anjaneyulu, Mr. M. Sree Ram Murthy, Mr. K. Ravindra Babu (upto 12-05-2023), Mrs. G. Vijitha and Mr. N. Nagendra Naidu (w.e.f. 27-05-2023) as its members. The members met once on 12th February 2024 inter-alia, to discuss the following items of business:

- a. Evaluation of the performance of the Non Independent Directors and the Board of Directors as a whole.
- b. Evaluation of the performance of the Chairman of the Company taking into account the views of the Executive and Non Executive Directors;
- c. Evaluation of the quality, contents and timelines of flow of information between the Management and the Board that is necessary for the Board to effectively and reasonably perform its duties.

9. a. Stakeholders Relationship Committee:

The Stakeholders Relationship Committee comprises of Mrs. G. Vijitha as Chairman, Dr. G. S. R. Anjaneyulu, Mr. M. Sree Ram Murthy, Mr. K. Ravindra Babu (upto 12-05-2023), Mr. S. Y. Sampath Kumar, Mr. N. Nagendra Naidu (w.e.f. 27-05-2023) and Mr. Y. Nayudamma as its Members. The Committee met once on 12th May 2023 during the year 2023-24.



All the complaints were redressed and no complaints received during the year were pending either in the beginning or ending of the year. The details are given below:

| SI. No. | Nature of Complaints. | | No. of letters resolved/ replied | Pending/ remarks |
|------------|--------------------------------------------------|----|-------------------------------------|---------------------|
| 1. | No. of requests for Change of Address | 3 | 3 | 0 |
| 2. | Non-receipt of Share Cert's./ Bonus Shares | 0 | 0 | 0 |
| 3. | Issue of Duplicate Share Certificates | 1 | 1 | 0 |
| 4. | Non-receipt of Demat Confirmations/ Rejections | 0 | 0 | 0 |
| 5. | Transmission of shares | 9 | 9 | 0 |
| 6. | Revalidation of Refund Orders/ Dividend Warrants | 0 | 0 | 0 |
| 7. | Non - receipt of Dividend Warrants | 0 | 0 | 0 |
| 8. | Other letters | 12 | 12 | 0 |

During the year, there are no other investors' grievances pending in respect of transfers, letters from SEBI & Stock Exchange.

b. Share Transfer Committee:

The Share Transfer Committee comprises of Mr. Y. Nayudamma as Chairman, Mr. Y. Janaki Ramaiah as Convenor, Mr. B. Sambasiva Rao as Member and Mr. Pavansingh Thakur as Compliance Officer.

10. General Meetings:

The last three Annual General Meetings (AGM) and one Extra Ordinary General Meeting (EGM) of the Company were held at the Registered Office of the Company at # Survey No. 628, Temple Street, Bonthapally- 502 313, Gummadidala Mandal, Sangareddy District, Telangana State.

- i. 27th September 2021 at 11:45 A.M. AGM
- ii. 28th September 2022 at 11:45 A.M. AGM
- iii. 12th May 2023 at 04.00 P.M. EGM
- iv. 07th August 2023 at 11:30 A.M. AGM

No postal ballots were used/ invited for voting at these meetings in respect of the Special Resolutions required to be passed nor they are proposed at the ensuing Annual General Meeting.

11. Dematerialisation of Shares and Liquidity:

As on 31st March 2024, 82.44% of the shares of your Company have been dematerialised. As the trading of/ transfer of your Company shares are being conducted only in electronic form and all other members holding shares in physical form are requested to convert their shareholdings to electronic form at the earliest.

12. Disclosures under Sexual Harassment of Women at workplace (Prevention, Prohibition and Redressal) Act, 2013:

Your Company has complied with provisions relating to the constitution of Internal Complaints Committee under the Sexual Harassment of women at workplace (Prevention, Prohibition and Redressal) Act, 2013. There are no cases filed/ complaints lodged in the Company during the year under review in respect of the Sexual Harassment of Women at workplace.

13. Disclosures:

Pecuniary disclosure with regard to interested Directors:

a. Disclosures on materially significant related party transactions of the Company of material nature, with its Promoters, the Directors or the Management, their Subsidiaries or Relatives, that may have potential conflict with the interests of the Company at large:

None of the transactions with any of related parties was in conflict with interest of the Company.

b. Details of non-compliance by the Company and the penalties, strictures imposed on the Company by Stock Exchange or SEBI or any Statutory Authority, on any matter related to Capital Markets during the last three years:

There were no instances of non-compliance of any matter related to Capital Market during the last three years and no penalties or fines imposed by any Statutory Authorities.

c. Compliance Certificate of the Auditors: Certificate of the Secretarial Auditor's has been obtained on the compliance of the conditions of Corporate Governance in terms of SEBI (Listing Obligations and Disclosure Requirements) Regulations, 2015 with Stock Exchanges and the same is annexed. d. Details of compliance with mandatory requirements and adoption of the non-mandatory requirements of this clause: The Company has fully complied with the mandatory requirements of SEBI (Listing Obligations and Disclosure Requirements) Regulations, 2015 of the Stock Exchange. e. The Management Discussion and Analysis is a part of this Annual Report. Certificate from Company Secretary in Practice: f. M/s. Vijendra & Co., Practicing Company Secretaries, have issued a certificate as required under the Listing Regulations, confirming that none of the Directors on the Board of the Company has been debarred or disqualified from being appointed or continuing as Director of Companies by the SEBI/ Ministry of Corporate Affairs or any such statutory authority. The certificate is enclosed with this section as Annexure - A. 14. Means of Communication: a.

- a. The Company publishes its quarterly, half yearly and annual results in the Business Standard and Andhra Prabha (Telugu). These results are submitted to the Stock Exchange in accordance with the provisions of SEBI (Listing Obligations and Disclosure Requirements) Regulations, 2015.
- b. Website : <u>www.phytochemindia.com</u>
- c. E-mail ld : <u>investorsrelations@phytochemindia.com</u>

15. General information for members:

a. Thirty Fifth Annual General Meeting: Date, Time & Venue: Friday, the 27th

Friday, the 27th day of September 2024 at 11:45 A.M. M/s. Phyto Chem (India) Limited, Regd. Office: Survey No. 628, Temple Street, Bonthapally - 502 313, Gummadidala Mandal, Sangareddy District, Telangana State.

b. Financial Calendar:

| Results | For 2023-24 were | For 2024-25 will be |
|---------------------------|--------------------------------|------------------------------|
| | announced on | announced by |
| First Quarter | 07th August 2023 | 14 th August 2024 |
| Second Quarter/ Half Year | 01 st November 2023 | 14th November 2024 |
| Third Quarter | 12 th February 2024 | 14th February 2025 |
| Yearly- Audited Results | 29 th May 2024 | 30 th May 2025 |

c. Dates of Book Closure:

21st September 2024 to 27th September 2024 both days inclusive.

d. Dividend Payment Date: Not Applicable.

e. i. Stock Exchanges where listed:

M/s. BSE Limited, P.J. Towers, Dalal Street, Mumbai - 400 001.

ii. Stock Code (BSE): 524808.

f. Market Price Data:

The market price data High/Low during each month in the last financial year (2023-24) at the BSE Limited, Mumbai is as follows:



| | Bombay Stock Exchange Limited | | | | | |
|----------------|-------------------------------|------------|-----------------------|--|--|--|
| Period | High-in Rs. | Low-in Rs. | Volume - No.of Shares | | | |
| April 2023 | 52.19 | 34.46 | 77,489 | | | |
| May 2023 | 45.00 | 33.29 | 30,334 | | | |
| June 2023 | 41.00 | 33.05 | 33,830 | | | |
| July 2023 | 38.00 | 31.00 | 28,100 | | | |
| August 2023 | 48.45 | 34.50 | 66,242 | | | |
| September 2023 | 44.10 | 36.65 | 9,481 | | | |
| October 2023 | 45.40 | 37.05 | 20,239 | | | |
| November 2023 | 44.65 | 35.75 | 30,855 | | | |
| December 2023 | 53.18 | 35.50 | 75,309 | | | |
| January 2024 | 55.60 | 43.24 | 46,963 | | | |
| February 2024 | 49.10 | 36.90 | 45,976 | | | |
| March 2024 | 40.85 | 29.50 | 29,412 | | | |

g. Share Transfer Agent:

M/s. Bigshare Services Private Limited, 306, 3rd Floor, Right Wing, Amrutha Ville, Opp: Yashoda Hospital, Somajiguda, Rajbhavan Road, Hyderabad - 500 082, Ph. No. 040-23374967.

h. Distribution of Shareholding by ownership as on 31-03-2024:

| SI. No. | Shareholding pattern | Shares | Shareholding % |
|---------|----------------------|-----------|----------------|
| 1 | Promoters | 17,37,329 | 40.40 |
| 2 | Indian Public | 21,74,950 | 50.58 |
| 3 | Mutual Funds | 8,000 | 0.19 |
| 4 | Body Corporates | 2,58,837 | 6.02 |
| 5 | NRI- Non Promoters | 1,20,284 | 2.80 |
| 6 | Proprietary Firm | 800 | 0.02 |
| | Total: | 4,300,200 | 100.00 |

i. Distribution of Shareholding by size as on 31-03-2024:

| Range of shares | No.of shareholders | No.of shares | % of shareholders | % of holding |
|-----------------|--------------------|--------------|-------------------|--------------|
| Upto 500 | 6,578 | 8,24,040 | 92.27 | 19.16 |
| 501-1000 | 235 | 1,97,040 | 3.30 | 4.58 |
| 1001-2000 | 131 | 1,99,094 | 1.84 | 4.63 |
| 2001-3000 | 48 | 118,481 | 0.67 | 2.76 |
| 3001-4000 | 26 | 93,501 | 0.37 | 2.17 |
| 4001-5000 | 16 | 72,352 | 0.22 | 1.68 |
| 5001-10000 | 32 | 2,28,071 | 0.45 | 5.30 |
| 10001 and above | 63 | 25,67,621 | 0.88 | 59.72 |
| Total | 7,129 | 43,00,200 | 100.00 | 100.00 |

| j. | Your Company has | not issued a | any GDR's | ADR's/ | Warrants | or any | convertible | instruments |
|----|------------------|--------------|-----------|--------|----------|--------|-------------|-------------|
| | or ESOP's. | | | | | | | |

k. Plant Location:

Survey No. 628, Temple Street, Bonthapally - 502 313. Gummadidala Mandal, Sangareddy District, Telangana State.

- I. Compliance with the Regulation 39(4) read with Schedule VI of Securities and Exchange Board of India (Listing Obligations and Disclosure Requirements) Regulations, 2015: There are no shares issued pursuant to Public Issue or any other issue which remain unclaimed.
- m. Address for Correspondence:

Shareholders Correspondence may be made with the Company's Share Transfer Agents at the address given at (g) above. In case of any difficulty, shareholders may contact Mr. Pavansingh Thakur, Compliance Officer at the Corporate Office at No.8-3-229/23, First Floor, Thaherville, Yousufguda Checkpost, Hyderabad - 500 045, Telangana, at e-mail: <u>compliances@phytochemindia.com</u>.

The Report has not covered the non-mandatory requirements of SEBI (Listing Obligations and Disclosure Requirements) Regulations, 2015.

Declaration by M.D. (CEO) of the Company on Code of Conduct

DECLARATION

As provided under SEBI (Listing Obligations and Disclosure Requirements) Regulations, 2015 with the Stock Exchange, the Board Members, Key Managerial Personnel and the Senior Management Personnel have confirmed compliance with the Code of Conduct for the year ended 31st March, 2024.

Place : Hyderabad Date : 12th August 2024 (Y. Nayudamma) Managing Director& CEO DIN: 00377721



Chief Executive Officer (CEO) and Chief Financial Officer (CFO) Certification

| To The Board of Directors, M/s. Phyto Chem (India) Limited, Survey No. 628, Temple Street, Bonthapally - 502 313, Gummadidala M Sangareddy District, Telangana, India | | |
|--------------------------------------------------------------------------------------------------------------------------------------------------------------------------------------|------------------------------------------------------------------------------------------|--------------------------------------------------------------|
| We certify that: | | |
| We have reviewed the financial statement for the year ended March 31, 2024 and | | |
| a. i. These statements do not contain a statements that may be misleading | | omit any material fact or contain |
| ii. These statements together pres compliance with current accountir | | |
| There are, to the best of our knowle during the year which are fraudulent, | | |
| c. We accept responsibility for establish that we have evaluated the effective disclosed to the Auditors and the Au internal controls, if any, and the steps | eness of internal control system dit Committee, deficiencies in th | ns of the Company and have ne design or operation of such |
| d. We have indicated to the Auditors and | the Audit Committee: | |
| i. Significant changes, if any, in in | ternal control over financial repo | rting during the year; |
| ii. Significant changes, if any, in been disclosed in the notes to the | accounting policies during the ne financial statements; and | year and that the same have |
| | of significant fraud of which wanagement or other employees em over financial reporting. | |
| Place : Hyderabad, Date : 29 th May 2024 | Y. Nayudamma Chief Executive Officer DIN: 00377721 | B. Sambasiva Rao Chief Financial Officer |

Secretarial Auditor's Report on Corporate Governance

To The Members of M/s. Phyto Chem (India) Limited, Survey No. 628, Temple Street, Bonthapally - 502 313, Gummadidala Mandal, Sangareddy District, Telangana, India.

We have examined the relevant records relating to compliance of conditions of Corporate Governance by Phyto Chem (India) Limited ("the Company"), for the year ended 31st March, 2024, as per the relevant provisions of Securities and Exchange Board of India (Listing Obligations and Disclosure Requirements) Regulations, 2015 ('Listing Regulations') as referred to in Regulation 15(2) of the Listing Regulations for the year ended 31st March, 2024.

The compliance of conditions of Corporate Governance is the responsibility of the Management. Our examination was limited to procedures and implementation thereof, adopted by the Company for ensuring compliance with the conditions of Corporate Governance. It is neither an audit nor an expression of opinion on the financial statements of the Company.

In our opinion and to the best of our information and according to the explanations given to us, we certify that the Company has complied with the conditions of Corporate Governance as stipulated in above mentioned Listing Regulations.

We further state that such compliance is neither an assurance as to the future viability of the Company nor the efficiency or effectiveness with which the management has conducted the affairs of the Company.

For Vijendra & Co., Company Secretaries

Palavalasa Vijendra Proprietor Practicing Company Secretary M.No:A60004 CP No:22570 Peer Review Certificate No: 1424/2021 UDIN: A060004F000975875

Place : Hyderabad Date : 12th August 2024



Annexure A

CERTIFICATE OF NON-DISQUALIFICATION OF DIRECTORS (Pursuant to Regulation 34(3) and Schedule V Para C clause (10)(i) of the SEBI (Listing Obligations and Disclosure Requirements) Regulations, 2015)

То

The Members of M/s. Phyto Chem (India) Limited Survey No. 628, Temple Street, Bonthapally - 502313, Gummadidala Mandal, Sangareddy District, Telangana, India.

We have examined the relevant registers, records, forms, returns and disclosures received from the Directors of Phyto Chem (India) Limited having CIN L24110TG1989PLC009500 and having registered office at # Survey No. 628, Temple Street, Bonthapally - 502313, Gummadidala Mandal, Sangareddy District, Telangana, India (hereinafter referred to as 'the Company'), produced before us by the Company for the purpose of issuing this Certificate, in accordance with Regulation 34(3) read with Schedule V Para - C Sub clause 10(i) of the Securities Exchange Board of India (Listing Obligations and Disclosure Requirements) Regulations, 2015.

In our opinion and to the best of our information and according to the verifications (including Directors Identification Number (DIN) status at the portal www.mca.gov.in) as considered necessary and explanations furnished to us by the Company & its officers, We hereby certify that none of the Directors on the Board of the Company as stated below for the Financial Year ending on 31st March, 2024 have been debarred or disqualified from being appointed or continuing as Directors of companies by the Securities and Exchange Board of India, Ministry of Corporate Affairs, or any such other Statutory Authority.

| SI. No. | Name of Director | DIN | Date of appointment in Company |
|---------|-----------------------------------------------|----------|--------------------------------|
| 1 | Dr. Venkateswarlu Yadlapalli | 00377568 | 16-03-1994 |
| | Mr. Srinivasa Rao Koduri - Alternate Director | 03334048 | 11-02-2017 |
| 2 | Dr. Sreemannarayana Prathipati | 00377472 | 05-12-1994 |
| 3 | Mr. Anjaneyulu Prathipati | 00377635 | 31-07-2002 |
| 4 | Mr. Nayudamma Yarlagadda | 00377721 | 01-06-1999 |
| 5 | Mr. Janaki Ramaiah Yarlagadda | 06949910 | 29-07-2014 |
| 6 | Dr. Seeta Ram Anjaneyulu Gorantla | 01874325 | 26-08-2017 |
| 7 | Mr. Sree Ram Murthy Mandava | 01932910 | 14-08-2023 |
| 8 | Mr. Nagendra Naidu Nutanapati | 10180163 | 27-05-2023 |
| 9 | Mr. Yugandhar Sampath Kumar Sakhamuri | 02389255 | 12-11-2020 |
| 10 | Mrs. Vijitha Gorrepati | 03492979 | 12-11-2020 |
| | | | |

Ensuring the eligibility of for the appointment / continuity of every Director on the Board is the responsibility of the management of the Company. Our responsibility is to express an opinion on these based on our verification. This certificate is neither an assurance as to the future viability of the Company nor of the efficiency or effectiveness with which the management has conducted the affairs of the Company.

For Vijendra & Co., Company Secretaries

Palavalasa Vijendra Proprietor Practicing Company Secretary M.No:A60004 CP No:22570 Peer Review Certificate No: 1424/2021 UDIN: A060004F000975864

Place : Hyderabad Date : 12th August 2024

Independent Auditor's Report

То

The Members of Phyto Chem (India) Limited

Report on the Audit of the Standalone Financial Statements

Opinion

We have audited the accompanying financial statements of Phyto Chem (India) Limited ('the Company'), which comprise the Balance Sheet as at 31 March, 2024, the Statement of Profit and Loss (including Other Comprehensive Income), the Statement of Changes in Equity and the Statement of Cash Flows for the year then ended, and notes forming part of financial statements, including a summary of Material Accounting Policies and other explanatory information (hereinafter referred to as 'the financial statements').

In our opinion and to the best of our information and according to the explanations given to us, the aforesaid financial statements give the information required by the Companies Act, 2013 ('the Act') in the manner so required and give a true and fair view in conformity with the Indian Accounting Standards prescribed under section 133 of the Act read with the Companies (Indian Accounting Standards) Rules, 2015 as amended ('Ind AS') and other accounting principles generally accepted in India, of the state of affairs of the Company as at 31 March, 2024 and its profit, total comprehensive income, changes in equity and its cash flows for the year ended on that date.

Basis for opinion

We conducted our audit of the financial statements in accordance with the Standards on Auditing (SAs) specified under section 143(10) of the Act. Our responsibilities under those Standards are further described in the Auditor's Responsibilities for the Audit of the Financial Statements section of our report. We are independent of the Company in accordance with the Code of Ethics issued by the Institute of Chartered Accountants of India (ICAI) together with the ethical requirements that are relevant to our audit of the financial statements under the provisions of the Act and the Rules made thereunder, and we have fulfilled our other ethical responsibilities in accordance with these requirements and the ICAI's Code of Ethics. We believe that the audit evidence we have obtained is sufficient and appropriate to provide a basis for our audit opinion on the financial statements.

Key audit matters

Key audit matters ('KAM') are those matters that, in our professional judgement, were of most significance in our audit of the financial statements of the current period. These matters were addressed in the context of our audit of the financial statements as a whole and informing our opinion thereon, and we do not provide a separate opinion on these matters. We have determined the matters described below to be the key audit matters to be communicated in our report.

| S.No. | Key Audit Matter | Auditor's Response |
|-------|------------------------------------------------------------------------------------------------------------------------------------------------------------------------------------|----------------------------------------------------------------------------------------------------------------------------------------------------------------------|
| 1 | Timing of Revenue recognition in the | Our audit procedures included the following: |
| | proper period as per Ind AS 115. | i. We evaluated the design and tested operating |
| | Refer to Note-2.18 (Material Accounting Policies on Revenue Recognition). | effectiveness of the relevant controls with respect to revenue recognition including those |
| | In accordance with Ind AS 115, Revenue from | relating to cut off at year end; |
| | Contracts with Customers, revenue from sale of goods is recognized when control of the products being sold is transferred to the customer based on terms of sale. Revenue | We assessed the appropriateness of the revenue recognition accounting policies in line with Ind AS 115 "Revenue from Contracts with Customers"; |
| | is measured at consideration to which an entity expects to be entitled in exchange for transferring promised goods or services to | iii. We performed substantive testing of revenue transactions, recorded during the year by testing the underlying documents which included |



| S. No. | Key Audit Matter | Auditor's Response |
|--------|---------------------------------------------------------------------------------------------------------------------------------------------------------------------------------------------------------------------------------------------------------------------------------------------------------------------------------------------------------------------------------------------------------------------------------------------------------------------------------------------------------------|---------------------------------------------------------------------------------------------------------------------------------------------------------------------------------------------------------------------------------------------------------------------------------------------------------------------------------------------------------------------------------------------------------------------------------------------------------------------------------------------------------------------------------------------------------------------------------------------------------------------------------------------------|
| | a customer, excluding amounts collected on behalf of third parties. The transaction price of the goods sold is net of variable consideration on account of various discounts offered by the Company as part of contract. We identified timing of revenue recognition in the proper period as a key audit matter since it involves higher assessed risk of material misstatement and is required to be recognized as per the requirements of applicable accounting framework. | customer order and directions, goods dispatcl notes, shipping documents and custome acknowledgments as applicable; iv. We tested a sample of manual journal entrie: posted to revenue and assessed their appropriateness; v. We tested, on a sample basis, specific revenue transactions recorded before and after the financial year end date including examination of credit notes issued after the year end the determine whether the revenue has been recognized in the appropriate financial period. Based on the above stated procedures, no significant exceptions were noted in revenue recognized. |
| 2 | Trade Receivables : The trade receivables stands at Rs.1568.76 lakhs which constitutes 105.92% of total turnover for the financial year 2023-24. This indicates a very low average collection period of trade receivables, and the age | Our audit approach consisted testing of the design and operating effectiveness of the internat controls and substantive testing as follows: We have evaluated the methodology for age-wise bucketing of trade receivables and ket assumptions underlying the probability of default |
| | profile of the trade receivables indicates that 61.08% of trade receivables are over dues are in the age-wise bucket of 6 months to 36 months. Against the outstanding trade receivables, the Company made a provision for doubtful | estimates on the same, to ascertain that the same were broadly in-line with the Corporation' historical default rates. We tested the effectiveness of controls over the (1) development of the methodology for the allowance for credit losses, including consideration of the current and estimated future |
| | debts at (ECL) Rs.5.95 lakhs. The Company considered current and anticipated future economic conditions relating to industries the Company deals with | economic conditions, (2) completeness an accuracy of information used in the estimation of probability of default, and (3) computation of the allowance for credit losses. |
| | and the areas where it operates, in calculating expected credit losses, the Company also considered credit reports and other related credit information for its customers to estimates the probability of | For a sample of customers we tested the inpudata such as credit reports and other credit relate information used in estimating the probability of default by comparing them to external and internat sources of information. |
| | default in future. The estimation of realisable debts involves significant management judgements. Since amount involved is material and significant management judgement, we consider this as one of the key audit matters. | We evaluated the incorporation of the applicable assumptions into the estimate of expected cred losses and tested the mathematical accuracy and computation of the allowances by using the same input data used by the Company. |
| 3 | Downfall of Turnover and incurring of heavy losses: | Our Audit procedures included and were no limited to the following. |
| | Drastic reduction in turnover of the Company and incurring heavy losses during the financial year 2023-24. | Reviewed the selling prices of the main product of the Company with that of the previous year rates to know the reason for low turnover. |

| . No. Key Au | dit Matter | Auditor's Response |
|-----------------------------------------------------------------------------------------------------------------------------------------------------------------------------------------------------------------------------------------------------------------------------------------------------------------------------------------------------------------------------------------------------------------------------------------------------------------------------------------------------------------------------------------------------------------------------------------------------------------------------------------------------------------------------------------------------------------------------------------------------------------------------------------------------------------------------------------------------------------------------------------------------------------------------------------------------------------------|-----------------------------------------------------------------------------------------------------------------------------------------------------------------------------------------------------------------------------------------------------------------------------------------------------------------------------------------------------------------------------------------------------------------------------------------------------------------------------------------------------------------------------------------------------------------------------------------------------------------------------------------------------------------------------------------------------------------------------------------------------------------------------------------------------------------------------------------------------------------------------------------------------------------------------------------------------------------------------------------|---------------------------------------------------------------------------------------------------------------------------------------------------------------------------------------------------------------------------------------------------------------------------------------------------------------------------------------------------------------------------------------------------------------------------------------------------------------------------------------------------------------------------------------------------------------------------------------------------------------------------------------------------------------------------------------------------------------------------------------------------------------------------------------------------------------------------------------------------------------------------------------------------------------------------------------------------------------------------------------------------------------|
| financial statements During the financial Company has inco Rs.333.93 Lakhs du the turnover of the The turnover of the reduced to Rs.1 Rs.2561.77 Lakhs i Management assert turnover is due to products produced cut-throat competit stated that consul- products reduced gl and as a result expo- industry has gone di the shelf life based Giant Companies of the domestic market to lack of export tra The retail buyers ut bargained for lower period. Both these reduction of turnover receivables of the O this situation, Com the bank credit bu financial cost for this activity during this finance cost the fib salaries, travelling etc., have not been production activity loss. Since it is felt by th situation is permane the Going Concern in the long run, the m to switch over to a started Ferro Alloys existence of the Co | a of the Company. (a) year 2023-24, the curred heavy loss of e to drastic reduction in Company. e Company has been 481.07 Lakhs from in the FY.2022-23. Its that the reduction of reduction in prices of by the Company due to on in the market. It is mption of pesticides obally in the recent past of trade of the pesticide products produced, the the Industry had dumped t with their material due de. illised this situation and prices and higher credit factors contributed in r and mounting of trade Company. As a result of pany could not lessen urden and reduce the s year even though Low year. In addition to the ted expenses like staff expenses, depreciation reduced despite of low and resulted in heavy e Management that the ent in nature and affects Status of the Company anagement has decided Iternative avenues and a business to save the | Reviewed the percentage of credit period allowed to the buyers and noted that it is 100% higher to that of credit period allowed by the bankers of the Company. Reviewed the trend of the industry by verifying online the turnovers and profitability of the Giant Companies of the industry and the medium sized Companies of the industry and noted that there was huge downfall in both turnover and profitability. Reviewed the minutes of the Board meetings and Committee meetings to observe the stage of alternative business efforts and noted that the activity has been commenced before the signing of the audit report after the balance sheet date. Assesed the competence of internal and external specialists involved in the process. Reviewed the alternative business disclosures made by the Board reports. Our procedures as mentioned above has proved the indication of downfall of pesticide industry in the country. |



Information other than the Financial Statements and Auditor's Report Thereon

The Company's management and Board of Directors are responsible for the preparation of the other information. The other information comprises the information included in the Management Discussion and Analysis, Board's Report including Annexures to Board's Report, Business Responsibility and sustainable Report, Corporate Governance and Shareholder's information, but does not include the consolidated financial statements and financial statements and our auditor's report thereon.

Our opinion on the financial statements does not cover the other information and we do not express any form of assurance conclusion thereon.

In connection with our audit of the financial statements, our responsibility is to read the other information and, in doing so, consider whether the other information is materially inconsistent with the financial statements, or our knowledge obtained during the course of our audit or otherwise appears to be materially misstated.

If, based on the work we have performed, we conclude that there is a material misstatement of this other information, we are required to report that fact. We have nothing to report in this regard.

Responsibility of Management and those charged with Governance for the Financial Statement

The Company's management and Board of Directors are responsible for the matters stated in section 134(5) of the Act with respect to the preparation of these financial statements that give a true and fair view of the financial position, financial performance, including other comprehensive income, changes in equity and cash flows of the Company in accordance with the Indian Accounting Standard ('Ind AS') and other accounting principle generally accepted in India, including Ind AS specified under section 133 of the Act. This responsibility also includes maintenance of adequate accounting records in accordance with the provisions of the Act for safeguarding the assets of the Company and for preventing and detecting frauds and other irregularities; selection and application of appropriate accounting policies; making judgements and estimates that are reasonable and prudent; and design, implementation and maintenance of adequate internal financial controls, that were operating effectively for ensuring the accuracy and completeness of the accounting records, relevant to the preparation and presentation of the financial statements that give a true and fair view and are free from material misstatement, whether due to fraud or error.

In preparing the financial statements, management is responsible for assessing the Company's ability to continue as a going concern, disclosing, as applicable, matters related to going concern and using the going concern basis of accounting unless management and Board of Directors either intends to liquidate the Company or to cease operations, or has no realistic alternative but to do so.

The Board of Directors of the Company are responsible for overseeing the Company's financial reporting process.

Auditor's Responsibility for the Audit of the Financial Statements

Our objectives are to obtain reasonable assurance about whether the financial statements as a whole are free from material misstatement, whether due to fraud or error, and to issue an auditor's report that includes our opinion. Reasonable assurance is a high level of assurance but is not a guarantee that an audit conducted in accordance with SAs will always detect a material misstatement when it exists. Misstatements can arise from fraud or error and are considered material if, individually or in the aggregate, they could reasonably be expected to influence the economic decisions of users taken on the basis of these financial statements.

As part of an audit in accordance with SAs, we exercise professional judgement and maintain professional skepticism throughout the audit. We also:

- * Identify and assess the risks of material misstatement of the financial statements, whether due to fraud or error, design and perform audit procedures responsive to those risks, and obtain audit evidence that is sufficient and appropriate to provide a basis for our opinion. The risk of not detecting a material misstatement resulting from fraud is higher than for one resulting from error, as fraud may involve collusion, forgery, intentional omissions, misrepresentations, or the override of internal controls.
- * Obtain an understanding of internal financial controls relevant to the audit in order to design audit procedures that are appropriate in the circumstances. Under section 143(3)(i) of the Act, we are also responsible for expressing our opinion on whether the Company has adequate internal financial controls with reference to financial statements in place and the operating effectiveness of such controls.
- * Evaluate the appropriateness of accounting policies used and reasonableness of accounting estimates and related disclosures made by management.
- * Conclude on the appropriateness of management's use of the going concern basis of accounting and, based on the audit evidence obtained, whether a material uncertainty exists related to events or conditions that may cast significant doubt on the Company's ability to continue as a going concern. If we conclude that a material uncertainty exists, we are required to draw attention in our auditor's report to the related disclosures in the financial statements or, if such disclosures are inadequate, to modify our opinion. Our conclusions are based on the audit evidence obtained up to the date of our Auditor's Report. However, future events or conditions may cause the Company to cease to continue as a going concern.
- * Evaluate the overall presentation, structure and content of the financial statements, including the disclosures, and whether the financial statements represent the underlying transactions and events in a manner that achieves fair presentation.

Materiality is the magnitude of misstatements in the Financial Statements that, individually or in aggregate, makes it probable that the economic decisions of a reasonably knowledgeable user of the Financial Statements may be influenced. We consider quantitative materiality and qualitative factors in (i) planning the scope of our audit work and in evaluating the results of our work; and (ii) to evaluate the effect of any identified misstatements in the Financial Statements.

We communicate with those charged with governance regarding, among other matters, the planned scope and timing of the audit and significant audit findings, including any significant deficiencies in internal control that we identify during our audit.

We also provide those charged with governance with a statement that we have complied with relevant ethical requirements regarding independence, and to communicate with them all relationships and other matters that may reasonably be thought to bear on our independence, and where applicable, related safeguards.

From the matters communicated with those charged with governance, we determine those matters that were of most significance in the audit of the financial statements of the current period and are therefore the key audit matters. We describe these matters in our auditor's report unless law or regulation precludes public disclosure about the matter or when, in extremely rare circumstances, we determine that a matter should not be communicated in our report because the adverse consequences of doing so would reasonably be expected to outweigh the public interest benefits of such communication.

Report on Other Legal and Regulatory Requirements

As required by the Companies (Auditor's Report) Order, 2020 ('the Order') issued by the Central Government of India in terms of sub-section (11) of section 143 of the Act, we give in 'Annexure-A' a statement on the matters specified in paragraphs 3 and 4 of the Order.



As required by section 143(3) of the Act, based on our audit we report that:

- a. We have sought and obtained all the information and explanations which to the best of our knowledge and belief were necessary for the purposes of our audit.
- b. In our opinion, proper books of account as required by law have been kept by the Company so far as it appears from our examination of those books.
- c. The Balance Sheet, the Statement of Profit and Loss including Other Comprehensive Income, the Statement of Changes in Equity and the Statement of Cash Flow dealt with by this Report are in agreement with the relevant books of account.
- d. In our opinion, the aforesaid financial statements comply with the Ind AS specified under section 133 of the Act.
- e. On the basis of the written representations received from the directors as on March 31, 2024 taken on record by the Board of Directors, none of the directors is disqualified as on March 31, 2024 from being appointed as a director in terms of section 164 (2) of the Act.
- f. With respect to the adequacy of the internal controls over financial reporting of the Company and the operating effectiveness of such controls, refer to our separate Report in 'Annexure-B'. Our report expresses an unmodified opinion on the adequacy and the operating effectiveness of the Company's internal financial controls with reference to Financial Statements.
- g. With respect to other matters to be included in the Auditors Report in accordance with requirements of section 197(6) of the Act, as amended:

In our opinion and to the best of our information and according to the explanation given to us, the remuneration paid by the Company to its directors during the year is within the limits prescribed as per the provisions of section 197 of the Act.

- h. With respect to the other matters to be included in the Auditor's Report in accordance with Rule 11 of the Companies (Audit and Auditors) Rules, 2014 (as amended), in our opinion and to the best of our information and according to the explanations given to us:
 - i. The Company has disclosed the impact of pending litigations on its financial position in its financial statements. Refer note.38 to the Financial Statements.
 - ii. The Company has made provision, as required under the applicable law or accounting standards, for material foreseeable losses, if any, on long-term contracts (including derivative contracts).
 - iii. There has been no delay in transferring amounts, required to be transferred, to the Investor Education and Protection Fund by the Company.
 - iv.
 - a. The Management has represented that, to the best of its knowledge and belief, no funds (which are material either individually or in the aggregate) have been advanced or loaned or invested (either from borrowed funds or share premium or any other sources or kind of funds) by the Company to or in any other person or entity, including foreign entity ("Intermediaries"), with the understanding, whether recorded in writing or otherwise, that the Intermediary shall, whether, directly or indirectly lend or invest in other persons or entities identified in any manner whatsoever by or on behalf of the Company ("Ultimate Beneficiaries") or provide any guarantee, security or the like on behalf of the Ultimate Beneficiaries;

- b. The Management has represented, that, to the best of its knowledge and belief, no funds (which are material either individually or in the aggregate) have been received by the Company from any person or entity, including foreign entity ("Funding Parties"), with the understanding, whether recorded in writing or otherwise, that the Company shall, whether, directly or indirectly, lend or invest in other persons or entities identified in any manner whatsoever by or on behalf of the Funding Party ("Ultimate Beneficiaries") or provide any guarantee, security or the like on behalf of the Ultimate Beneficiaries;
- c. Based on the audit procedures that have been considered reasonable and appropriate in the circumstances, nothing has come to our notice that has caused us to believe that the representations under sub-clause (i) and (ii) of Rule 11(e), as provided under (a) and (b) above, contain any material misstatement.
- v. No dividend is declared or paid during the year by the Company and accordingly, compliance with section 123 of the Act is not applicable to the Company.
- vi. The reporting under Rule 11(g) of the Companies (Audit and Auditors) Rules, 2014 is applicable from 1 April 2023.

Based on our examination which included test checks, the Company has used accounting software for maintaining its books of account, which have a feature of recording audit trail (edit log) facility and the same has operated throughout the year for all relevant transactions recorded in the respective software. Further, we did not come across any instance of the audit trail feature being tampered with.

For M/s. Yelamanchi & Associates Chartered Accountants Firm Regn. No. 000041S

Place : Hyderabad Date : 29th May 2024 Y. P. Rao Partner, M.No.25266 ICAI UDIN: 24025266BKEIYK7420



| | | Annexu to in paragraph 1 u port to the Members | ınder 'Re | | egal and Reg | gulatory Requi | irements' | section |
|------------------|--------------------------------------------------------------------------------------------------------------------------------------------------------------------------------------------------------------------------------------------------------------------------------------------------------------------------------------------------------------------------------------------------------------------------------------------------------------------------------------------------------------------------------------------------------|-----------------------------------------------------------------------------------------------------------------------------------------------|--------------------------------------------------------|--------------------------------------------------------------------------------------|----------------------------------------------------------------------|---------------------------------------------------------------------------------------------------------------|-------------------------------------------|--------------------------------------|
| | To the best of our information and according to the explanations provided to us by the Company and the books of account and records examined by us in the normal course of audit, we state that: | | | | | | | |
| i. In re | spe | ct of the Company's | property, | plant and equipm | ent, right-of-us | se assets and i | ntangible a | ssets: |
| (a) | (A) | The Company has situation of Property the register is under | y, Plant ar | nd Equipment and | | | | |
| | (B) | The Company has applicable to the Co | | | | sions of clause | e 3(i)(a)(B |) are not |
| (((| and opin and curr | Company has a reg right-of-use assets ion, the periodicity of the nature of its ass ent year were physic erial discrepancies w | so to cove f physical sets. Purs cally verifi | er all the assets verification is reas suant to the progra ed. According to | are verified or sonable having amme, applica the informatio | ver a period of regard to the s able portion of | three yea size of the fixed asse | rs, in our Company ts for the |
| , í | reco | ording to the informa ords of the Company, ements are held in th | the title d | eeds of immovabl | | | | |
| і (| recc (incl | ording to the informa ords of the Company luding right-of-use as d) is not applicable t | , the Con sets) and | npany has not rev intangible assets | valued any of during the yea | its Property, Pl r. Hence the rep | lant and E | quipment |
| ((| recc agai (Pro our | ording to the informa ords of the Company, inst the Company as a hibition) Act, 1988 (a commenting on whe ncial statements doe | there are tt 31 March s amende ther the C | no Proceeding has 2024 for holding a d in 2016) and rule Company has app | ave been initia ny benami pro es made there | ated during the perty under the E under, and there | year or are Benami Tra efore the qu | e pending nsactions uestion of |
| (a) ⁻ | freq The | inventories have bee uency of such verifica re were no material d ords. | ation is rea | asonable. The Con | npany has mai | intained proper | records of i | nventory. |
| r (f | (b) According to the information and explanations given to us and on the basis of our examination of the records of the Company, the Company has been sanctioned working capital limits in excess of five crore rupees, in aggregate, from banks on the basis of security of current assets. The Company has filed quarterly returns or statements with such banks, which are in agreement with the books of account other than those as set out below. The Company has not been sanctioned any working capital limit from the financial institutions. | | | | | | | ss of five pany has books of |
| | S. No. | Name of the Bank | working capital limits | Nature of current asset offered as security | Quarter ended | Value of Stock, Debtors & Creditors disclosed as per bank quarterly return/statement (CA - CL) | Amount as | / |
| | 1 | The Federal Bank Ltd. | 1,200.00 | Refer Note below | 30 th Jun, 2023 | 2,498.89 | 2,554.57 | (55.68) |
| | | The Federal Bank Ltd. | 1,140.00 | Refer Note below | 30 th Sep, 2023 | 2,308.66 | 2,398.11 | (89.45) |
| | | The Federal Bank Ltd. | 1,110.00 1,080.00 | Refer Note below Refer Note below | 31 st Dec, 2023 31 st Mar, 2024 | 2,322.75 2,300.46 | 2,493.59 | (170.84) |
| | 4 | The Federal Bank Ltd. | 1,000.00 | NEIGI NULE DEIOW | 51° Widi, 2024 | 2,300.40 | 2,398.33 | (97.87) |

Note on differences in values:

The Company has declared less values of stock, debtors and creditors to the bankers when compared to the values of books of accounts. As such there is no violation.

- iii. According, to the information and explanation given to us and on the basis of our examination of the records of the Company, the Company has not made investments in other companies and has not given any loans or advances in the nature of loans. Company also has not provided any security or corporate guarantees to any Companies, Firms, LLPs are any other parties. Hence furnishing of details relating to guarantees securities and loans etc., as required under this clause does not arise.
- iv. In our opinion and according to the information and explanation given to us, the Company has no transactions to be complied with the provisions of sections 185 and 186, the Company has not made any investment and given any loans as stated in those sections during the year under review.
- v. The Company has not accepted any deposits or amounts during the year as per provisions of section 73 or 76 of the Act and relevant rules framed thereunder. However, the Company has accepted some loans which are exempted under the relevant Deposit Rules. Accordingly, the clause 3 (v) of the Order are not applicable to the Company for the year under review.
- vi. The maintenance of cost records has not been specified by the Central Government under sub-section (1) of section 148 of the Companies Act, 2013 for the business activities carried out by the Company. Hence, reporting under clause (vi) of the order is not applicable to the Company.
- vii. In respect of statutory dues:
 - (a) According to the information and explanation given to us by the Company and records of the Company examined by us, the Company has generally been regular in depositing undisputed statutory dues, including Goods and Services Tax, Provident Fund, Employees' State Insurance, Income Tax, Sales Tax, Service Tax, Duty of Custom, Duty of Excise, Value Added Tax, Cess and other material statutory dues applicable to it with the appropriate authorities though there has been slight delays in few cases on some occasions.

There were no undisputed amounts payable in respect of Goods and Service tax, Provident Fund, Employees' State Insurance, Income Tax, Sales Tax, Service Tax, duty of Custom, duty of Excise, Value Added Tax, Cess and other material statutory dues in arrears as at March 31, 2024 for a period of more than six months from the date they became payable.

- (b) According to the information and explanation given to us and on the basis of our examination of the records of the Company, there were no dues with respect to statutory payments like Income tax, Sales tax, Goods and service tax, Customs duty, Execise duty, Value added tax, Cess and other dues that have not been deposited by the Company on account of any dispute.
- viii. There were no transactions relating to previously unrecorded income that have been surrendered or disclosed as income during the year in the tax assessment under the Income Tax Act, 1961 (43 of 1961).
 - (a) According to the information and explanation given to us by the Company and records of the Company examined by us, the Company has not defaulted in repayment of loans or other borrowings or in the payment of interest to any lender during the year. Accordingly, Clause 3(ix)(a) of the order is not applicable to the Company for the period under review.
 - (b) The Company has not been declared a willful defaulter by any bank or financial institution or government or any government authority.
 - (c) The Company has not obtained any term loans. Accordingly reporting under clause 3(ix)(c) of the Order is not applicable to the Company for the period under review.
 - (d) According to the information and explanation given to us by the Company and based on the procedures performed by us and on overall examination of Financial Statements of the Company, we report that no funds raised on short-term basis have been used for long-term purpose of the Company.



(e) The Company does not have any Subsidiary, Joint Venture or Associate Companies. As such commenting on the fund raised by the Company for the purpose of those entities does not arise (f) The Company has no Subsidiaries, Joint Ventures or Associate concerns on the books of the Company. As such raising of funds on pledge of the securities of those concerns does not arise. Hence nothing to comment. х. (a) The Company has not raised any money by way of initial public offer or further public offer (including debt instruments) during the year and hence reporting under clause 3(x)(a) of the Order does not arise. b) According to the information and explanation given to us and on the basis of our examination of the records of the Company, the Company has not made any preferential allotment or private placement of share or fully or partly convertible debentures during the year. Accordingly, provisions of clause 3(x)(b) of the Order are not applicable to the Company for the year under review. xi. (a) During the course of our examination of the books and records of the Company, carried out in accordance with the generally accepted auditing practices in India, and according to the information and explanations given to us, we have neither come across any instance of material fraud by the Company or on the Company, noticed or reported during the year, nor have we been informed of any such case by the Management. (b) During the course of our examination of the books and records of the Company, carried out in accordance with the generally accepted auditing practices in India, and according to the information and explanations given to us, a report under section 143(12) of the Act, in Form ADT-4, as prescribed under rule 13 of Companies (Audit and Auditors) Rules, 2014 was not required to be filed with the Central Government. Accordingly, the reporting under clause 3(xi)(b) of the Order does not arise (c) During the course of our examination of the books and records of the Company carried out in accordance with the generally accepted auditing practices in India, and according to the information and explanations given to us. The Company has not received any whistle blower complaints during the year. The Company is not a Nidhi Company as prescribed under section 406 of the Act and accordingly, xii. nothing to comment on this clause. In our opinion, and according to the information given to us, the Company is in compliance with xiii sections 177 and 188 of the Companies Act, 2013 with respect to applicable transactions with the related parties and the details of related party transactions have been disclosed in the financial statements as required by the applicable accounting standards. xiv (a) In our opinion and according to the information given to us, the Company has an adequate internal audit system commensurate with the size and the nature of its business. (b) We have considered the reports issued by the Internal Auditors of the Company till date for the period under audit. In our opinion during the year the Company has not entered into any non-cash transactions with its XV. Directors or persons connected with its directors and hence nothing to comment on this clause. xvi. (a) In our opinion, the Company is not required to be registered under section 45-IA of the Reserve Bank of India Act, 1934. Hence, reporting under clause 3(xvi)(a), (b) and (c) of the Order does not arise (b) In our opinion, there is no core investment Company within the Group (as defined in the Core Investment Companies (Reserve Bank) Directions, 2016) and accordingly reporting under clause 3(xvi)(d) of the Order does not arise.

- xvii. The Company has incurred cash losses of Rs.299.69 lakhs during the financial year 2023-24 and it has not incurred any cash loss for the financial year 2022-23.
- xviii. There has been no resignation of the statutory auditors of the Company during the year. As per the provisions of Rotation vide Sec.139 (2) earlier auditor retired and new auditor has been appointed after a gap of five years.
- xix. On the basis of the financial ratios, ageing and expected dates of realisation of financial assets and payment of financial liabilities, other information accompanying the financial statements and our knowledge of the Board of Directors and Management plans and based on our examination of the evidence supporting the assumptions, nothing has come to our attention, which causes us to believe that any material uncertainty exists as on the date of the audit report indicating that Company is not capable of meeting its liabilities existing at the date of balance sheet as and when they fall due within a period of one year from the balance sheet date. We, however, state that this is not an assurance as to the future viability of the Company. We further state that our reporting is based on the facts up to the date of the audit report and we neither give any guarantee nor any assurance that all liabilities falling due within a period of one year from the balance sheet date, will get discharged by the Company as and when they fall due.
- xx. According to the information and explanation given to us by the Company and on verification of records, the provisions of section 135 (Corporate Social Responsibility) of the Act are not applicable to the Company for the period under review.
- xxi. The reporting under clause 3(xxi) of the Order is not applicable in respect of audit of standalone financial statements as the Company is not having any subsidiary Company. Accordingly, no comment in respect of the said clause has been included in this report.

For M/s. Yelamanchi & Associates Chartered Accountants Firm Regn. No. 000041S

Place : Hyderabad Date : 29th May 2024 Y. P. Rao Partner, M.No.25266 ICAI UDIN: 24025266BKEIYK7420



Annexure-B to the Independent Auditor's Report

(Referred to in paragraph 1 under 'Report on Other Legal and Regulatory Requirements' section of our report to the Members of Phyto Chem (India) Limited of even date)

Report on the Internal Financial Controls under Clause (i) of Sub-section 3 of Section 143 of the Companies Act, 2013 ("the Act")

We have audited the internal financial controls with reference to financial statements of Phyto Chem (India) Limited ("the Company") as of 31 March 2024 in conjunction with our audit of the financial statements of the Company for the year ended on that date.

Management's Responsibility for Internal Financial Controls

The Company's management is responsible for establishing and maintaining internal financial controls based on the internal control with reference to financial statements criteria established by the Company considering the essential components of internal control stated in the Guidance Note on Audit of Internal Financial Controls Over Financial Reporting issued by the Institute of Chartered Accountants of India ("ICAI"). These responsibilities include the design, implementation and maintenance of adequate internal financial controls that were operating effectively for ensuring the Orderly and efficient conduct of its business, including adherence to the Company's policies, the safeguarding of its assets, the prevention and detection of frauds and errors, the accuracy and completeness of the accounting records, and the timely preparation of reliable financial information, as required under the Act.

Auditor's Responsibility

Our responsibility is to express an opinion on the Company's internal financial controls with reference to financial statements based on our audit. We conducted our audit in accordance with the Guidance Note and the Standards on Auditing, issued by ICAI and deemed to be prescribed under section 143(10) of the Act, to the extent applicable to an audit of internal financial controls, both applicable to an audit of Internal Financial Controls and, both issued by ICAI. Those Standards and the Guidance Note require that we comply with ethical requirements and plan and perform the audit to obtain reasonable assurance about whether adequate internal financial controls with reference to financial statements was established and maintained and if such controls operated effectively in all material respects.

Our audit involves performing procedures to obtain audit evidence about the adequacy of the internal financial control system with reference to financial statements and their operating effectiveness. Our audit of internal financial controls with reference to financial statements included obtaining an understanding of internal financial controls over to financial reporting, assessing the risk that a material weakness exists, and testing and evaluating the design and operating effectiveness of internal control based on the assessed risk. The procedures selected depend on the auditor's judgement, including the assessment of the risks of material misstatement of the financial statements, whether due to fraud or error.

We believe that the audit evidence we have obtained is sufficient and appropriate to provide a basis for our audit opinion on the Company's internal financial controls system over financial reporting.

Meaning of Internal Financial Controls with reference to Financial Statements

A Company's internal financial control with reference to financial statements is a process designed to provide reasonable assurance regarding the reliability of financial reporting and the preparation of financial statements for external purposes in accordance with generally accepted accounting principles. A Company's internal financial control with reference to financial statements includes those policies and procedures that (1) pertain to the maintenance of records that, in reasonable detail, accurately and fairly reflect the transactions and dispositions of the assets of the Company; (2) provide reasonable assurance that transactions are recorded as necessary to permit preparation of financial statements in accordance with generally accepted accounting principles, and that receipts and expenditures of the Company are being made only in accordance with authorisations of management and directors of the Company; and (3) provide reasonable assurance regarding prevention or timely detection of unauthorised acquisition, use, or disposition of the Company's assets that could have a material effect on the financial statements.

Inherent Limitations of Internal Financial Controls with reference to Financial Statements

Because of the inherent limitations of internal financial controls with reference to financial statements, including the possibility of collusion or improper management override of controls, material misstatements due to error or fraud may occur and not be detected. Also, projections of any evaluation of the internal financial controls with reference to financial statements to future periods are subject to the risk that the internal financial control with reference to financial statements may become inadequate because of changes in conditions, or that the degree of compliance with the policies or procedures may deteriorate.

Opinion

In our opinion, to the best of our information and according to the explanations given to us, the Company has, in all material respects, an adequate internal financial controls system over financial reporting and such internal financial controls over financial reporting were operating effectively as at March 31, 2024, based on the criteria for internal financial control over financial reporting established by the Company considering the essential components of internal control stated in the Guidance Note on Audit of Internal Financial Controls Over Financial Reporting issued by the ICAI.

For M/s. Yelamanchi & Associates

Chartered Accountants Firm Regn. No. 000041S

Place : Hyderabad Date : 29th May 2024 Y. P. Rao Partner, M.No.25266 ICAI UDIN: 24025266BKEIYK7420



| Balance sheet as at 31 st March 2024 (All amounts in Indian Rupees in lakhs, except share and p | ner share | data and whe | re otherwise stated | |
|--------------------------------------------------------------------------------------------------------------------|-----------|-----------------------------|--------------------------------|---------------------------------|
| Particulars | Note | | at 31 st March 2024 | |
| ASSETS | Note | NU. A5 6 | | AS at ST March 2025 |
| Non-current assets | | | | |
| (a) Property, plant and equipment | 3 | | 274.13 | 274.61 |
| (b) Capital work-in-progress | | | | |
| (c) Investment properties | | | - | - |
| (d) Intangible assets | | | - | - |
| (e) Financial assets | | | 0.04 | 0.04 |
| (i) Investments (ii) Loans | 4 5 | | 8.04 8.06 | 6.84 12.01 |
| (ii) Other financial assets | 5 | | 12.39 | 13.69 |
| (f) Deferred tax assets (net) | 7 | | 53.10 | 54.55 |
| (g) Other non-current assets | • | | - | - |
| Total non-current assets | | _ | 355.72 | 361.70 |
| Current assets | | | | |
| (a) Inventories | 8 | | 1,196.56 | 1,480.59 |
| (b) Financial assets | • | | 4 500 70 | 0.001.10 |
| (i) Trade receivables | 9 10 | | 1,568.76 16.33 | 2,021.16 |
| (ii) Cash and cash equivalents (iii) Other bank balances | 10 | | 10.33 | 6.59 |
| (iii) Other bank balances (iv) Loans and advances | | | - | - |
| (v) Other financial assets | | | - | - |
| (c) Current tax assets (net) | | | - | - |
| (d) Other current assets | 11 | _ | 33.13 | 132.26 |
| Total current assets | | - | 2,814.78 | |
| TOTALASSETS | | = | 3,170.50 | 4,002.30 |
| EQUITY AND LIABILITIES | | | | |
| Equity (a) Equity share capital | 12 | | 430.02 | 430.02 |
| (b) Other equity | 13 | | 305.95 | |
| Total equity | 10 | - | 735.97 | |
| Liabilities | | - | | k |
| Non-current liabilities | | | | |
| (a) Financial liabilities | | | | |
| (i) Borrowings | 14 | | 170.15 | 281.77 |
| (ii) Other financial liabilities(b) Provisions | 15 | | 117.79 | 129.04 |
| (c) Deferred tax liabilities (net) | | | | |
| (d) Other non-current liabilities | | | - | - |
| Total non-current liabilities | | - | 287.94 | 410.81 |
| Current liabilities | | - | | |
| (a) Financial liabilities | | | | |
| (i) Borrowings | 16 | | 1,648.63 | 1,664.94 |
| (ii) Trade payables | 17 | | 7 ^7 | |
| (A) dues of micro and medium enterprises(B) dues other than micro and medium enterprise | 202 | | 7.37 285.12 | 578.29 |
| (iii) Other financial liabilities | 000 | | 203.12 | 510.25 |
| (b) Other current liabilities | 18 | | 121.68 | 169.99 |
| (c) Provisions | 19 | | 83.79 | 105.96 |
| (d) Current tax liability | 20 | _ | - | 11.08 |
| Total current liabilities | | _ | 2,146.59 | 2,530.26 |
| | | - | 2,434.53 | 2,941.07 |
| TOTAL EQUITY AND LIABILITIES | 1 0 0 | = | 3,170.50 | 4,002.30 |
| Corporate information and summary of material accounting policies | 1 & 2 | | | |
| See accompanying notes form an integral part of the financial statements | 28-48 | | | |
| As per our report of even date attached | | For and or | n behalf of the Bo | ard of Directors |
| For M/s. Yelamanchi & Associates | | V Navadam | m 2 | |
| Chartered Accountants | | Y. Nayudam Managing Dire | | G. S. R. Anjaneyulu Director |
| Firm Regn.No.000041S | | DIN : 00377 | 721 | DIN : 01874325 |
| Y. P. Rao | | | | |
| Partner, M.No.25266 | | Pavansingh 1 | | B. Sambasiva Rao |
| UDIN: 24025266BKEIYK7420 | | Company See M.No: 569 | | Chief Financial Officer |
| Place : Hyderabad | | Place : Hyder | | |
| Date : 29 th May 2024 | | Date : 29th Ma | | |
| , | | | , | |

Statement of profit and loss for the year ended 31st March 2024 (All amounts in Indian Rupees in lakhs, except share and per share data and where otherwise stated)

| | Particulars | Note No. | Year ended 31 st March 2024 | Year ende 31 st March 20 | | | |
|------|-------------------------------------------------------------------------------------|-------------------------------------------------------------------------------------------|-------------------------------------------|----------------------------------------|--|--|--|
| I | Revenue from operations | 21 | 1,481.07 | 2,676.0 | | | |
| П | Other income | 22 | 231.89 | 15.8 | | | |
| ш | Total income (I+II) | | 1,712.96 | 2,691.8 | | | |
| IV | Expenses | | | | | | |
| | (a) Cost of materials consumed | 23 | 1,007.92 | 1,800.2 | | | |
| | (b) Changes in inventories of finished goods, land and work in progress | 24 | 292.43 | (8.03 | | | |
| | (c) Employee benefits expense | 25 | 280.27 | 323.1 | | | |
| | (d) Finance costs | 26 | 204.97 | 210.1 | | | |
| | (e) Depreciation and amortisation expense | 3 | 34.24 | 39.5 | | | |
| | (f) Other expense | 27 | 227.06 | 300.4 | | | |
| | Total expenses (IV) | | 2,046.89 | 2,665.4 | | | |
| v | Profit/ (loss) before exceptional items and tax (III - IV | /) | (333.93) | 26.4 | | | |
| VI | Exceptional items | | | | | | |
| VII | Profit/ (loss) before tax (V-VI) | | (333.93) | 26.4 | | | |
| viii | Tax expense | | | | | | |
| | (a) Current tax | | - | 11.0 | | | |
| | (b) Deferred tax | | (0.87) | (6.8 | | | |
| | (c) Earlier year tax adjustments | | - | | | | |
| | Total tax expense (VIII) | | (0.87) | 4.1 | | | |
| IX | Profit/ (loss) for the year after tax (VII - VIII) | | (333.06) | 22.2 | | | |
| х | Other comprehensive income | | | | | | |
| | A. Items not to be reclassified to profit or loss in subsequent periods: | | | | | | |
| | (a) Re-measurement of defined employee benefit pla | ans | 9.82 | 2.8 | | | |
| | (b) Fair valuation of investments | | 1.20 | (10.0) | | | |
| | (c) Change in fair value of FVOCI financial liabilities | 3 | (0.90) | (1.1 | | | |
| | (d) Deferred tax relating to items that not to be recla | assified | | | | | |
| | to profit and loss in subsequent period | | (2.32) | 1.9 | | | |
| | Other comprehensive income/(loss) for the year | | 7.80 | (6.4 | | | |
| XI | Total comprehensive income for the period (IX+X) | (325.26) | 15. | | | | |
| XII | Earnings per equity share | | | | | | |
| | Basic and diluted | | (7.75) | 0.5 | | | |
| Corp | orate information and summary of material accounting policies | 1 & 2 | | | | | |
| See | accompanying notes form an integral part of the financial statements | 28-48 | | | | | |
| As | per our report of even date attached | For and on behalf of the Board of Directors | | Directors | | | |
| Cha | M/s. Yelamanchi & Associates artered Accountants n Regn.No.000041S | Y. Nayudamma G. S. R. Anjane Managing Director Director DIN : 00377721 DIN : 018743 | | Director | | | |
| Par | 2. Rao tner, M.No.25266 IN: 24025266BKEIYK7420 | Pavansingh Th Company Secr M.No: 5692 | etary Chief | ambasiva Rao Financial Officer | | | |



| urticulars | | Year Ended 31 st March 2024 | Year Ended 31 st March 2023 | |
|---------------------------------------------------------------------------------|-------------------|-------------------------------------------|-------------------------------------------|--|
| A Cash flows from operating activities | | | | |
| Net profit before tax and extra-ordinary items: | | (333.93) | 26.43 | |
| Add: Non cash expenditure: | | | | |
| Depreciation expense | | 34.24 | 39.51 | |
| Less: Non cash incomes | | - | - | |
| Less: Income from financing or investing activities: | | | | |
| Dividend income | | (15.16) | (0.11) | |
| Profit on sale of fixed assets (vehicles) | | (8.28) | (3.33) | |
| Interest income received | | (0.92) | - | |
| Add: Expenditures of financing or investing activities: | | () | | |
| Interest expenses | | 204.97 | 210.11 | |
| Operating profit before working capital changes | | (119.08) | 272.61 | |
| djustments for changes in working capital | | · · · · / | | |
| Add: Increase in current liabilities | | - | 92.23 | |
| Add: Decrease in current assets | | 835.57 | (211.75) | |
| Less: Decrease in current liabilities | | (383.68) | (= , 0) | |
| Less: Increase in current assets | | - | - | |
| ash generated from operating activities | | 332.81 | 153.09 | |
| Less: Income tax paid | | 0.87 | (4.19) | |
| Cash flow before extraordinary items | | 333.68 | 148.90 | |
| Add/(less): extraordinary items | | - | | |
| Other comprehensive income | | 7.80 | (6.46) | |
| Net cash flow from operating activities (A) | | 341.48 | 142.44 | |
| 3. Cash flows from investing activities | | 0-11 - 10 | 172.94 | |
| Purchase of fixed assets | | (34.05) | (0.87) | |
| Dividend received on chit contributions | | 15.16 | (0.87) | |
| Interest income received | | 0.92 | 0.11 | |
| Profit on sale of fixed assets (vehicles) | | 8.28 | 3.33 | |
| Proceeds from sale of securities | | 0.20 | 10.08 | |
| Increase in securities | | (1.20) | 10.00 | |
| Repayment of advances or loans from third parties etc. | | (1.20) 5.54 | - 7.97 | |
| Net cash flow from investing activities (B) | | | 20.62 | |
| C. Cash flows from financing activities | | (5.35) | 20.02 | |
| Proceeds from long-term borrowings | | (111.62) | | |
| Repayment of long term borrowings | | (111.02) | 42.32 | |
| Repayment of long term borrowings Increase in deferred tax assets | | - | | |
| Decrease in deferred tax assets | | - | (8.80) | |
| | | 1.46 | - | |
| Proceeds from other financial liabilities | | - (11.06) | 6.35 | |
| Repayment of other financial liabilities | | (11.26) | - | |
| Interest paid | | (204.97) | (210.11) | |
| Net cash flow from financing activities (C) | | (326.39) | (170.24) | |
| let increase/(decrease) in cash and cash equivalents (A+B+C) | | 9.74 | (7.18) | |
| dd: Opening cash and cash equivalents | | 6.59 | 13.77 | |
| Closing cash and cash equivalents | | 16.33 | 6.59 | |
| ote: The cash flow statement has been prepared under the Indirect method as set | | | | |
| s per our report of even date attached | For and on beh | alf of the Board o | f Directors | |
| or M/s. Yelamanchi & Associates | Y. Nayudamma | G. S | 6. R. Anjaneyulu | |
| hartered Accountants | Managing Director | | Director | |
| irm Regn.No.000041S | DIN : 00377721 | П | IN: 01874325 | |

Y. P. Rao Partner, M.No.25266 UDIN: 24025266BKEIYK7420 Place : Hyderabad Date : 29th May 2024

DIN : 00377721 Pavansingh Thakur Company Secretary M.No: 56920 Place : Hyderabad Date : 29th May 2024

B. Sambasiva Rao Chief Financial Officer

| Equity share capital | | | | | | | | | |
|------------------------------------------------------------------------------------------|-----------------------------------------------------------------------------------|----------------------------------|----------------------------------------------------------------------------|----------------------|-----------------------------------------------------------------------|---------------------------------------------|---------------------------------------|--------------------|--|
| Balance at the beginning of the reporting period i.e. 01st April 2023 | Changes in equity share capital during the year | | | ire | Balance at the end of the reporting period i.e. 31st March 2024 | | | | |
| 430.02 | | | - | | | 430.02 | 2 | | |
| Other equity - Reserves & su | rplus | / other o | compreh | ensive ir | ncome | | | | |
| Particulars | Capital reserve | Securities premium reserve | General reserve | Retained earnings | Equity instruments through OCI | | Debt instruments through OCI | Total | |
| Balance at the beginning of the reporting period i.e 1 st April 2022 | • | - | 360.11 | 250.48 | 4.83 | - | - | 615.42 | |
| Profit for the year | - | - | - | 22.24 | - | - | - | 22.24 | |
| Total comprehensive income for the year | 1 | - | - | - | (6.45) | - | - | (6.45 | |
| Transfer to/(from) retained earnings | - | - | - | - | - | - | - | | |
| Dividend paid on equity shares | - | - | - | - | - | - | - | | |
| Tax on dividend paid on equity shares | 1 | - | - | - | - | - | - | | |
| Balance at the end of the reporting period i.e 31 st March 2023 | - | - | 360.11 | 272.72 | (1.62) | - | - | 631.2′ | |
| Balance at the beginning of the reporting period i.e 1 st April 2023 | - | - | 360.11 | 272.72 | (1.62) | - | - | 631.2 [,] | |
| Profit for the year | - | - | - | (333.06) | - | - | - | (333.06 | |
| Total comprehensive income for the year | - | - | - | - | 7.80 | - | - | 7.80 | |
| Transfer to/(from) retained earnings | - | - | - | - | - | - | - | | |
| Dividend paid on equity shares | - | - | - | - | - | - | - | | |
| Tax on dividend paid on equity shares | - | - | - | - | - | - | - | | |
| Balance at the end of the reporting period i.e 31st March 2024 | - | - | 360.11 | (60.34) | 6.18 | - | - | 305.9 | |
| As per our report of even date at | tached | | F | or and or | h behalf of | the Board | d of Dire | ctors | |
| For M/s. Yelamanchi & Associates Chartered Accountants Firm Regn.No.000041S | Y. NayudammaG. S. R. AnjaneyManaging DirectorDirectorDIN : 00377721DIN : 01874325 | | | | | or | | | |
| Y. P. Rao Partner, M.No.25266 UDIN: 24025266BKEIYK7420 Place : Hyderabad | | | Pavansingh Thakur Company Secretary M.No: 56920 Place : Hyderabad | | | B. Sambasiva Rao Chief Financial Officer | | | |

58



Notes forming part of financial statements for the year ended 31st March 2024

(All amounts in Indian Rupees in lakhs, except share and per share data and where otherwise stated)

Note1: Corporate information:

Phyto Chem (India) Limited (" the Company ") was incorporated on 11th January 1989 having its registered office at # Survey No. 628, Temple Street, Bonthapally - 502 313, Gummadidala Mandal, Sangareddy District, Telangana State, India. It is incorporated under the Companies Act as limited Company and is limited by shares. The shares of the Company are listed on the Bombay Stock Exchange Limited, Mumbai.

The Company is engaged in manufacturing of pesticides.

The financial statements were approved for issue by the Board of Directors on 29th May 2024.

Note 2: Material accounting policies:

2.1 Statement of compliance:

The financial statements have been prepared in accordance with the Indian Accounting Standards (referred to as "Ind AS") prescribed under section 133 of the Companies Act, 2013 read with the Companies (Indian Accounting Standards) Rules as amended from time to time and other relevant provisions of the Act and presentation requirements of Division II of Schedule III of Companies Act, 2013.

2.2 Basis of preparation of financial statements:

The financial statements have been prepared on historical cost convention with the exception of certain assets and liabilities that are required to be carried at fair value by Ind AS.

Fair value is the price that would be received to sell an asset or paid to transfer a liability in an orderly transaction between market participants at the measurement date.

The Financial Statements have been prepared on historical cost convention on accrual basis of accounting except for certain financial instruments that are measured at fair value. GAAPs of Indian Accounting Standards as specified in Section 133 of the Act read together with Rule 4 of Companies (Indian Accounting Standard) Amendment Rules, 2016 to the extent applicable, pronouncements of regulatory bodies applicable to the Company and other provisions of the Act. Accounting Policies have been consistently applied except where a newly issued Indian Accounting Standards is initially adopted or revision to existing Indian Accounting Standards requires a change in the accounting policy hitherto in use. Management evaluates all recently issued or revised Indian Accounting Accounting Standards on an on-going basis.

The material accounting policy information related to preparation of the standalone financial statements have been discussed in the respective notes.

2.3 Basis of measurement:

All assets and liabilities are classified into current and non-current based on the operating cycle of twelve months or based on the criteria of realisation/ settlement within twelve months period from the reporting balance sheet date.

Assets: An asset is classified as current when it satisfies any of the following criteria:

- a. It is expected to be realized in, or is intended for sale or consumption in, the Company's normal operating cycle;
- b. It is held primarily for the purpose of being traded;
- c. It is expected to be realized within twelve months after the reporting date; or
- d. It is cash or cash equivalent unless it is restricted from being exchanged or used to settle a liability for at least twelve months after the reporting date.

Liabilities: A liability is classified as current when it satisfies any of the following criteria:

- a. It is expected to be settled in the Company's normal operating cycle;
- b. It is held primarily for the purpose of being traded;

Notes forming part of financial statements for the year ended 31st March 2024 (All amounts in Indian Rupees in lakhs, except share and per share data and where otherwise stated) Material accounting policies (Contd...)

c. It is due to be settled within twelve months after the reporting date; or

d. The Company does not have an unconditional right to defer settlement of the liability for at least twelve months after the reporting date. Terms of a liability that could, at the option of the counterparty, result in its settlement by the issue of equity instruments do not affect its classification.

Current assets/ liabilities include the current portion of non-current assets/ liabilities respectively.

All other assets/ liabilities are classified as non-current. Deferred tax assets and liabilities are always disclosed as non-current.

2.4 Operating cycle:

Operating cycle is the time between the acquisition of assets for processing and their in cash and cash equivalents. The Company has ascertained its operating cycle as twelve months for the purpose of current/ non-current classification of assets and liabilities.

2.5 Accounting estimates:

The preparation of the financial statements, in conformity with the recognition and measurement principles of Ind AS, requires the management to make estimates and assumptions that affect the reported amounts of assets and liabilities and disclosure of contingent liabilities as at the date of financial statements and the results of operation during the reported period. Although these estimates are based upon management's best knowledge of current events and actions, actual results could differ from these estimates which are recognized in the period in which they are determined.

The estimates and underlying assumptions are reviewed on an ongoing basis. Revisions to the accounting estimates are recognized in the period in which the estimates is revised if the revision effects only that period or in the period of the revision and future periods in the revision effects both current and future periods.

- a. Depreciation and amortization: Depreciation and amortization is based on Schedule II to the Companies Act, 2013, which describes useful lives of property, plant and equipment and intangible assets.
- **b.** Provisions and contingencies: Provisions and contingencies are based on the Management's best estimate of the liabilities based on the facts known at the balance sheet date.
- c. Fair valuation: Fair value is the price that would be received to sell an asset or paid to transfer a liability in an orderly transaction between market participants at the measurement date, regardless of whether that price is directly observable or estimated using another valuation technique. In estimating the fair value of an asset or a liability, the Company takes into account the characteristics of the asset or liability if market participants would take those characteristics into account when pricing the asset or liability at the measurement date.

In addition, for financial reporting purposes, fair value measurements are categorized into Level 1, 2 or 3 based on the degree to which the inputs to the fair value measurements are observable and the significance of the inputs to the fair value measurement in its entirety, which are described as follows: Level 1: Inputs are quoted prices (unadjusted) in active markets for identical assets or liabilities that the entity can access at the measurement date; Level 2: Inputs are inputs, other than quoted prices included within Level 1, that are observable for the asset or liability, either directly or indirectly; and Level 3: Inputs are unobservable inputs for the asset or liability. For assets and liabilities that are recognized in the Financial Statements on a recurring basis, the Company determines whether transfers have occurred between levels in the hierarchy by reassessing categorization (based on the lowest level input that is significant to the fair



Notes forming part of financial statements for the year ended 31st March 2024 (All amounts in Indian Rupees in lakhs, except share and per share data and where otherwise stated) Material accounting policies (Contd...)

value measurement as a whole) at the end of each reporting period.

At each reporting date, the Company analyses the movements in the values of assets and liabilities which are required to be re-measured or reassessed in line with the Company's Accounting Policies. For this analysis, the Company verifies the major inputs applied in the latest valuation by agreeing the information in the valuation computation to contracts and other relevant documents. For the purpose of fair value disclosures, the Company has determined classes of assets and liabilities on the basis of the nature, characteristics and risks of the asset or liability and the level of the fair value hierarchy as explained above.

2.6 Critical accounting judgements and key source of estimation uncertainty operating cycle:

In the application of the Company's accounting policies, the management of the Company are required to make judgments, estimates and assumptions about the carrying amounts of the assets and liabilities that are not readily apparent from other sources. The estimates and associated assumptions are based on historical experience and other factors that are considered to be relevant. Actual results may differ from these estimates. The estimates and underlying assumptions are reviewed on an ongoing basis. Revisions to the accounting estimates are recognized in the period in which the estimates is revised if the revision effects only that period or in the period of the revision and future periods in the revision effects both current and future periods. The following are the areas of estimation uncertainty and critical judgements that the management has made in the process of applying the Company's accounting policies and that have the most significant effects on the amounts recognized in the financial statements.

2.7 Provisions, contingent liabilities, contingent assets and onerous contracts:

Provisions:

Provisions are recognized when the Company has a present obligation (legal or constructive) as a result of a past event and it is probable that the outflow of resources embodying economic benefits will be required to settled the obligation in respect of which reliable estimate can be made of the amount of the obligation. When the Company expects some or all of a provision to be reimbursed, the expense relating to provision presented in the statement of profit & loss is net of any reimbursement.

If the effect of the time value of money is material, provisions are disclosed using a current pre tax rate that reflects, when appropriate, the risk specific to the liability. When discounting is used, the increase in the provision due to the passage of time is recognized as finance cost.

Contingent liability is disclosed in the notes in case of:

There is a possible obligation arising from past events, the existence of which will be confirmed only by the occurrence or non- occurrence of one or more uncertain future events not wholly within the control of the Company.

A present obligation arising from past event, when it is not probable that as outflow of resources will be required to settle the obligation.

A present obligation arises from the past event, when no reliable estimate is possible.

A present obligation arises from the past event, unless the probability of outflow are remote. Commitments include the amount of purchase order (net of advances) issued to parties for completion of assets.

Provisions, contingent liabilities, contingent assets and commitments are reviewed at each balance sheet date.

Notes forming part of financial statements for the year ended 31st **March 2024** (All amounts in Indian Rupees in lakhs, except share and per share data and where otherwise stated)

Material accounting policies (Contd...)

Onerous contracts:

A provision for onerous contracts is measured at the present value of the lower expected cost of terminating the contract and the expected cost of continuing with the contract. Before a provision is established, the Company recognizes the impairment on the assets with the contract.

Contingent assets:

Contingent assets are not recognized in the Standalone financial statements.

2.8 Useful lives of depreciable assets:

Management reviews the useful lives of depreciable assets at each reporting. As at March 31, 2024 management assessed that the useful lives represent the expected utility of the assets to the Company.

Further, there is no significant change in the useful lives as compared to previous year.

2.9 Functional and presentation currency:

These financial statements are presented in Indian rupees, which is also the functional currency of the Company. All financial information presented in Indian rupees.

Foreign currencies:

In preparing the financial statements of the Company transactions in currencies other than the entity's functional currency (foreign curriencies) are recognised at the rates of exchange prevailing at the dates of transactions. At the end of each reporting period, monetary items denominated in foreign curriencies are retranslated at the rates prevailing at that date. Non-Monetray items carried at fair value that are denominated in foreign currencies are retranslated at the rates prevailing at the date when fair value was determined. Non-monetary items that are measured in terms of historical cost in a foreign currency are not retranslated.

For the purpose of presenting these financial statements, the assets and liabilities of the Company's foreign operations are translated into currency units using exchange rates prevailing at the end of each reporting period.

2.10 Property, plant and equipment:

Recognition and measurement:

Property, Plant and Equipment are stated at cost of acquisition or construction less accumulated depreciation and impairment loss, if any. Cost includes expenditures that are directly attributable to the acquisition of the asset i.e., freight, duties and taxes applicable and other expenses related to acquisition and installation. The cost of self-constructed assets includes the cost of materials and other costs directly attributable to bringing the asset to a working condition for its intended use. Borrowing costs that are directly attributable to the construction or production of a qualifying asset are capitalized as part of the cost of that asset. When parts of an item of property, plant and equipment have different useful lives, they are accounted for as separate items (major components) of property, plant and equipment.

Gains and losses upon disposal of an item of property, plant and equipment are determined by comparing the proceeds from disposal with the carrying amount of property, plant and equipment and are recognized net within in the statement of profit and loss.

The cost of replacing part of an item of property, plant and equipment is recognized in the carrying amount of the item if it is probable that the future economic benefits embodied within the part will flow to the Company and its cost can be measured reliably. The costs of repairs and maintenance are recognized in the statement of profit and loss as incurred.



Notes forming part of financial statements for the year ended 31st March 2024 (All amounts in Indian Rupees in lakhs, except share and per share data and where otherwise stated)

Material accounting policies (Contd...)

Items of property, plant and equipment acquired through exchange of non-monetary assets are measured at fair value, unless the exchange transaction lacks commercial substance or the fair value of either the asset received or asset given up is not reliably measurable, in which case the asset exchanged is recorded at the carrying amount of the asset given up. Property, Plant and Equipment which are not ready for inteded use as on the date of balance sheet are disclosed as "Capital Work-in-Progress". Intangible assets with finite useful lives that are acquired separately are carried at cost less accumulated amortisation and accumulated impairment losses.

Intangible assets acquired separately:

Intangible assets with finite useful lives that are acuired separately are carried at cost less accumulated amortisation and accumulated impairement losses. Amortisation is recognised on a straight line basis over their estimated useful lives. The estimated useful life and amortisation method are reviewed at the end of each reporting period, with the effect of any changes in estimate being accounted for on a prospective basis. Intangible assets with indefinite useful lives that are acquired separately are carried at cost less accumulated impairement losses.

Depreciation:

Depreciation is recognized in the statement of profit and loss on Straight Line basis over the estimated useful lives of property, plant and equipment based on Schedule - II to the Companies Act, 2013 ("Schedule"), which prescribes the useful lives for various classes of tangible assets. For assets acquired or disposed off during the year, depreciation is provided on pro rata basis. Land is not depreciated. Depreciation methods, useful lives and residual values are reviewed at the end of each reporting period with the effect of any changes in estimated useful lives residual values and impairment loss, if any, and are accounted for on a prospective basis.

Impairement of tangible and intangible assets other than goodwill:

At the end of each reporting period, the Company reviews that carrying amounts of its tangible and intangible assets to determine whether there is any indication that those assets have suffered an impairment loss. If any such indication exists, the recoverable amount of the asset is estimated in order to determine the extent of the impairement loss (if any). When it is not possible to estimate the recoverable amount of an individual asset, the Company estimates the recoverable amount of the cash-generating unit to which the asset belongs. When a reasonable and consistent basis of allocation can be identified, corporate asssets are also allocated to individual cash-generating units, or otherwise they are allocated to the smallest Company of cash-generating units for which a reasonable and consistent allocation basis can be identified.

Intangible assets with indefinite useful lives and intangible assets not yet available for use are tested for impairement at least annually, and whenever there is an indication that the asset may be impaired.

Recoverable amount is the higher of fair value less costs of disposal and value in use. In assessing value in use, the estimated future cashflows are discounted to their present value using a pre tax discount rate that reflects current market assessments of the time value of the money and the risks specific to the asset for which the estimates of future cash flows have not been adjusted.

If the recoverable amount of an asset (or cash-generating unit) is estimated to be less than its carrying amount, the carrying amount of the asset (or cash-generating unit) is reduced to its recoverable amount. An impairement loss is recognised immediately in profit or loss.

When an imparment loss subsequently reverses, the carrying amount of the asset (or a cash generating unit) is increased to the revised estimate of its recoverable amount, but so that the

Notes forming part of financial statements for the year ended 31st March 2024 (All amounts in Indian Rupees in lakhs, except share and per share data and where otherwise stated) Material accounting policies (Contd...)

increased carrying amount does not exceed the carrying amount that would have been determined had no impairment loss been recognised for the asset (or cash-generating unit) in prior years. A reversal of an impairement loss is recognised immediately in profit or loss.

2.11 Leases:

At the inception of the contract the Company determines whether the Contract is a Lease or Lease arrangement. A Contract is, or contains, a Lease if the Contract conveys the right to control the use of an identified asset for a period of time in exchange for consideration.

The Company recognises right of use asset representing its right to use the underlying asset for the Lease commencement date.

The Company assesses whether a contract contains a lease, at inception of a contract. A contract is, or contains, a lease if the contract conveys the right to control the use of an identified asset for a period of time in exchange for consideration. To assess whether a contract conveys the right to control the use of an identified asset, the Company assesses whether: (i) the contract involves the use of an identified asset (ii) the Company has substantially all of the economic benefits from use of the asset through the period of the lease and (iii) the Company has the right to direct the use of the asset. The Company uses significant judgement in assessing the lease term (including anticipated renewals) and the applicable discount rate. The determination of whether an arrangement is (or contains) a lease is based on the substance of the arrangement at the inception of the lease. The arrangement is, or contains, a lease if fulfilment of the arrangement is dependent on the use of a specific asset or assets and the arrangement conveys a right to use the asset or assets, even if that right is not explicitly specified in an arrangement. Right of use asset is depreciated using staight line method over useful life of right of asset.

The Company measures the Lease liability at the present value of Lease payments that are not paid at the commencement date of Lease. The Lease payments are discounted using the Interest rate implicit in the Lease, if that cannot be readily determined the Company uses Incremental borrowing rate.

Right of use asset is depreciated using staight line method over useful life of right of asset. The Company has elected not to apply in Ind As 116 to short term leases of all assets that have a lease term of 12 months or less and leases for which the undelying asset is of no value. The lease payments in such cases associated with these Leases are recognised as expenses on a straight line basis over the lease term.

Lease liability and ROU asset have been separately presented in the Balance Sheet and lease payments have been classified as financing cash flows wherever applicable.

2.12 Financial instruments:

A financial instrument is any contract that gives rise to a financial asset of one entity and a financial liability or equity instrument of another entity.

A. Financial assets:

i. Initial recognition:

In the case of financial assets, not recorded at fair value through profit or loss (FVPL), financial assets are recognized initially at fair value plus transaction costs that are directly attributable to the acquisition of the financial asset. Purchases or Sales of financial assets that require delivery of assets within a time frame established by regulation or convention in the market place (regular way trades) are recognized on the trade date, i.e., the date that the Company commits to purchase or sell the asset.



Notes forming part of financial statements for the year ended 31st March 2024 (All amounts in Indian Rupees in lakhs, except share and per share data and where otherwise stated) Material accounting policies (Contd...)

ii. Subsequent measurement:

For purposes of subsequent measurement, financial assets are classified in the following categories:

a. Financial assets at amortized cost:

Financial assets are subsequently measured at amortized cost if these financial assets are held within a business model with an objective to hold these assets in order to collect contractual cash flows and the contractual terms of the financial asset give rise on specified dates to cash flows that are solely payments of principal and interest on the principal amount outstanding. Interest income from these financial assets is included in finance income using the effective interest rate ("EIR") method. Impairment gains or losses arising on these assets are recognized in the Statement of Profit and Loss.

b. Financial assets measured at fair value:

Financial assets are measured at fair value through OCI if these financial assets are held within a business model with an objective to hold these assets in order to collect contractual cash flows or to sell these financial assets and the contractual terms of the financial asset give rise on specified dates to cash flows that are solely payments of principal and interest on the principal amount outstanding. Movements in the carrying amount are taken through OCI, except for the recognition of impairment gains or losses, interest revenue and foreign exchange gains and losses which are recognized in the Statement of Profit and Loss. Investment in Equity Instruments are designated as Financial Assets measured at fair value through OCI and Investments in Mutual Funds are designated as Financial Assets measured at fair value through statement of Profit and Loss on date of transition.

c. Impairment of financial assets:

In accordance with Ind AS 109, expected credit loss (ECL) model for measurement and recognition of impairment loss on the trade receivables or any contractual right to receive cash or another financial asset that result from transactions that are within the scope of Ind AS 18. As Company trade receivables are realized within normal credit period adopted by the Company, hence the financial assets are not impaired.

d. De-recognition of financial assets:

The Company de-recognizes a financial asset only when the contractual rights to the cash flows from the asset expire, or it transfers the financial asset and substantially all risks and rewards of ownership of the asset to another entity. If the Company neither transfers nor retains substantially all the risks and rewards of ownership and continues to control the transferred asset, the Company recognizes its retained interest in the assets and an associated liability for amounts it may have to pay. If the Company retains substantially all the risks and rewards of ownership and continues to recognize the financial asset and also recognizes a collateralized borrowing for the proceeds received.

e. Other financial assets:

In respect of its other financial assets, the Company assesses if the credit risk on those financial assets has increased significantly since initial recognition. If the credit risk has not increased significantly since initial recognition, the Company measures the loss allowance at an amount equal to 12-month expected credit losses, else at an amount equal to the lifetime expected credit losses.

Notes forming part of financial statements for the year ended 31st March 2024 (*All amounts in Indian Rupees in lakhs, except share and per share data and where otherwise stated*) Material accounting policies (Contd...)

B. Financial liabilities:

Financial liabilities and equity instruments issued by the Company are classified according to the substance of the contractual arrangements entered into and the definitions of a financial liability and an equity instrument.

i. Initial recognition:

Financial liabilities are classified, at initial recognition, as financial liabilities at FVPL, loans and borrowings and payables as appropriate. All financial liabilities are recognized initially at fair value and in the case of loans and borrowings and payables, net of directly attributable transaction costs. Fees of recurring nature are directly recognised in the statement of profit and loss as finance cost.

ii. Subsequent measurement:

The measurement of financial liabilities depends on their classification, as described below:

a. Financial liabilities at FVPL:

Financial liabilities at FVPL include financial liabilities held for trading and financial liabilities designated upon initial recognition as at FVPL. Financial liabilities are classified as held for trading if they are incurred for the purpose of repurchasing in the near term. Gains or Losses on liabilities held for trading are recognised in the Statement of Profit and Loss.

iii. De-recognition of financial liabilities:

Financial liabilities are de-recognised when the obligation specified in the contract is discharged, cancelled or expired. When an existing financial liability is replaced by another from the same lender on substantially different terms, or the terms of an existing liability are substantially modified, such an exchange or modification is treated as de-recognition of the original liability and recognition of a new liability. The difference in the respective carrying amounts is recognized in the Statement of Profit and Loss.

Impairment of non-financial assets:

Intangible assets and property, plant and equipment are evaluated for recoverability whenever events or changes in circumstances indicate that their carrying amounts may not be recoverable. For the purpose of impairment testing, the recoverable amount (i.e. the higher of the fair value less cost to sell and the value-in-use) is determined on an individual asset basis unless the asset does not generate cash flows that are largely independent of those from other assets. In such cases, the recoverable amount is determined for the Cash Generated Units (CGU) to which the asset belongs. If such assets are considered to be impaired, the impairment to be recognized in the statement of profit and loss is measured by the amount by which the carrying value of the assets exceeds the estimated recoverable amount of the asset. An impairment loss is reversed in the statement of profit and loss if there has been a change in the estimates used to determine the recoverable amount. The carrying amount of the asset is increased to its revised recoverable amount, provided that this amount does not exceed the carrying amount that would have been determined (net of any accumulated amortization or depreciation) had no impairment loss been recognized for the asset in prior years.

2.13 Cash and cash equivalents:

Cash and Bank balances comprise of cash balance in hand, in current accounts with banks and Bank Fixed Deposits with maturity of 3 months or less than 3 months. Balances with banks



Notes forming part of financial statements for the year ended 31st March 2024

(All amounts in Indian Rupees in lakhs, except share and per share data and where otherwise stated) Material accounting policies (Contd...)

earmarked for a purpose (like dividends) are shown seperately.

Cash flow Statement:

Cash flows are reported using the indirect method, where by profit before tax is adjusted for the effects of transactions of a non-cash nature, any deferrals or accruals of past or future operating cash receipts or payment and items of income or expenses associated with investing or fianancing cash flows. The cash flows from operating, investing and financing activities of the Company are segregated.

2.14 Employee benefits:

Short term employee benefits:

Short-term employee benefits are expensed as the related service is provided. A liability is recognised for the amount expected to be paid if the Company has a present legal or constructive obligation to pay this amount as a result of past service provided by the employee and the obligation can be estimated reliably.

Defined contribution plan:

The Company's contributions to defined contribution plans are charged to the statement of profit and loss as and when the services are received from the employees.

For defined benefit retirement benefit plans, the cost of providing benefits is determined using the projected unit credit method, with acturial valuations being carried out at the end of each annual reporting period. Remeasurement, comprising acturial gains and losses,the effect of the changes to the asset ceiling (if applicable) and the return on plan assets (excluding interest), is reflected immediately in the statement of financial position with a charge or credit recognised in other comprehensive income in the period in which they occur.

Defined contribution benefits:

The Company has an obligation towards gratuity, a defined benefit plan covering eligible employees. The plan provides for lump sum payment on retirement, death while in employment or on seperation.

2.15 Borrowing cost:

Borrowing costs are charged to the Statement of Profit and Loss except in cases where the borrowings are directly attributable to the acquisition. Construction or production of qualifying assets which are assets that necessarily take a substantial period of time to get ready for their inteneded use or sale, are added to the cost of tose assets, until such time as the assets are substantially ready for their intended use or sale.

2.16 Government grants:

Ind AS 20 gives an option to present the grants related to assets, including nonmonetary grants at fair value in the balance sheet either by setting up the grant as deferred income or by deducting the grant in arriving at the carrying amount of the asset. Accordingly Sales Tax Deferment amount payable to Department has been considered as Government Grant and considered the interest expenses and amortization benefit in Profit and Loss Account and Balance Sheet.

2.17 Estimates and assumptions:

The preparation of the Company's financial statements requires management to make judgements, estimates and assumptions that effect the reported amounts of revenues, expenses, assets and liabilities, and the accompanying disclosures, and the disclosure of contingent liabilities.

Uncertainty about these assumptions and estimates could result in outcomes that require a material adjustment to the carrying amount of assets or liabilities affected in future periods.

Notes forming part of financial statements for the year ended 31st March 2024

(All amounts in Indian Rupees in lakhs, except share and per share data and where otherwise stated) Material accounting policies (Contd...)

2.18 Revenue recognition:

Revenue from contracts with customers which establishes a comprehensive framework for determining whether, how much and when revenue is to be recognised.

Revenue is measured at the fair value of the consideration received or receivable and is recognised when it is probable that the economic benefits associated with the transaction will flow to the Company and the amount of income can be measured reliably. Revenue is net of returns and is reduced for rebates, trade discounts, refunds and any other taxes collected on behalf of government such as GST etc.

Sale of goods:

Revenue from sale of goods is recognised when a promise in a customer contract (performance obligation) has been satisfied by transferring control over the promised goods to the customer. Control is usually transferred upon shipment, delivery to, upon receipt of goods by the customer, in accordance with the delivery and acceptance terms agreed with the customers. The amount of revenue to be recognised is based on the consideration expected to be received in exchange for goods, net of trade discounts, volume discounts, sales returns and any taxes or duties collected on behalf of the government which are levied on sales such as sales tax, value added tax, goods and services tax, etc., where applicable. Invoices are payable within contractually agreed credit period. Any additional amounts based on terms of agreement entered into with customers, is recognised in the period when the collectability becomes probable and a reliable measure of the same is vailable.

Sale of services:

Revenue from rendering of services is recognised by measuring the progress towards complete satisfaction of performance obligations at the reporting period and there are no unfulfilled obligations.

Other income:

Other income includes Dividend, Interest, Profit/ (Loss) on sale of Investments, Commission, Professional and Technical Services and other miscellaneous receipts if any. Dividend income from investments is recognized when the Company's right to receive payment has been established (provided that it is probable that the economic benefits will flow to the Company and the amount of income can be measured reliably). Interest income from a financial asset is recognized when it is probable that the economic benefits will flow to the Company and the amount of income can be measured reliably. Interest income is accrued on time proportionate basis, by reference to the principle outstanding and at the effective interest rate applicable. Commission income is recognised when the economic benefits associated with the transaction will flow to the entity or the amount of revenue can be measured reliably.

When the transaction involving the rendering of services is estimated reliably, revenue associated with the transaction shall be recognised by reference to the stage of completion of the transaction at the end of the reporting period. The outcome of the transactions can be estimated reliably when all the following conditions are satisfied: (a) the amount of revenue can be measured reliably; (b) it is probable that the economic benefits associated with the transaction will flow to the entity; (c) the stage of completion of the transaction at the end of the reporting period can be measured reliably; and (d) the costs incurred for the transaction and the costs to complete the transaction can be measured reliably.

2.19 Income tax:

Current tax:

Current income tax is recognised based on the estimated tax liability computed after considering the tax effect under new tax regime u/s 115 BAA opted by the Company and taking credit for



Notes forming part of financial statements for the year ended 31st March 2024 (All amounts in Indian Rupees in lakhs, except share and per share data and where otherwise stated)

Material accounting policies (Contd...)

allowances and exemptions in accordance with the Income Tax Act, 1961. Current income tax assets and liabilities are measured at the amount expected to be recovered from or paid to the taxation authorities. The tax rates and tax laws used to compute the amount are those that are enacted or substantively enacted, at the reporting date.

Deferred tax:

Deferred tax is determined by applying the Balance Sheet approach. Deferred tax is recognised on temporary differences between the carrying amounts of assets and liabilities in the financial statements and the corresponding tax bases used in the computation of taxable profit. Deferred tax liabilities are generally recognised for all taxable temporary differences. Deferred tax assets are generally recognised for all deductible temporary differences to the extent that it is probable that taxable profits will be available aginst which those deductible temporary differences can be utilised. Such deferred tax assets and liabilities are not recognised if the temporary difference arises from the initial recognition (other than in a business combination) of assets and liabilities in a transaction that effects neither the taxable profit nor the accounting profit. Deferred tax assets and liabilities. Current tax assets and tax liabilities are offset where the entity has a legally enforceable right to offset and intends either to settle on a net basis, or to realise the asset and settle the liability simultaneously.

2.20 Earnings per share:

The Company presents basic and diluted earnings per share ("EPS") data for its ordinary shares. Basic earnings per share are computed by dividing the net profit after tax by the weighted average number of equity shares outstanding during the period. Diluted earnings per share is computed by dividing the profit after tax by the weighted average number of equity shares considered for deriving basic earnings per share and also the weighted average number of equity shares that could have been issued upon conversion of all dilutive potential equity shares.

2.21 Inventories:

Inventories are valued at lower of cost, determined on "Weighted average" basis and net realisable value. Costs incurred in bringing each product to its present location and condition are accounted for as follows:

Raw materials, packing materials, stores, spares and consumables: cost includes cost of purchase and other costs incurred in bringing the inventories to their present location and condition. Finished goods and work-in-progress: cost includes direct materials, labour and a proportion of manufacturing overheads based on the normal operating capacity, but excludes borrowing costs. Stock-in-trade: cost includes cost of purchase and other costs incurred in bringing the inventories to their present location and condition.

Net realisable value is the estimated selling price in the ordinary course of business, less estimated costs of completion and the estimated costs necessary to make the sale. The net realisable value of work-in-progress is determined with reference to the selling prices of related finished products. Raw materials, components and other supplies held for use in the production of finished products are not written down below cost except in cases where material prices have declined and it is estimated that the cost of the finished products will exceed their net realisable value. The comparison of cost and net realisable value is made on an item-by-item basis.

2.22 Trade receivables:

A receivable is recognised if an amount of consideration that is unconditional (i.e. only the passage of time is required before payment of the consideration is due). The Management has established a

Notes forming part of financial statements for the year ended 31st March 2024

(All amounts in Indian Rupees in lakhs, except share and per share data and where otherwise stated) Material accounting policies (Contd...)

credit policy under which each new customer is analysed individually for credit worthiness before the Company's standard payment terms ranging from the date of invoice to 180 days are offered. Terms of payment for sale of services are ranging from on presentation of bill to 180 days.

In respect of trade receivables, the Company applies the simplified approach of Ind AS 109 'Financial Instruments', which requires measurement of loss allowance at an amount equal to lifetime expected credit losses. Lifetime expected credit losses are the expected credit losses that result from all possible default events over the expected life of a financial instrument.

2.23 Trade and other payables:

These amounts represent liabilities for goods and services provided to the Company prior to the end of the financial year which are unpaid. The amounts are unsecured and are presented as current liabilities unless payment is not due within twelve months after the reporting period. They are recognized initially at fair value and subsequently measured at amortized cost using the effective interest method.

2.24 Fair value of investments:

The Company has invested in the equity instruments of various companies. However, the percentage of shareholding of the Company in such investee companies is very low and hence, it has not been provided with future projections including projected profit and loss account by those investee companies. Hence, the valuation exercise carried out by the Company with the help of available historical annual reports and other information in the public domain.

2.25 New standards and interpretations not yet adopted:

Ministry of Corporate Affairs ("MCA") notifies new standard or amendments to the existing standards under Companies (Indian Accounting Standards) Rules as issued from time to time. For the year ended March 31, 2024, MCA has not notified any new standards or amendments to the existing standards applicable to the Company.

2.26 Segment accounting and reporting:

The chief operational decision maker monitors the operating results of its business segments separately for the purpose of making decisions about resource allocation and performance assessment. Segment performance is evaluated based on profit and loss and is measured consistently with profit and loss in the standalone financial statements.

Operating segments are reported in a manner consistent with the internal reporting provided to the chief operating decision maker (CODM).

The accounting policies adopted for segment reporting are in line with the accounting policies adopted for preparing and presenting the Standalone Financial Statements of the Company as a whole. In addition, the following specific accounting policies have been followed for segment reporting:**Segment revenue includes sales and other income directly identifiable with / allocable to the segment including inter segment transfers. Inter segment transfers are accounted for based on the transaction price agreed to between the segments which is at cost in case of transfer of Company's intermediate and final products and estimated realisable value in case of by-products.

**Revenue, expenses, assets and liabilities are identified to segments on the basis of their relationship to the operating activities of the segment. Revenue, expenses, assets and liabilities which relate to the Company as a whole and are not allocable to segments on direct and/or on a reasonable basis, have been disclosed as "Unallocable".

2.27 Assets (or disposal group) held for sale and discontinued operation:

Assets (or disposal group) are classified as held for sale if their carrying amounts will be recovered principally through a sale transaction rather than through continuing use and a sale is considered



Notes forming part of financial statements for the year ended 31st March 2024 (All amounts in Indian Rupees in lakhs, except share and per share data and where otherwise stated) Material accounting policies (Contd...) highly probable. Assets held for sale are measured at the lower of their carrying amount and the fair value less costs to sell. An impairment loss is recognized for any initial or subsequent write-down of the asset (or disposal group) to fair value less costs to sell. A gain is recognized for any subsequent increases in fair value less costs to sell of an asset (or disposal group), but not in excess of any cumulative impairment loss previously recognized. A gain or loss not previously recognized by the date of the sale of the non-current asset (or disposal group) is recognized at the date of de-recognition. Assets (including those that are part of a disposal group) are not depreciated or amortised while they are classified as held for sale. Interest and other expenses attributable to the liabilities of a disposal group classified as held for sale continue to be recognised. Assets classified as held for sale and the assets of a disposal group classified as held for sale are presented separately from the other assets in the balance sheet. The liabilities of a disposal group classified as held for sale are presented separately from other liabilities in the balance sheet. Represent as separate major line of business or geographical area of operations, • Is part of a single co-ordinated plan to dispose of a separate major line of business or geographical area of operations. Discontinued operations are excluded from the results of continuing operations and are presented as profit or loss before/ after tax from discontinued operations in the statement of profit and loss.

| Note 3: Property, plant and equipment - Tangible assets | nt - Tangil | ble assets | 5 | Note 3: Property, plant and equipment - Tangible assets | | | | |
|----------------------------------------------------------------------------------------------|---------------|---------------|---------------------------|---------------------------------------------------------|-----------|---------------------|-----------------------|-----------|
| Particulars | Land | Buildings | Plant and machinary | Plant and Furniture machinary and fixtures | Vehicles | Office equipment | Other fixed assets | Total |
| Closing gross carrying amount as at 31st March 2022 (at cost) | 7.31 | 304.16 | 195.57 | 16.09 | 101.59 | 14.66 | 33.51 | 672.89 |
| Additions | | 1 | 0.68 | 1 | ı | 0.19 | 1 | 0.87 |
| Disposals | 1 | - | 1 | - | 7.64 | 1 | 1 | 7.64 |
| Closing gross carrying amount | 7 34 | 91 VUE | 10E 7E | 16.00 | 03 0F | 14 85 | 33 E1 | 666 17 |
| | | - | 1.66 | - | 32.01 | 0.38 | | 34.05 |
| Disposals | - | I | 1 | 1 | 24.40 | ' | 1 | 24.40 |
| Closing gross carrying amount | | | | | | | | |
| as at 31 st March 2024 (at cost) | 7.31 | 304.16 | 197.91 | 16.09 | 101.56 | 15.23 | 33.51 | 675.77 |
| Accumulated depreciation | | | | | | | | |
| Closing accumulated depreciation | | 27 077 | CC 077 | | 65 50 | 07 67 | 37.00 | 7 E O E 4 |
| Denreciation charge during the year | | 9.43 | 12 73 | 1 72 | 12.98 | 1 28 | 23.40 | 39.50 |
| Disposals | I | | | | 7.64 | | 1 | 7.64 |
| Closing accumulated depreciation | | | | | | | | |
| as at 31 st March 2023 | | 127.90 | 132.06 | 15.92 | 71.03 | 13.77 | 30.82 | 391.50 |
| Depreciation charge during the year | | 9.44 | 12.84 | 0.17 | 10.70 | 0.75 | 0.34 | 34.24 |
| Disposals | I | I | I | I | 24.10 | ı | 1 | 24.10 |
| Closing accumulated depreciation | | | | | | | | |
| as at 31st March 2024 | 1 | 137.34 | 144.90 | 16.09 | 57.63 | 14.52 | 31.16 | 401.64 |
| Net carrying value as at 31 st March 2023 | 7.31 | 176.26 | 64.19 | 0.17 | 22.92 | 1.08 | 2.69 | 274.61 |
| Net carrying value as at 31 st March | | | | | | | | |
| 2024 | 7.31 | 166.82 | 53.01 | • | 43.93 | 0.71 | 2.35 | 274.13 |
| Note: (a) All the titles of the immovable proporties are held in the name of the Company. | held in the n | ame of the Cc | ompany. Iifa of accate | ae nar Schadi | C atthe C | or aciaco Ac | | |



| varticulars A. Investments carried at fair value through other comprehens | | As at | As at |
|------------------------------------------------------------------------------|--------------------|------------|-----------------------------|
| . Investments carried at fair value through other comprehens | 31 st M | arch 2024 | 31 st March 202 |
| • | sive in | come | |
| (I) Investments in equity instruments | | | |
| i. Quoted and fully paid | | | |
| a. Investments in other companies | | | |
| Anjani Portland Cement Ltd. | | 6.24 | 5.31 |
| 3,700 (March 31, 2023: 3,700) equity shares of Rs.10/- each | | | |
| Alok Industries Ltd. | | 0.26 | 0.12 |
| 1,000 (March 31, 2023: 1,000) equity shares of Rs.10/- each | | | |
| Ginni Filaments Ltd. | | 0.30 | 0.17 |
| 1,000 (March 31, 2023: 1,000) equity shares of Rs.10/- each | | | |
| Silver Line Technologies Ltd. | | 0.003 | 0.003 |
| 120 (March 31, 2023: 120) equity shares of Rs.10/- each | | | |
| Computech International Ltd. | | 0.08 | 0.08 |
| 5,000 (March 31, 2023: 5,000) equity shares of Rs.10/- each | | | |
| Next Animation Media Ltd. | | 0.001 | 0.001 |
| 48 (March 31, 2023: 48) equity shares of Rs.10/- each | | | |
| Total equity investments (quoted and fully paid) (i) |) | 6.89 | 5.69 |
| ii. Unquoted and fully paid | | | |
| a. Investments in other companies (trade investme | nts) | | |
| Jeedimetla Effluent Treatment Ltd. | | 0.50 | 0.50 |
| 500 (March 31, 2023: 500) equity shares of Rs.10/- each | | | |
| Total equity investments (unquoted and fully paid) (ii) |) | 0.50 | 0.50 |
| Total equity investments (A.I.i+A.I.ii) | | 7.39 | 6.19 |
| 8. Investments carried at carrying cost | | | |
| (I) Investments in government securities | | | |
| i. Unquoted and fully paid | | | |
| National saving certificates | | 0.65 | 0.65 |
| Total investments in government securities (B) | | 0.65 | 0.65 |
| otal non-current investments (A+B) | | 8.04 | 6.84 |
| aggregare amount of quoted investments and market value the | hereof | | 5.69 |
| aggregare amount of unquoted investments | | 1.15 | 1.15 |
| aggregare amount of impairment in the value of Investments | | - | - |
| lote 5: Loans | | | |
| articulars | | As at | As at |
| | 31 st M | larch 2024 | 31 st March 2023 |
| dvances to employees | | 8.06 | 12.01 |
| otal | | 8.06 | 12.01 |
| lote 6: Other non-current financial assets | | | |
| articulars | | As atAs at | |
| | 31 st M | larch 2024 | 31 st March 2023 |
| Security deposits | | 11.69 | 13.69 |
| Other advances | | 0.70 | - |
| otal | | 12.39 | 13.69 |

| Note 7: Deferred tax assets (net) | | |
|-----------------------------------------------------------------------------------------------------------------------------------------------------------------------------------------------------------------------------------------------------------------------------------------------------------------------------------------------------------------------------------------------------------------------------------------------------------------------|-------------------------------------------------------------------------------------------------------------------------------------------------------------------|-----------------------------------------------------------------------------------------------------------------|
| Particulars | As at 31⁵t March 2024 | As at 31 st March 202 |
| The balances comprises temporary differences attributable to: | | |
| Deferred tax assets: | | |
| Others | 59.24 | 53.09 |
| Other comprehensive income | (2.52) | 1.66 |
| Less: | | |
| Deferred tax liabilities: | | |
| Other comprehensive income | (0.20) | (0.26) |
| Property, plant and equipment | 3.82 | 0.46 |
| Net deferred tax assets | 53.10 | 54.55 |
| Reconciliation of net deferred tax assets | | |
| Particulars | As at | As at |
| | 31 st March 2024 | 31 st March 202 |
| Opening balance at the beginning of the year | 54.55 | 45.75 |
| Recognised in statement of profit and loss during the year | 0.87 | 6.89 |
| Recongnised in other comprehensive income during the year | (2.32) | 1.91 |
| Closing balance as at the end of the year | 53.10 | 54.55 |
| Note 8: Inventories | | |
| Prticulars | As at | As at |
| | 31 st March 2024 | 31 st March 202 |
| Raw materials | 451.76 | 436.24 |
| Finished goods | 571.59 | 864.02 |
| Packing materials | 173.21 | 180.33 |
| Total | 1,196.56 | 1,480.59 |
| | of each on wat weathach | |
| | | |
| (a) Raw materials, packing materials and plots are valued at lower | | ourrod in bringing |
| <u>Valuation:</u> (a) Raw materials, packing materials and plots are valued at lower (b) Finished goods and stock-in-trade are valued at cost of converse the inventories to their present location and condition or net received to be inventories to their present location. | sion and other costs ir | |
| (a) Raw materials, packing materials and plots are valued at lower (b) Finished goods and stock-in-trade are valued at cost of convers the inventories to their present location and condition or net real | sion and other costs ir alisable value whicheve | er is lower. |
| (a) Raw materials, packing materials and plots are valued at lower (b) Finished goods and stock-in-trade are valued at cost of convers the inventories to their present location and condition or net reat(c) cost includes cost of purchase and other costs incurred in bring | sion and other costs ir alisable value whicheve | er is lower. |
| (a) Raw materials, packing materials and plots are valued at lower (b) Finished goods and stock-in-trade are valued at cost of converse the inventories to their present location and condition or net read (c) cost includes cost of purchase and other costs incurred in bring location and condition. | sion and other costs ir alisable value whicheve | er is lower. |
| (a) Raw materials, packing materials and plots are valued at lower (b) Finished goods and stock-in-trade are valued at cost of converse the inventories to their present location and condition or net real (c) cost includes cost of purchase and other costs incurred in bring location and condition. Note 9: Trade receivables | sion and other costs ir alisable value whicheve ging the inventories to | er is lower. their present |
| (a) Raw materials, packing materials and plots are valued at lower (b) Finished goods and stock-in-trade are valued at cost of converse the inventories to their present location and condition or net read (c) cost includes cost of purchase and other costs incurred in bring location and condition. Note 9: Trade receivables | sion and other costs ir alisable value whicheve ging the inventories to As at | er is lower. their present As at |
| (a) Raw materials, packing materials and plots are valued at lower (b) Finished goods and stock-in-trade are valued at cost of converse the inventories to their present location and condition or net read (c) cost includes cost of purchase and other costs incurred in bring location and condition. Note 9: Trade receivables | sion and other costs ir alisable value whicheve ging the inventories to | er is lower. their present As at |
| (a) Raw materials, packing materials and plots are valued at lower of the inventories to their present location and condition or net real (c) cost includes cost of purchase and other costs incurred in bring location and condition. Note 9: Trade receivables Particulars Unsecured and considered good | sion and other costs ir alisable value whicheve ging the inventories to As at 31st March 2024 | er is lower. their present As at 31 st March 202 |
| (a) Raw materials, packing materials and plots are valued at lower of the inventories to their present location and condition or net real location and condition. Note 9: Trade receivables Particulars Unsecured and considered good Related parties (refer note no.30) | sion and other costs ir alisable value whicheve ging the inventories to As at 31 st March 2024 149.98 | er is lower. their present As at 31 st March 202 111.98 |
| (a) Raw materials, packing materials and plots are valued at lower of the inventories to their present location and condition or net read (c) cost includes cost of purchase and other costs incurred in bring location and condition. Note 9: Trade receivables Particulars Unsecured and considered good Related parties (refer note no.30) Others | sion and other costs ir alisable value whicheve ging the inventories to As at 31st March 2024 | er is lower. their present As at 31 st March 202 |
| (a) Raw materials, packing materials and plots are valued at lower (b) Finished goods and stock-in-trade are valued at cost of converse the inventories to their present location and condition or net read (c) cost includes cost of purchase and other costs incurred in bring location and condition. Note 9: Trade receivables Particulars Unsecured and considered good Related parties (refer note no.30) | sion and other costs ir alisable value whicheve ging the inventories to As at 31 st March 2024 149.98 1,424.73 | er is lower. their present As at 31 st March 202 111.98 1,918.42 |
| (a) Raw materials, packing materials and plots are valued at lower of the inventories to their present location and condition or net real location and condition. Note 9: Trade receivables Particulars Unsecured and considered good Related parties (refer note no.30) Others Unsecured and considered doubtful | sion and other costs ir alisable value whicheve ging the inventories to As at 31 st March 2024 149.98 1,424.73 - - 1,574.71 | er is lower. their present As at 31st March 202 111.98 1,918.42 2,030.40 |
| (a) Raw materials, packing materials and plots are valued at lower (b) Finished goods and stock-in-trade are valued at cost of converse the inventories to their present location and condition or net read (c) cost includes cost of purchase and other costs incurred in bring location and condition. Note 9: Trade receivables Particulars Unsecured and considered good Related parties (refer note no.30) Others | sion and other costs ir alisable value whicheve ging the inventories to As at 31 st March 2024 149.98 1,424.73 | er is lower. their present As at 31 st March 202 111.98 1,918.42 |

(a) The average credit period on sales is 180 days.

(b) No trade or other receivables are due from directors or other officers of the Company.

The Company had used a practical expedient by computing the expected credit loss allowance for trade receivables based on provisional matrix. The provision matrix takes into account historical credit loss experience and adjusted for forward looking information. The expected credit loss allowances is based on ageing of the days receivables.



| Note 9: Trade receivables | (Contd) | | | | | |
|-------------------------------------------------------------------------------------|------------------------------|------------------------------------|------------------|--------------------------------------|------------------|-----------------------------------|
| Trade receivables ageing | schedule | | | | | |
| Additional information on trade receivables | | g for following pe | riods from di | ue date of paym | ent as on balanc | e sheet date |
| 31 st March 2024 | Less than | 6 months | 1 to 2 | 2 to 3 | More than | |
| | 6 months | to 1 year | years | years | 3 years | Total |
| Undisputed trade receivables | 610 57 | 216.24 | 140.07 | 120.01 | 470.67 | 1560 76 |
| considered good Total trade receivables | 610.57 610.57 | 216.24 216.24 | 142.27 142.27 | 129.01 129.01 | 470.67 470.67 | 1568.76 1568.76 |
| 31 st March 2023 | Less than | 6 months | 142.27 1 to 2 | 2 to 3 | More than | 1300.70 |
| 51° Walch 2025 | 6 months | to 1 year | years | vears | 3 years | Total |
| Undisputed trade receivables considered good | 995.04 | 387.62 | 156.73 | 83.64 | 398.13 | 2,021.16 |
| Total trade receivables | 995.04 | 387.62 | 156.73 | 83.64 | 398.13 | 2,021.16 |
| late 10: Cash and each a | quivalanta | | | | | |
| lote 10: Cash and cash e | quivaients | | A_ | at 24st Marah 2 | 0.24 Ac at 2 | 1st March 200 |
| Particulars Balances with banks in curr | ont account | <u></u> | AS | at 31 st March 2 15.04 | 024 AS at 3 | 1 st March 202 1.95 |
| Cash on hand | ent accounts | 5 | | 15.04 | | 4.64 |
| otal | | | | 16.33 | | 6.59 |
| lote 11: Other current as | sets | | | | | |
| Particulars | | | As a | at 31 st March 20 |)24 As at 31 | st March 202 |
| Insecured, considered goo | d | | | - | | - |
| Advances and other cap | oital advance | es: | | | | |
| Advance for raw ma | | | | 12.08 | | 80.18 |
| GST input credit rece | | | | 9.75 | | 5.99 |
| Income tax receivable Deposits and other a | | | | 0.56 10.74 | | 0.65 45.44 |
| otal | luvances | | | 33.13 | 1 | 32.26 |
| Note 12: Equity share cap | ital | | | 00.10 | | 02.20 |
| Particulars | llai | | A | at 31 st March 20 | 124 Ac at 24 | st March 202 |
| | 14 - 1 | | A5 6 | | JZ4 AS di SI | |
| a) Authorised share cap 2,45,00,000 equity share (1,35,00,000 equity share | es of Rs.10/- | each March 2023) | | 2,450.00 | 1,3 | 50.00 |
| b) Issued: 43,00,200 equity shares (43,00,200 equity shares | | | _ | 430.02 | 4 | 30.02 |
| c) Subscribed and fully 43,00,200 equity shares (43,00,200 equity shares) | of Rs.10/- e | each Aarch 2023) | - | 430.02 | 4 | 30.02 |
| Total | | , | - | 430.02 | 4 | 30.02 |
| lotes: | | | _ | | | |
| a) Reconciliation of the num | ber of equity s | shares outstand | • | 1.0.1.01.11. | | |
| Particulars | | | As a | at 31 st March 20 | | |
| At the beginning of the y | | | | 4,300,200 | 4,30 | 0,200 |
| Add: Issued during the Less: Cancelled during | | | | Nil Nil | | Nil Nil |
| At the end of the year | - | | - | 4,300,200 | 4 30 | 0,200 |
| b) Terms/ rights attache | | charoc | - | 7,000,200 | 4,50 | |
| The Company has one of is entitled to one vote per shares will be entitled to | lass of equit share held. | y shares having In the event of | liquidation o | f the Company | , the sharehol | ders of equit |

Notes to financial statements for the year ended 31st March 2024

(All amounts in Indian Rupees in lakhs, except share and per share data and where otherwise stated) Note 12: Equity share capital (Contd...)

(c) Details of shareholders holding more than 5% of aggregate shares in the Company

| Particulars | As at 31 st | March 2024 | As at 31 st | March 2023 |
|------------------|------------------------|--------------|------------------------|--------------|
| | No.of Shares | % of Holding | No.of Shares | % of Holding |
| Mr. Y. Nayudamma | 338,306 | 7.87 | 338,306 | 7.87 |
| Total | 338,306 | 7.87 | 338,306 | 7.87 |

(d) Details of equity shares of Rs. 10/- each, as held by promoters as at 31^{st} March 2024

| SI. | Name of the Draw star | At the beginni | ng of the year | At the end | of the year | % change |
|-----|-----------------------------|----------------|-------------------|---------------|-------------------|--------------------|
| No. | Name of the Promoter | No. of shares | % of Total shares | No. of shares | % of Total shares | during the year |
| 1 | Mr. Y. Nayudamma | 338,306 | 7.87 | 338,306 | 7.87 | No Chang |
| 2 | Mrs. U. Ramadevi | 162,400 | 3.78 | 162,400 | 3.78 | No Chang |
| 3 | Dr. P. Sreemannarayana | 125,100 | 2.91 | 125,100 | 2.91 | No Chang |
| 4 | Mr. Y. Janakiramaiah | 97,372 | 2.26 | 97,372 | 2.26 | No Chang |
| 5 | Dr. Y. Venkateswarlu | 95,000 | 2.21 | 95,000 | 2.21 | No Chang |
| 6 | Mrs. P. Akkamma | 84,400 | 1.96 | 84,400 | 1.96 | No Chang |
| 7 | Mrs. M. Nagendram | 75,800 | 1.76 | 75,800 | 1.76 | No Chang |
| 8 | Mr. P. Nagaraja | 70,500 | 1.64 | 70,500 | 1.64 | No Chang |
| 9 | Mr. Y. Prabhakara Rao | 65,200 | 1.52 | 65,200 | 1.52 | No Chang |
| 10 | Mr. P. Anjaneyulu | 64,400 | 1.50 | 64,400 | 1.50 | No Chang |
| 11 | Mrs. Y. Lakshmi Prasanna | 55,078 | 1.28 | 55,078 | 1.28 | No Chang |
| 12 | Mrs. A. Ranga Kumari | 46,000 | 1.07 | 46,000 | 1.07 | No Chang |
| 13 | Mrs. T. Rajanee Devi | 40,500 | 0.94 | 40,500 | 0.94 | No Chang |
| 14 | Mrs. J. Anjana Devi | 39,700 | 0.92 | 39,700 | 0.92 | No Chan |
| 15 | Mrs.K. Subhashini | 32,700 | 0.76 | 32,700 | 0.76 | No Chan |
| 16 | Mr. Y. Sreemannarayana | 102,011 | 2.37 | 102,011 | 2.37 | No Chan |
| 17 | Mrs. M. Sreelakshmi Bhavani | 32,500 | 0.76 | 32,500 | 0.76 | No Chan |
| 18 | Mrs. P. Umadevi | 31,000 | 0.72 | 31,000 | 0.72 | No Chan |
| 19 | Mrs. Y. Nirmala Devi | 30,000 | 0.70 | 30,000 | 0.70 | No Chan |
| 20 | Mr. K. R. Choudary | 26,300 | 0.61 | 26,300 | 0.61 | No Chan |
| 21 | Mr. K. Srinivasa Rao | 20,094 | 0.47 | 20,094 | 0.47 | No Chan |
| 22 | Mrs. K. Lakshmi Devi | 18,300 | 0.43 | 18,300 | 0.43 | No Chan |
| 23 | Mr. Y. Anil Choudary | 17,600 | 0.41 | 17,600 | 0.41 | No Chan |
| 24 | Mr. Y. Venkateswarlu | 14,400 | 0.33 | 14,400 | 0.33 | No Chan |
| 25 | Mrs. R. Jyotsna | 12,500 | 0.29 | 12,500 | 0.29 | No Chan |
| 26 | Mrs. K. Ramasasi | 11,990 | 0.28 | 11,990 | 0.28 | No Chan |
| 27 | Mr. K. Koteswara Rao | 8,300 | 0.19 | 8,300 | 0.19 | No Chan |
| 28 | Mrs. R. Vijaya Sasi | 8,176 | 0.19 | 8,176 | 0.19 | No Chan |
| 29 | Mr. T. Venkateswarlu | 8,000 | 0.19 | 8,000 | 0.19 | No Chan |
| 30 | Mr. P. Nageswara Rao | 2,500 | 0.06 | 2,500 | 0.06 | No Chang |
| 31 | Mr. U. Venkateswara Rao | 900 | 0.02 | 900 | 0.02 | No Chang |
| 32 | Mr. B. Srinivasa Rao | 182 | 0.004 | 182 | 0.004 | No Chang |
| 33 | Mr. C. N. Chary | 100 | 0.002 | 100 | 0.002 | No Chang |
| 34 | Mr. N Sudhakar | - | 0.00 | 20 | 0.0005 | 0.00 |
| Tot | al | 1,737,309 | 40.4006 | 1,737,329 | 40.4011 | 0.00 |



Notes to financial statements for the year ended 31st March 2024 (All amounts in Indian Rupees in lakhs, except share and per share data and where otherwise stated)

| Note 13: Other equity | | | |
|-------------------------------------------------------------|---------------|-----------------------------------|-----------------------------|
| | ee Note | | As at |
| | below | 31 st March 2024 | |
| Retained earnings | (i) | (60.34) | 272.72 |
| Other reserves | (ii) | 360.11 | 360.11 |
| Other comprehensive income | (iii) | 6.18 | (1.62) |
| Total Reserves and surplus | = | 305.95 | 631.21 |
| Reserves and surplus | | | |
| (i) Retained earnings Particulars | | As at | As at |
| Faiticulais | - | As at 31 st March 2024 | 31 st March 2023 |
| Balance at the beginning of the year | | 272.72 | 250.48 |
| Net profit for the period | | (333.06) | 22.24 |
| Balance at the end of the year | - | (60.34) | 272.72 |
| (ii) Other reserves | = | (*****) | |
| General reserve | | | |
| Particulars | | As at | As at |
| | ; | 31 st March 2024 | 31st March 2023 |
| Balance at the beginning of the year | | 360.11 | 360.11 |
| Add: Transfer from surplus in statement of profit and loss | | - | - |
| Balance at the end of the year | | 360.11 | 360.11 |
| (iii)Reserve for other comprehensive income items | | | |
| Particulars | | As at | As at |
| | ; | 31 st March 2024 | 31st March 2023 |
| Other comprehensive income arising from acturial gain/ (los | ss) | | |
| on defined benefit obligation (net of taxes) | | | |
| Balance at the beginning of the year | | (1.62) | 4.83 |
| Gains/ (losses) on arising from acturial gain/ loss on gra | | 9.82 | 2.85 |
| Gains/ (losses) on arising from fair valuation of invest | | | (10.08) |
| Gains/ (losses) on arising form fair value of FVOCI finan | cial liat | bilities (0.90) | (1.13) |
| Deferred tax relating to gains/ (losses) as above | | (2.32) | 1.91 |
| Balance at the end of the year | _ | 6.18 | (1.62) |
| Note 14: Non-current liabilities | = | | |
| Particulars | | As at | As at |
| | | 31 st March 2024 | 31 st March 2023 |
| A. Financial Liabilities | | | |
| Non-current borrowings | | | |
| Secured | | | |
| Working capital term loans | | | |
| From banks | | 131.51 | 231.59 |
| Vehicle loans | | 19.46 | - |
| Unsecured | | | |
| | in a set of a | ent) | |
| Unsecured sales tax deferment loan (commercial tax de | partme | , | |
| Sales tax deferment loan | epartme | <i>´</i> 19.18 | 50.18 |
| | partme | , | 50.18 |

| Note 14: Non-Current Liabilites (Contd) Terms of repayment: | | |
|-------------------------------------------------------------------------------------------------------------------------------------------------------------------------------------------------------------------------------------------------------------------------------------------------------------------------------------------------------------------------------------------------------------------------------------------------------------------------------------------------------------------------------------------------------------------------------------------------------------------------------------------------------------------------------------------------------------------------------------------------------------------------------------------------------------------------------------------------------------------------------------------------------------------------------------------------------------------|---------------------------------------------------------------------------------------------------------------------------------------------------------------------------------------------------------------------------------------------------------------------------------------------------------------|-----------------------------------------------------------------------------------------------------------------------------------------------------------------------------------------------------------------------------------------------------------|
| Particulars | As at 31 st March 2024 | As at 31 st March 2023 |
| A. Term Ioans: Monthly EMI of Rs.5,74,492/- payable upto August 2027, ROI @ 9.25% p.a towards term Ioan of Rs.180.00 lakhs Balance no. of instalments as on 31-03-2024 is 36 instalment (as on 31-03-2023 is 36 instalments) | 206.82 ts | 206.82 |
| (ii) Monthly EMI of Rs.10,53,235/- payable upto August 2024, ROI @ 9.25% p.a towards term loan of Rs.330.00 lakhs Balance no. of instalments as on 31-03-2024 is 5 instalments (as on 31-03-2023 is 17 instalments) | 52.06 | 179.05 |
| B. Vehicle loans: (i) Monthly EMI of Rs.88,726/- payable upto March 2027, ROI @ 8.80% p.a towards vehicle loan of Rs.30.00 lakhs Balance no. of instalments as on 31-03-2024 is 36 instalment (as on 31-03-2023 is Nil) | 31.94 ts | - |
| Security: | | |
| | | |
| limits and bank guarantees are secured by hypothecation of ra goods, consumable spares, book debts and receivables. | aw-material, stock i | n progress, finish |
| limits and bank guarantees are secured by hypothecation of ragoods, consumable spares, book debts and receivables. (b) The working capital term loans from banks are also secured by fixed assets of the Company. (c) The working capital term loans are further secured by guarantee individual capacities. | aw-material, stock i first and second ch e from a director an | n progress, finish arge on some of t d a promoter in th |
| goods, consumable spares, book debts and receivables. (b) The working capital term loans from banks are also secured by fixed assets of the Company. (c) The working capital term loans are further secured by guarantee individual capacities. There is no default as at 31st March 2024, and as at 31st March 20 payments to Banks. | aw-material, stock i first and second ch e from a director an | n progress, finish arge on some of t d a promoter in th |
| limits and bank guarantees are secured by hypothecation of ragoods, consumable spares, book debts and receivables. (b) The working capital term loans from banks are also secured by fixed assets of the Company. (c) The working capital term loans are further secured by guarantee individual capacities. There is no default as at 31st March 2024, and as at 31st March 20 payments to Banks. Note 15: Other non-current financial liabilites | aw-material, stock i first and second ch e from a director an 023 in repayment o | n progress, finish arge on some of t d a promoter in th of loans and inter |
| limits and bank guarantees are secured by hypothecation of ragoods, consumable spares, book debts and receivables. (b) The working capital term loans from banks are also secured by fixed assets of the Company. (c) The working capital term loans are further secured by guarantee individual capacities. There is no default as at 31st March 2024, and as at 31st March 20 payments to Banks. Note 15: Other non-current financial liabilites | aw-material, stock i first and second ch e from a director an 023 in repayment o As at | n progress, finish arge on some of t d a promoter in th of loans and intere As at |
| limits and bank guarantees are secured by hypothecation of ragoods, consumable spares, book debts and receivables. (b) The working capital term loans from banks are also secured by fixed assets of the Company. (c) The working capital term loans are further secured by guarantee individual capacities. There is no default as at 31st March 2024, and as at 31st March 20 payments to Banks. Note 15: Other non-current financial liabilites Particulars | aw-material, stock i first and second ch e from a director an 023 in repayment o | n progress, finish arge on some of t d a promoter in th of loans and inter |
| limits and bank guarantees are secured by hypothecation of ragoods, consumable spares, book debts and receivables. (b) The working capital term loans from banks are also secured by fixed assets of the Company. (c) The working capital term loans are further secured by guarantee individual capacities. There is no default as at 31st March 2024, and as at 31st March 20 payments to Banks. Note 15: Other non-current financial liabilites Particulars Security deposits from dealers | aw-material, stock i first and second ch e from a director an 023 in repayment o As at 31 st March 2024 | n progress, finish arge on some of t d a promoter in th of loans and inter As at 31 st March 2023 |
| limits and bank guarantees are secured by hypothecation of ragoods, consumable spares, book debts and receivables. (b) The working capital term loans from banks are also secured by fixed assets of the Company. (c) The working capital term loans are further secured by guarantee individual capacities. There is no default as at 31st March 2024, and as at 31st March 20 payments to Banks. Note 15: Other non-current financial liabilites Particulars Security deposits from dealers | aw-material, stock i first and second ch e from a director an 023 in repayment o As at <u>As at</u> <u>117.79</u> | n progress, finish arge on some of t d a promoter in th of loans and intere As at <u>As at</u> <u>31st March 202:</u> 129.04 |
| limits and bank guarantees are secured by hypothecation of ragoods, consumable spares, book debts and receivables. (b) The working capital term loans from banks are also secured by fixed assets of the Company. (c) The working capital term loans are further secured by guarantee individual capacities. There is no default as at 31st March 2024, and as at 31st March 20 payments to Banks. | aw-material, stock i first and second ch e from a director an 023 in repayment o As at <u>As at</u> <u>117.79</u> | n progress, finish arge on some of t d a promoter in th of loans and intere As at <u>As at</u> <u>31st March 202:</u> 129.04 |
| limits and bank guarantees are secured by hypothecation of ragoods, consumable spares, book debts and receivables. (b) The working capital term loans from banks are also secured by fixed assets of the Company. (c) The working capital term loans are further secured by guarantee individual capacities. There is no default as at 31st March 2024, and as at 31st March 20 payments to Banks. Note 15: Other non-current financial liabilites Particulars Security deposits from dealers Total Note 16: Other current financial liabilites | aw-material, stock i first and second ch e from a director an 023 in repayment of As at <u>31st March 2024</u> <u>117.79</u> <u>117.79</u> <u>As at</u> | n progress, finish arge on some of t d a promoter in th of loans and interd As at <u>31st March 2023</u> <u>129.04</u> <u>129.04</u> <u>129.04</u> |
| limits and bank guarantees are secured by hypothecation of ragoods, consumable spares, book debts and receivables. (b) The working capital term loans from banks are also secured by fixed assets of the Company. (c) The working capital term loans are further secured by guarantee individual capacities. There is no default as at 31st March 2024, and as at 31st March 20 payments to Banks. Note 15: Other non-current financial liabilites Particulars Security deposits from dealers Total Note 16: Other current financial liabilites Particulars Current borrowings: | aw-material, stock i first and second ch e from a director an 023 in repayment o As at <u>31st March 2024</u> <u>117.79</u> <u>117.79</u> <u>As at</u> 31 st March 2024 | n progress, finish arge on some of t d a promoter in th of loans and interd As at <u>31st March 2023</u> <u>129.04</u> <u>129.04</u> <u>129.04</u> |
| limits and bank guarantees are secured by hypothecation of ragoods, consumable spares, book debts and receivables. (b) The working capital term loans from banks are also secured by fixed assets of the Company. (c) The working capital term loans are further secured by guarantee individual capacities. There is no default as at 31st March 2024, and as at 31st March 20 payments to Banks. Note 15: Other non-current financial liabilites Particulars Security deposits from dealers Total Note 16: Other current financial liabilites Particulars Current borrowings: Secured Working capital demand loans (cash credit) | aw-material, stock i first and second ch e from a director an 023 in repayment o 023 in repayment o As at <u>31st March 2024</u> <u>117.79</u> <u>117.79</u> <u>As at</u> <u>31st March 2024</u> 1,291.28 | n progress, finish arge on some of t d a promoter in th of loans and intere As at <u>31st March 2023</u> <u>129.04</u> <u>129.04</u> <u>129.04</u> <u>129.04</u> <u>129.04</u> <u>129.04</u> <u>129.04</u> |
| limits and bank guarantees are secured by hypothecation of ragoods, consumable spares, book debts and receivables. (b) The working capital term loans from banks are also secured by fixed assets of the Company. (c) The working capital term loans are further secured by guarantee individual capacities. There is no default as at 31st March 2024, and as at 31st March 20 payments to Banks. Note 15: Other non-current financial liabilites Particulars Security deposits from dealers Total Note 16: Other current financial liabilites Particulars Current borrowings: Secured Working capital demand loans (cash credit) Current maturities of long term debt | aw-material, stock i first and second ch e from a director an 023 in repayment o As at <u>31st March 2024</u> <u>117.79</u> <u>117.79</u> <u>As at</u> 31 st March 2024 | n progress, finish arge on some of t d a promoter in th of loans and intere As at <u>31st March 2023</u> <u>129.04</u> <u>129.04</u> <u>129.04</u> <u>31st March 2023</u> |
| limits and bank guarantees are secured by hypothecation of ragoods, consumable spares, book debts and receivables. (b) The working capital term loans from banks are also secured by fixed assets of the Company. (c) The working capital term loans are further secured by guarantee individual capacities. There is no default as at 31st March 2024, and as at 31st March 20 payments to Banks. Note 15: Other non-current financial liabilites Particulars Security deposits from dealers Total Note 16: Other current financial liabilites Particulars Current borrowings: Secured Working capital demand loans (cash credit) Current maturities of long term debt Unsecured | aw-material, stock i first and second ch e from a director an 023 in repayment o 023 in repayment o As at <u>31st March 2024</u> <u>117.79</u> <u>117.79</u> <u>As at</u> <u>31st March 2024</u> 1,291.28 | n progress, finish arge on some of t d a promoter in th of loans and intere As at <u>31st March 2023</u> <u>129.04</u> <u>129.04</u> <u>129.04</u> <u>129.04</u> <u>129.04</u> <u>129.04</u> <u>129.04</u> |
| limits and bank guarantees are secured by hypothecation of ragoods, consumable spares, book debts and receivables. (b) The working capital term loans from banks are also secured by fixed assets of the Company. (c) The working capital term loans are further secured by guarantee individual capacities. There is no default as at 31st March 2024, and as at 31st March 20 payments to Banks. Note 15: Other non-current financial liabilites Particulars Security deposits from dealers Total Note 16: Other current financial liabilites Particulars Current borrowings: Secured Working capital demand loans (cash credit) Current maturities of long term debt | aw-material, stock i first and second ch e from a director an 023 in repayment o 023 in repayment o As at <u>31st March 2024</u> <u>117.79</u> <u>117.79</u> <u>As at</u> <u>31st March 2024</u> 1,291.28 | n progress, finish arge on some of t d a promoter in th of loans and intere As at <u>31st March 2023</u> <u>129.04</u> <u>129.04</u> <u>129.04</u> <u>129.04</u> <u>129.04</u> <u>129.04</u> <u>129.04</u> |
| limits and bank guarantees are secured by hypothecation of ragoods, consumable spares, book debts and receivables. (b) The working capital term loans from banks are also secured by fixed assets of the Company. (c) The working capital term loans are further secured by guarantee individual capacities. There is no default as at 31st March 2024, and as at 31st March 20 payments to Banks. Note 15: Other non-current financial liabilites Particulars Security deposits from dealers Total Note 16: Other current financial liabilites Particulars Current borrowings: Secured Working capital demand loans (cash credit) Current maturities of long term debt Unsecured Loans from related parties Unsecured loans from directors (refer note no.30) Loans from others | aw-material, stock i first and second ch e from a director an 023 in repayment of As at <u>31st March 2024</u> <u>117.79</u> <u>117.79</u> <u>117.79</u> <u>117.79</u> <u>117.79</u> <u>117.79</u> <u>117.79</u> <u>117.28</u> <u>1,291.28</u> 121.12 | n progress, finish arge on some of t d a promoter in th of loans and intere As at <u>31st March 2023</u> <u>129.04</u> As at <u>31st March 2023</u> 1,220.91 115.75 307.56 |
| limits and bank guarantees are secured by hypothecation of ragoods, consumable spares, book debts and receivables. (b) The working capital term loans from banks are also secured by fixed assets of the Company. (c) The working capital term loans are further secured by guarantee individual capacities. There is no default as at 31st March 2024, and as at 31st March 20 payments to Banks. Note 15: Other non-current financial liabilites Particulars Security deposits from dealers Total Note 16: Other current financial liabilites Particulars Current borrowings: Secured Working capital demand loans (cash credit) Current maturities of long term debt Unsecured Loans from related parties Unsecured loans from directors (refer note no.30) | aw-material, stock i first and second ch e from a director an 023 in repayment of As at <u>31st March 2024</u> <u>117.79</u> <u>117.79</u> <u>117.79</u> <u>117.79</u> <u>117.79</u> <u>117.79</u> <u>117.79</u> <u>117.28</u> <u>1,291.28</u> 121.12 | n progress, finish arge on some of t d a promoter in th of loans and intere As at <u>31st March 202:</u> 129.04 <u>129.04</u> As at <u>31st March 202:</u> 1,220.91 115.75 |



| lote 17: Trade payables | | | | | | |
|---------------------------------------------------------|-----------------------|-----------------------|-----------------|------------------------|----------------------|------------------|
| Particulars | | | | As at 31⁵t March | | at Iarch 2023 |
| Sundry creditors - less than | 12 months | | | | | |
| (A) Dues of micro and | small enter | | ote no.40) | 7.3 | | - |
| (B) Dues other than m | icro and sma | all enterprises | | 285. | | 578.29 |
| otal | | | | 292.4 | +9 | 578.29 |
| rade payables ageing so Additional information | | | | | | |
| on trade payables | Outstanding | for following pe | riods from du | e date of payn | nent as on balar | ice sheet date |
| 31⁵t March 2024 | Less than 6 months | 6 months to 1 year | 1 to 2 years | 2 to 3 years | More than 3 years | Total |
| Total outstanding dues | | | | | | |
| of micro and small | 1 50 | 5 70 | | | | 7 27 |
| enterprises Total outstanding dues | 1.58 | 5.79 | - | - | - | 7.37 |
| of othar than micro and | | | | | | |
| small enterprises | 113.32 | 171.80 | - | | | 285.12 |
| Disputed dues of micro | | | | | | |
| and small enterprises | - | - | - | - | - | - |
| Disputed dues of other than micro and small enterprises | | | | | | |
| Total trade payables | - 114.90 | - 177.59 | - | - | - | - 292.49 |
| | Less than | 6 months | - 1 to 2 | 2 to 3 | - More than | |
| 31 st March 2023 | 6 months | to 1 year | years | years | 3 years | Total |
| Total outstanding dues of micro and small enterprises | - | - | - | - | - | - |
| Total outstanding dues of | | | | | | |
| othar than micro and | 201.14 | 166.65 | | | 20.50 | E70.00 |
| small enterprises Disputed dues of micro | 391.14 | 166.65 | - | - | 20.50 | 578.29 |
| and small enterprises | - | _ | - | - | - | - |
| Disputed dues of other | | | | | | |
| than micro and small | | | | | | |
| enterprises | - | - | - | - | - | - |
| Total trade payables | 391.14 | 166.65 | - | - | 20.50 | 578.29 |
| Note 18: Other current lia | bilites | | | | | |
| Particulars | | | | As a | | at |
| | | | | 31 st March | | larch 2023 |
| Advances from customers Statutory remittances | | | | 86.9 29.3 | | 73.89 28.33 |
| Others Creditors for expenses | | | | 5.8 | 31 | 9.98 |
| Temporary overdraft (se | cured) | | | | - | 57.79 |

Notes to financial statements for the year ended 31st March 2024 (All amounts in Indian Rupees in lakhs, except share and per share data and where otherwise stated) Note 19: Short-term provisions Particulars As at As at 31st March 2024 31st March 2023 Employee benefits 73.50 87.34 Provision for gratuity 10.29 18.62 83.79 105.96 Total Note 20: Current tax liability Particulars As at As at 31st March 2024 31st March 2023 Current tax liability: Provision for income tax 11.08 11.08 Total Note 21: Revenue from operations Year ended Particulars Year ended 31st March 2024 31st March 2023 Revenue from: Sale of pesticides 1,481.07 2,561.77 Services 2.26 Sale of house plots 112.00 Total 1,481.07 2,676.03 Note 22: Other income Particulars Year ended Year ended 31st March 2024 31st March 2023 Recovery of bad debts written-off in earlier years 6.22 12.01 Income received on chit contributions 15.16 0.11 Price variation 0.32 0.33 Interest received 0.92 Profit on sale of property, plant and equipment 3.33 8.28 Discount received 0.05 Price enhancement of house plots sold 200.00 Prior period income 0.98 231.89 15.82 Total Note 23: Cost of materials consumed Particulars Year ended Year ended 31st March 2024 31st March 2023 A. Raw materials consumed: 436.24 269.95 Opening stock Add: Purchases 879.78 1,876.30 Freight inward 13.44 15.39 1,329.46 2,161.64 Less: Closing stock 451 76 436 24 Total A - Raw materials consumed 1,725.40 877.70 B. Packing materials consumed Opening stock 180.33 132.46 Add: Purchases 123.10 122.68 303.43 255.14 Less: Closing stock 173.21 180.33 Total B - Packing materials consumed 130.22 74.81 Total cost of materials consumed (A+B) 1,007.92 1,800.21



| Note 24: Changes in inventories of finished goods, land and | work in progress | |
|---------------------------------------------------------------------------------------------------------------------------------------------------------------------------------------------------------------------------------------------------------------------|------------------------------------------------|-------------------------------------------|
| Particulars | Year ended 31 st March 2024 | Year ended 31 st March 2023 |
| A. Opening inventory | 004.00 | 750.00 |
| i. Finished goods ii. House plots | 864.02 | 759.20 96.79 |
| Total opening stock | 864.02 | 855.99 |
| 3. Closing inventory | | |
| i. Finished goods | 571.59 | 864.02 |
| ii. House plots | - | |
| Total closing stock | 571.59 | 864.02 |
| Fotal changes in inventories of finished goods, land and work in progress | 292.43 | (8.03) |
| Note 25: Employee benefit expense | | |
| Particulars | Year ended | Year ended |
| | 31 st March 2024 | |
| Salaries, wages, bonus and allowances Contribution to provident fund and employee state insurance | 251.42 17.83 | 291.88 20.72 |
| Sratuity | 5.20 | 3.41 |
| Staff welfare expenses | 5.82 | 7.18 |
| Fotal | 280.27 | 323.19 |
| Note 26: Finance costs | 200.27 | 020.10 |
| Particulars | Year ended | Year ended |
| | 31 st March 2024 | 31 st March 202 |
| nterest on bank loans | 197.70 | 209.07 |
| Other financial charges | 7.27 | 1.04 |
| Total . | 204.97 | 210.11 |
| Note 27: Other expense | | |
| Particulars | Year ended | Year ended |
| | 31 st March 2024 | 31 st March 202 |
| Power and fuel | 8.53 | 7.14 |
| Rent | 14.53 | 18.24 |
| Factory maintenance | 10.13 | 8.80 |
| | 5.66 | 5.15 |
| Rates and taxes | 3.27 1.51 | 3.14 1.24 |
| Advertisement | 87.75 | 1.24 |
| Selling and distribution expenses icence and fees | 3.51 | 7.52 |
| Statutory audit fee (refer note no.28) | 1.20 | 1.20 |
| Fax audit fee (refer note no.28) | 0.30 | 1.20 |
| Diffice expenses | 3.86 | 4.42 |
| Electricity charges - office | 2.66 | 2.47 |
| | 4.83 | 4.30 |
| | | |
| Printing and stationery | 2.58 | 3.51 |
| Printing and stationery Felephone charges /ehicle maintenance | 2.58 8.17 | 10.50 |
| Printing and stationery Felephone charges /ehicle maintenance Administration expenses | 2.58 8.17 10.87 | |
| Printing and stationery Felephone charges /ehicle maintenance Administration expenses Discount on chit bid | 2.58 8.17 10.87 6.00 | 10.50 8.52 |
| Printing and stationery Telephone charges Vehicle maintenance Administration expenses Discount on chit bid Legal and professional charges | 2.58 8.17 10.87 6.00 13.86 | 10.50 8.52 12.28 |
| Printing and stationery Telephone charges Vehicle maintenance Administration expenses Discount on chit bid Legal and professional charges Bad debts written-off | 2.58 8.17 10.87 6.00 | 10.50 8.52 12.28 21.07 |
| Printing and stationery Telephone charges Vehicle maintenance Administration expenses Discount on chit bid Legal and professional charges Bad debts written-off Foreign exchange fluctuation (loss) | 2.58 8.17 10.87 6.00 13.86 5.95 | 10.50 8.52 12.28 |
| Printing and stationery Telephone charges Vehicle maintenance Administration expenses Discount on chit bid Legal and professional charges Bad debts written-off Foreign exchange fluctuation (loss) Job work charges Travelling expenses | 2.58 8.17 10.87 6.00 13.86 | 10.50 8.52 12.28 21.07 |

Notes to financial statements for the year ended 31st March 2024

(All amounts in Indian Rupees in lakhs, except share and per share data and where otherwise stated) Note 28: Auditors remuneration

| Note 26. Additors remuneration | | |
|-----------------------------------------------------------------------------------|-----------------------------|-----------------------------|
| Particulars | Year ended | Year ended |
| | 31 st March 2024 | 31 st March 2023 |
| Statutory audit fee | 1.20 | 1.20 |
| Tax audit fee | 0.30 | - |
| Total | 1.50 | 1.20 |
| Note 29: Earnings per share | | |
| Particulars | Year ended | Year ended |
| | 31 st March 2024 | 31 st March 2023 |
| <u>Earnings</u> | | |
| Profit/ (loss) attributable to equity holder | (333.06) | 22.24 |
| <u>Shares</u> | | |
| Number of shares at the beginning of the year | 4,300,200 | 4,300,200 |
| Add: Equity shares issued | - | - |
| Less: Buy back of equity shares | - | - |
| Total number of equity shares outstanding at the end of the y | ear 4,300,200 | 4,300,200 |
| Weighted average number of equity shares outstanding during the year - B | asic 4,300,200 | 4,300,200 |
| Add: Weighted average number of equity shares arising out of outstanding stock op | tions | |
| (net of the stock options forfeited) that have dilutive effect on the | EPS - | - |
| Weighted average number of equity shares outstanding during the year - Dil | uted 4,300,200 | 4,300,200 |
| Earnings per share of par value Rs.10/ Basic and diluted | (7.75) | 0.52 |

Note 30: Related party disclosures

In accordance with the provisions of Ind AS 24 Related party disclosures and the Companies Act, 2013, Company's Directors, members of the Company's Management and Key Management Personnel are considered. List of related parties of the Company is as below:

(a) Names of related parties and description of relationship:

| Description of relationship | Name of the related party |
|---------------------------------------------------------------------|---------------------------------------------------------------------------------------------------------------------------------------------------------------------------------------------------------------------------------------------------------------------------------------------------------------------------------------------------------------------------------------------------------------------------------------------------------------------------------------------------------------------------------------------------------------------|
| Key management personnel | Mr. Y. Nayudamma - Managing Director Mr. Y. Janaki Ramaiah - Executive Director Mr. Pavansingh Thakur - Company Secretary Mr. B. Sambasiva Rao - Chief Financial Officer |
| Directors | Dr. P. Sreemannarayna - Chairman Mr. Y. Nayudamma - Managing Director Mr. Y. Janaki Ramaiah - Executive Director Mr. Y. Venkateswarlu - Non-Executive Director Mr. K. Srinivasa Rao - Non-Executive Director (Alternate Director to Mr. Y. Venkateswarlu) Mr. P. Anjaneyulu - Non-Executive Director Dr. G.S.R. Anjaneyulu - Independent Director Mr. M. Sree Ram Murthy - Independent Director Mr. S. Y. Sampath Kumar - Independent Director Mrs. G. Vijitha - Independent Director Mr. N. Nagendra Naidu - Independent Director |
| Relatives of KMP | Mr. Y. Sreemannarayana (Son of Managing Director) |
| Enterprises where significant influence of key managerial personnel | M/s. Rasasri Developers Private Limited |



Notes to financial statements for the year ended 31st March 2024 (All amounts in Indian Rupees in lakhs, except share and per share data and where otherwise stated) Note 30: Related party disclosures (Contd...)

(b) Related party transactions with the above related parties is as follows:

| SI. No. | Nature of the transaction | During the financial year 2023-24 | During the financial year 2022-23 | Balance Outstanding as on 31-03-2024 | as on |
|------------|-----------------------------------------------------------------------------------------------------------------|-----------------------------------------|-----------------------------------------|-----------------------------------------------|----------|
| 1 | Remuneration: | | | | |
| | Mr. Y. Nayudamma, Managing Director | 24.34 | 32.12 | - | 7.88 |
| | Mr. Y. Janaki Ramaiah, Executive Director | 19.92 | 20.10 | - | - |
| | Mr. Pavansingh Thakur, Company Secretary | 9.38 | 8.97 | 0.83 | 0.39 |
| | Mr. B. Sambasiva Rao, Chief Financial Officer | 4.64 | 4.70 | 0.36 | 0.36 |
| 2 | Sitting fees for attending Board/ | - | - | | |
| _ | Committee meetings: | | | | |
| | Dr. G. S. R. Anjaneyulu | 0.47 | 0.29 | - | - |
| | Mr. M. Sree Ram Murthy | 0.40 | 0.40 | - | - |
| | Mr. K. Ravindra Babu (upto 12-05-2023) | 0.40 | 0.20 | _ | _ |
| | Mr. S. Y. Sampath Kumar | 0.47 | 0.20 | | |
| | Mrs. G. Vijitha | 0.47 | 0.40 | _ | - |
| | Mr. N. Nagendra Naidu (w.e.f. 27-05-2023) | 0.40 | 0.40 | - | - |
| 3 | Unsecured loans taken from related parties: | 0.29 | - | - | - |
| J | Loans taken from directors | 339.11 | 191 56 | | |
| | | | 481.56 | - | - |
| | Repayment of loans to directors | 410.44 | 276.67 | - | - |
| | Repayment of interest on loans to directors | - | 13.67 | - | - |
| | Outstanding balance due to directors | - | - | 236.23 | 307.56 |
| 4 | Relatives of KMP: | | | | |
| | Mr. Y. Sreemannarayana, | | | | |
| | (Son of Managing Director) | | | | |
| | Salary paid | - | - | - | - |
| | Rent paid for office premises | 6.39 | 6.39 | - | 3.83 |
| 5 | Enterprises where significant influence of key managerial personnel: M/s. Rasasri Developers Private Limited | | | | |
| | Sale of house plots | - | 112.00 | - | 111.98 |
| | Price enhancement of house plots sold | 200.00 | - | 149.98 | - |
| 6 | Investment in the Company (at face value): | 200.00 | | | |
| - | Mr. Y. Nayudamma, Managing Director | 33.83 | 33.83 | 33.83 | 33.83 |
| | Mr. Y. Janaki Ramaiah, Executive Director | 9.74 | 9.74 | 9.74 | 9.74 |
| | Mr. Pavansingh Thakur, Company Secretary | - | - | | |
| | Mr. B. Sambasiva Rao, Chief Financial Officer | 1.57 | 1.57 | 1.57 | 1.57 |
| | Mr. Y. Sreemannarayana, | 1.57 | 1.57 | 1.57 | 1.57 |
| | (Son of Managing Director) | 10.20 | 10.20 | 10.20 | 10.20 |
| 7 | Personal guaranties given to loan by Directors (ODCC and term lo | | 10.20 | 10.20 | 10.20 |
| | | unoj. | | | |
| | Mr. Y. Nayudamma, Managing Director and | 1 525 20 | 1 569 05 | 1 525 20 | 1 560 05 |
| | Mr. Y. Janaki Ramaiah, Executive Director | 1,535.38 | 1,568.25 | 1,535.38 | 1,568.25 |
| 8 | Difined benefit obligations of the directors (gratuity): | | | | |
| | Mr. Y. Nayudamma, Managing Director | 20.00 | 20.00 | 20.00 | 20.00 |
| | Mr. Y. Janaki Ramaiah, Executive Director | 16.10 | 15.20 | 16.10 | 15.20 |
| 9 | Retirement benefits related parties (leave encashment, ex g | gratia): | | | |
| | Mr. Y. Nayudamma, Managing Director | 0.50 | 1.00 | 6.03 | 5.53 |
| | Mil. I. Nayudalilina, Managing Director | 0.00 | | 0.00 | |

| Particulars | As at | As at |
|--------------------------------------------------------|-----------------|-----------------------------|
| | 31st March 2024 | 31 st March 2023 |
| Segment revenue | | |
| a) Pesticides | 1,481.07 | 2,564.03 |
| b) Real estate | - | 112.00 |
| Total | 1,481.07 | 2,676.03 |
| Less: Inter segment revenue | - | - |
| Net sales/ income from operations | 1,481.07 | 2,676.03 |
| Segment results profit/ (loss) before tax and interest | | |
| a) Pesticides | (128.96) | 221.33 |
| b) Real estate | - | 15.21 |
| Total | (128.96) | 236.54 |
| Less: I) a) Interest expenses | 204.97 | 210.11 |
| b) Interest income | (0.92) | - |
| II) a) Loss from discontinuing operations | - | - |
| Total profit before tax | (333.01) | 26.43 |
| Segment assets | | |
| a) Pesticides | 3,020.52 | 3,890.32 |
| b) Real estate | 149.98 | 111.98 |
| Total | 3,170.50 | 4,002.30 |
| Segment liabilities | | |
| a) Pesticides | 2,434.53 | 2,941.07 |
| b) Real estate | _, | _,• • • • • |
| Total | 2,434.53 | 2,941.07 |
| Depreciation and amortisation expense | | · |
| a) Pesticides | 34.24 | 39.51 |
| b) Real estate | - | - |
| Total | 34.24 | 39.51 |
| Additional information by geographic | | |
| | | |
| Revenue by geographical market India | 1 404 07 | 2 676 02 |
| Outside India | 1,481.07 | 2,676.03 |
| Total | 1,481.07 | 2,676.03 |
| Iotai | 1,401.07 | 2,070.05 |

84



Notes to financial statements for the year ended 31st March 2024 (All amounts in Indian Rupees in lakhs, except share and per share data and where otherwise stated)

Note 32: Employee benefits

Disclosure pursuant to Ind AS 19.

The following table sets out the amounts recognised in the financial statements in respect of gratuity plan.

| Pa | rticulars | Year ended 31 st March 2024 | Year endeo 31 st March 2023 |
|----|----------------------------------------------------------------------------|----------------------------------------------|----------------------------------------------|
| 1 | Change in defined benefit obligations | | |
| | Present value at the beginning of the year | 58.75 | 53.75 |
| | Current service cost | 3.45 | 2.98 |
| | Interest cost | 4.26 | 3.76 |
| | Remeasurement (gains)/ losses | (9.82) | (2.85) |
| | Past service cost | - | - |
| | Benefits paid | (4.20) | (0.61) |
| | Present Value at the end of the year | 52.44 | 57.03 |
| 2 | Changes in fair value of planned assets | | |
| | Fair value of plan assets at the beginning of the year | 40.13 | 31.53 |
| | Investment income | 3.05 | 2.49 |
| | Employer's contributions | 3.17 | 5.00 |
| | Benefits paid | (4.20) | (0.61) |
| | Return on plan assets, excluding amount recognised in net interest expense | - | - |
| | Fair value of plan assets at the end of the year | 42.15 | 38.41 |
| 3 | Amount recognised in the balance sheet | | |
| | Present value of obligations at the end of year | 52.44 | 57.03 |
| | Fair value of plan assets at the end of year | 42.15 | 38.41 |
| | Net asset/ (liability) recognised in balance sheet | (10.29) | (18.62) |
| 4 | Expenses recognised in statement of profit and loss | | |
| | Current service cost | 3.45 | 2.98 |
| | Past service cost | _ | - |
| | Net interest expenses | 4.26 | 3.76 |
| | Other comprehensive income: | | |
| | (Gain)/ loss on plan assets | (3.05) | (2.49) |
| 5 | Amount recognised in other comprehensive income | | |
| | Actuarial (gain)/ loss arising from changes in financial assumptions | - | - |
| | Actuarial (gain)/ loss arising from changes in experience adjustments | (9.82) | (2.85) |
| | Expenses recognised in the statement of profit and loss | (9.82) | (2.85) |
| 6 | Acturial assumptions | | |
| | Discount rate (per annum) | 7.25% | 7.25% |
| | Salary growth rate (per annum) | 7.00% | 7.00% |

| Note | e 33: Income taxes | | | | |
|-----------------------------------------------------------------------------------------------------------------------|--------------------------------------------------------------------------------------------------------------------------------------------------------------------------------------------------------------------------------------------------------------------------------------------------------------------------------------------------------------------------------------------------------------------------------------------------------------------------------------------------------------|----------------------------------------------------------------------------------------------------------------------------------------------------------------------|--------------------------------------------------------------------------------------------------------------------------------------------------------------------------------------------------------------------------------|--------------------------------------------------------------------------------------------------------------------------------------------------------------|-------------------------------------------------------------------------------------------------------------------------------------------------------------------------------------------------------------|
| | ncome tax expense/ (benefit) recognized . Income tax expense/ (benefit) recogniz of the following: | | | | |
| | Particulars | | Year e 31 st Mare | | Year ended 31 st March 2023 |
| | Current tax expense: Domestic | | | - | 11.08 |
| | Deferred taxes expense/ (benefit): Domestic | | (0.8 | 7) | (6.89) |
| | Total income tax expense/ (benefit) rec the statement of profit and loss | - | (0.8 | 7) | 4.19 |
| ii | i. Reconciliation of tax expenses and the accountin | g profit multiplie | - | | |
| | Particulars | | Year e 31 st Mare | | Year ended 31 st March 2023 |
| | Profit/ (loss) Incurred during the year Tax at the Indian tax rate of 25.168% | | (333.9 | 3) | 26.43 6.65 |
| | Effect of non-deductible expense | | | - | 11.44 |
| | Effect of deductible expense | (C-2 024 B 2 | | - | (6.89) |
| | Interest on delayed payment of advance tax TDS/ TCS receivable/ advance tax paid (Note: Due to loss tax expenses can not be | · | na C) | - | 0.53 (0.65) |
| | Total | leconomea, | | | 11.08 |
| | The tax effects of significant temporary di iabilities and a description of the items t | | | | |
| F | Particulars | | Year e 31 st Mare | | Year ended 31 st March 2023 |
| - | Particulars Opening balance at the beginning of the year | | | ch 2024 | Year ended |
| C F | Dpening balance at the beginning of the year Recognised in statement of profit and loss duri | | 31st Mar (11.5 0.4 | ch 2024 (5) 87 | Year ended 31 st March 2023 (20.35) 6.89 |
| - C F | Dpening balance at the beginning of the year Recognised in statement of profit and loss durin Recongnised in other comprehensive income d | | 31 st Mare (11.5 0.1 (2.3 | ch 2024 3 5) 87 2) | Year ended 31 st March 2023 (20.35) 6.89 1.91 |
| C F F | Dpening balance at the beginning of the year Recognised in statement of profit and loss durin Recongnised in other comprehensive income d Net deferred tax assets/ (liabilities) | uring the year | 31st Mar (11.5 0.3 (2.3 (13.0 | ch 2024 : 5) 87 :2) 0) | Year ended 31 st March 2023 (20.35) 6.89 |
| C F F | Dpening balance at the beginning of the year Recognised in statement of profit and loss durin Recongnised in other comprehensive income d | uring the year | 31 st Mar (11.5 0.1 (2.3 (13.0 31 st March 2024 | ch 2024 : 5) 87 :2) 0) | Year ended 31 st March 2023 (20.35) 6.89 1.91 (11.55) |
| C. N | Dpening balance at the beginning of the year Recognised in statement of profit and loss durin Recongnised in other comprehensive income d Net deferred tax assets/ (liabilities) | uring the year g the year ended | 31st Mar (11.5 0.3 (2.3 (13.0 | ch 2024 : 5) 87 (2) (2) (0) (2) (2) (2) (2) (2) (2) (2) (2) (2) (2 | Year ended 31 st March 2023 (20.35) 6.89 1.91 (11.55) n As at |
| C. M | Dening balance at the beginning of the year Recognised in statement of profit and loss durin Recongnised in other comprehensive income d Net deferred tax assets/ (liabilities) Movement in deferred tax assets and liabilities during Particulars Deferred tax assets/ (liabilities) | the year ended As at 1 st April 2023 | 31 st Mar (11.5 0.3 (2.3 (13.0 31 st March 2024 Recognised in statement of profit and loss | ch 2024 (5) 87 (2) (2) (2) (2) (2) (2) (2) (2) (3) (3) (4) (4) (4) (4) (4) (4) (4) (4) (4) (4 | Year ended 31 st March 2023 (20.35) 6.89 <u>1.91</u> (11.55) n As at) 31 st March 202 |
| C. M | Dening balance at the beginning of the year Recognised in statement of profit and loss durin Recongnised in other comprehensive income d Net deferred tax assets/ (liabilities) Movement in deferred tax assets and liabilities during Particulars Deferred tax assets/ (liabilities) Property, plant and equipment - liability | the year ended As at 1 st April 2023 (0.46) | 31 st Mar (11.5 0.1 (2.3 (13.0 31 st March 2024 Recognised in statement of profit and loss (3.36) | ch 2024 :: 5) 87 (2) 0) and 2023: Recognised i equity (OCI | Year ended 31 st March 2023 (20.35) 6.89 1.91 (11.55) n As at) 31 st March 202 (3.82) |
| C. M | Depening balance at the beginning of the year Recognised in statement of profit and loss durin Recongnised in other comprehensive income d Net deferred tax assets/ (liabilities) Movement in deferred tax assets and liabilities during Particulars Deferred tax assets/ (liabilities) Property, plant and equipment - liability Others | turing the year g the year ended As at 1 st April 2023 (0.46) 55.01 | 31 st Mar (11.5 0.1 (2.3 (13.0 31 st March 2024 Recognised in statement of profit and loss (3.36) 4.23 | ch 2024 :: 5) 87 (2) 0) and 2023: Recognised i equity (OCI (2.32) | Year ended 31 st March 2023 (20.35) 6.89 1.91 (11.55) n As at) 31 st March 202 (3.82) 56.92 |
| C. M | Dening balance at the beginning of the year Recognised in statement of profit and loss durin Recongnised in other comprehensive income d Net deferred tax assets/ (liabilities) Movement in deferred tax assets and liabilities during Particulars Deferred tax assets/ (liabilities) Property, plant and equipment - liability | the year ended As at 1st April 2023 (0.46) 55.01 54.55 | 31 st Mar (11.5 0.1 (2.3 (13.0 31 st March 2024 Recognised in statement of profit and loss (3.36) 4.23 0.87 | ch 2024 :: 5) 87 2) 0) and 2023: Recognised i equity (OCI (2.32) (2.32) | Year ended 31 st March 2023 (20.35) 6.89 1.91 (11.55) n As at) 31 st March 202 (3.82) 56.92 53.10 |
| C. M | Depening balance at the beginning of the year Recognised in statement of profit and loss durin Recongnised in other comprehensive income d Net deferred tax assets/ (liabilities) Movement in deferred tax assets and liabilities during Particulars Deferred tax assets/ (liabilities) Property, plant and equipment - liability Others | turing the year g the year ended As at 1 st April 2023 (0.46) 55.01 | 31 st Mar (11.5 0.1 (2.3 (13.0 31 st March 2024 Recognised in statement of profit and loss (3.36) 4.23 | ch 2024 :: 5) 87 (2) 0) and 2023: Recognised i equity (OCI (2.32) | Year ended 31 st March 2023 (20.35) 6.89 1.91 (11.55) n As at) 31 st March 202 (3.82) 56.92 53.10 n As at |
| C. M F F C. M F F F N F F F N F F F F F F F F F F F | Depening balance at the beginning of the year Recognised in statement of profit and loss durin Recongnised in other comprehensive income d Net deferred tax assets/ (liabilities) Movement in deferred tax assets and liabilities during Particulars Deferred tax assets/ (liabilities) Property, plant and equipment - liability Others Net deferred tax assets/ (liabilities) | g the year ended As at 1st April 2023 (0.46) 55.01 54.55 As at | 31 st Mar (11.5 0.1 (2.3 (13.0 31 st March 2024 Recognised in statement of profit and loss (3.36) 4.23 0.87 Recognised in statement of | ch 2024 :: (5) (2) (2) (2) (2) (2) (2) (2) (2 | Year ended 31 st March 2023 (20.35) 6.89 1.91 (11.55) n As at) 31 st March 202 (3.82) 56.92 53.10 n As at |
| C. M F C. M C. M F F N C. M | Depening balance at the beginning of the year Recognised in statement of profit and loss durin Recongnised in other comprehensive income d Net deferred tax assets/ (liabilities) Movement in deferred tax assets and liabilities during Particulars Deferred tax assets/ (liabilities) Property, plant and equipment - liability Others Net deferred tax assets/ (liabilities) Particulars Deferred tax assets/ (liabilities) Property, plant and equipment - liability | g the year ended As at 1st April 2023 (0.46) 55.01 54.55 As at 1st April 2022 (2.94) | 31 st Mar (11.5 0.1 (2.3 (13.0 31 st March 2024 Recognised in statement of profit and loss (3.36) 4.23 0.87 Recognised in statement of profit and loss 2.48 | ch 2024 :: 5) 87 (2) 0) and 2023: Recognised i equity (OCI) (2.32) (2.32) Recognised ii equity (OCI) | Year ended 31 st March 2023 (20.35) 6.89 1.91 (11.55) n As at) 31 st March 202 (3.82) 56.92 53.10 n As at) 31 st March 202 (0.46) |
| C. M F C. M C. M F C. M C C | Depening balance at the beginning of the year Recognised in statement of profit and loss durin Recongnised in other comprehensive income d Net deferred tax assets/ (liabilities) Movement in deferred tax assets and liabilities during Particulars Deferred tax assets/ (liabilities) Property, plant and equipment - liability Others Net deferred tax assets/ (liabilities) Particulars Deferred tax assets/ (liabilities) | turing the year g the year ended As at 1 st April 2023 (0.46) <u>55.01</u> <u>54.55</u> As at 1 st April 2022 | 31 st Mar (11.5 0.1 (2.3 (13.0 31 st March 2024 Recognised in statement of profit and loss (3.36) 4.23 0.87 Recognised in statement of profit and loss | ch 2024 :: (5) (2) (2) (2) (2) (2) (2) (2) (2 | Year ended 31 st March 2023 (20.35) 6.89 1.91 (11.55) n As at) 31 st March 202 (3.82) 56.92 53.10 n As at) 31 st March 202 |



Notes to financial statements for the year ended 31st March 2024

(All amounts in Indian Rupees in lakhs, except share and per share data and where otherwise stated)

Note 34: Investments

Investments consist of investments in mutual funds, bonds, preference shares and debentures measured at fair value through profit and loss account and investment in equity instruments measured at fair value through other comprehensive income.

| Particulars | Fair value as on 1st April 2023 | Disposal of investments during the year | Gain recognised directly in equity (OCI) | Fair value as on 31ª March 2024 |
|------------------------------------------|---------------------------------------|-----------------------------------------------|--------------------------------------------------------------|---------------------------------------|
| Non-current investments: | | | | |
| Investments in equity | 6.84 | - | 1.20 | 8.04 |
| Total | 6.84 | - | 1.20 | 8.04 |
| The details of such investments in equit | | | | |
| Particulars | Cost | Gain recognised | Gain recognised directly in | Fair value |
| Particulars | - | Gain | Gain recognised | Fair value |
| Particulars Non-current investments: | Cost | Gain recognised | Gain recognised directly in profit and loss account | |
| | - | Gain recognised | Gain recognised directly in profit and loss | Fair value 6.84 6.84 |

Note 35: Financial instruments

Set out below, is a comparison by class of the carrying amounts and fair value of the financial instruments, other than those with carrying amounts that are reasonable approximations of fair values:

| Particulars | Carryin | g value | Fair va | lue |
|------------------------------------------------------|---------------------------|---------------------------|---------------------------|---------------------------|
| | 31 st Mar 2024 | 31 st Mar 2023 | 31 st Mar 2024 | 31 st Mar 2023 |
| Financial assets | | | | |
| Trade receivables | 1,568.76 | 2,021.16 | 1,568.76 | 2,021.16 |
| Cash and cash equivalents | 16.33 | 6.59 | 16.33 | 6.59 |
| Bank balances other than cash and cash equivalent | s - | - | - | - |
| Non-current assets:- Loans and advances | 20.45 | 25.70 | 20.45 | 25.70 |
| Current assets:- Other current assets | 33.13 | 132.26 | 33.13 | 132.26 |
| Total | 1,638.67 | 2,185.71 | 1,638.67 | 2,185.71 |
| Financial liabilities | | · | · | · |
| Non-current liabilities- Other financial liabilities | 117.79 | 129.04 | 117.79 | 129.04 |
| Borrowings | 1,818.79 | 1,946.71 | 1,818.79 | 1,946.71 |
| Trade payables | 285.12 | 578.29 | 285.12 | 578.29 |
| Other financial liabilities | - | - | - | - |
| Total | 2,221.70 | 2,654.05 | 2,221.70 | 2,654.05 |

The fair value hierarchy is based on inputs to valuation techniques that are used to measure fair value that are either observable or unobservable and consists of the following three levels:

Level 1 — Inputs are quoted prices (unadjusted) in active markets for identical assets or liabilities.

Level 2 — Inputs are other than quoted prices included within Level 1 that are observable for the asset or liability, either directly (i.e., as prices) or indirectly (i.e., derived from prices).

Level 3 — Inputs are not based on observable market data (unobservable inputs). Fair values are determined in whole or in part using a valuation model based on assumptions that are neither supported by prices from observable current market transactions in the same instrument nor are they based on available market data.

Notes to financial statements for the year ended 31st March 2024

(All amounts in Indian Rupees in lakhs, except share and per share data and where otherwise stated)

Note 36: Financial risk management

The Company's activities expose it to a variety of financial risks, including credit risk, liquidity risk and market risk. The Company's risk management assessment and policies and processes are established to identify and analyze the risks faced by the Company, to set appropriate risk limits and controls, and to monitor such risks and compliance with the same. Risk assessment and management policies and processes are reviewed regularly to reflect changes in market conditions and the Company's risk assessment and management policies. The Board of Directors and the Audit Committee is responsible for overseeing the Company's risk assessment and management policies and processes.

a. Credit risk

Credit risk is the risk of financial loss to the Company if a customer or counterparty to a financial instrument fails to meet its contractual obligations, and arises principally from the Company's receivables from customers. Credit risk is managed through credit approvals, establishing credit limits and continuously monitoring the credit worthiness of customers to which the Company grants credit terms in the normal course of business.

Trade receivables - The Company's exposure to credit risk is influenced mainly by the individual characteristics of each customer. Credit risk is managed through credit approvals, establishing credit limits and continuously monitoring the credit worthiness of customers to which the Company grants credit terms in the normal course of business. On account of adoption of Ind AS 109, the Company uses Expected Credit Loss (ECL) model for assessing the impairment loss. As Company trade receivables are realised within normal credit period adopted by the Company, the financial assets are not impaired.

Financial assets that are neither past due nor impaired - None of the Company's cash equivalents, including deposits with banks, were past due or impaired as at 31st March 2024.

b. Liquidity risks

Liquidity risk is the risk that the Company will not be able to meet its financial obligations as they become due. The Company manages its liquidity risk by ensuring, as far as possible, that it will always have sufficient liquidity to meet its liabilities when due, under both normal and stressed conditions, without incurring unacceptable losses or risk to the Company's reputation.

As of 31st March 2024 and 2023, the Company had unutilized credit limits from banks of Rs.NIL and Rs.NIL respectively.

As of 31st March 2024, the Company had working capital (current assets less current liabilities) of Rs.651.86 lakhs including cash and cash equivalents and bank balances other than cash and cash equivalents of Rs.16.33 lakhs, as against the Company's working capital of Rs.1110.34 lakhs as on 31st March 2023 including cash and cash equivalents and bank balances other than cash and cash equivalents of Rs.6.59 lakhs.

c. Market risks

Market risk is the risk that changes in market prices such as commodity prices risk, foreign exchange rates and interest rates which will affect the Company's financial position. Market risk is attributable to all market risk sensitive financial instruments. Market risk is the risk that the fair value of future cash flows of a financial instrument will fluctuate because of changes in market prices. Market risk comprises three types of risk: Interest rate risk, Foreign currency risk and Commodity risk.

d. Interest Rate Risks

Interest rate risk is the risk that the fair value or future cash flows of a financial instrument will fluctuate because of changes in Market Interest Rates. The Company is not having any debt obligation with floating interest rates.

e. Foreign Currency Risks

Foreign currency risk is the risk that the fair value of future cash flows of an exposure will fluctuate because of changes in foreign exchange rates. The Company is not having any debt obligations with floating interest rates.

f. Commodity Price Risks

The Commodity Price risk is affected by the price volatality of certain commodities. The Company is not having any exposure for any commodity.



Notes to financial statements for the year ended 31st March 2024

(All amounts in Indian Rupees in lakhs, except share and per share data and where otherwise stated)

Note 37: Capital management

The Company's objective for capital management is to maximize shareholder wealth, safeguard business continuity and support the growth of the Company. The Company determines the capital management requirement based on annual operating plans and long term plans. The funding requirements are met through equity, borrowings and operating cash flows required. The Company's capital comprises Equity Share Capital, Retained Earnings and other equity attributable to equity holders.

Note 38: Contingent liabilities

a. Claims against the Company not acknowledged as debt: Nil

b. Bank Guarantees: Nil

Note 39: Amount payable to sales tax department towards deferment of Rs.19.18 lakhs. In view of Ind AS adjustment, the said amount is shown as under:

| Particulars | Amount |
|----------------------------------------------------------------------------------|--------|
| Amount payable to sales tax department: | 18.28 |
| Add / (Less): Amount tansfered to fair value: | 0.90 |
| (Difference between amortisation income and expenditure) | |
| Total | 19.18 |
| Unsecured sales tax deferment loan: | |
| Deferred revenue grant - Sales tax deferment - amortisation for the year 2024-25 | |
| Current maturity value during the year 2024-25 (Payable) | 19.18 |
| Total | 19.18 |

Note 40:

The Company is required to furnish details under section 22(1) to 22(5) of the Micro, Small and Medium Entreprises Development Act, 2006 (MSMED Act) read with Para FV of general instructions for balance sheet in Division II of Schedule III of the Companies Act, 2013. As per the said regulations the Company seeks information from the suppliers about registration particulars from them for furnishing the information. Disclosure in respect of principal and interest pertaining to the Micro, Small and Medium Enterprises Dev. Act, 2006 based on available information, the details are as under:

As at

Acat

Particulars

| Particulars | As at 31st March 2024 | As at 31 st March 2023 |
|-----------------------------------------------------------------------------------------------------------------------------------------------------------------------------------------------------|--------------------------|--------------------------------------|
| a. Principal amount due to suppliers registered under the MSMED Act and remaining unpaid as at year end. | 6.50 | Nil |
| b. Interest due to suppliers registerd under the MSMED Act and remaining unpaid as at year end. | 0.87 | Nil |
| c. Interest paid, under Section 16 of MSMED Act, to suppliers registerd under the MSMED Act, beyond the appointed day during the year. | Nil | Nil |
| d. Principal payment made to suppliers registered under the MSMED Act, beyond the appointed day during the year. | Nil | Nil |
| e. Interest paid, other than under section 16 of MSMED Act, to suppliers registered under the MSMED Act, beyond the appointed day during the year. | Nil | Nil |
| f. Interest due and payable for the year amount of interest accrued and remaining unpaid at the end of each year towards suppliers registered under MSMED Act, for payments already made; and | Nil | Nil |
| g. Further interest remaining due and payable for even in succeeding years. | Nil | Nil |

Notes to financial statements for the year ended 31st March 2024

(All amounts in Indian Rupees in lakhs, except share and per share data and where otherwise stated)

Note 41: Revenue from contracts with customers

The Company is mainly into the business of manufacturing of pesticides for agriculture sector and also into the business of real estate in a small way.

Sale of goods:

Revenue from sale of goods is recognised when a promise in a customer contract (performance obligation) has been satisfied by transferring control over the promised goods to the customer. Control is usually transferred upon shipment, delivery to, upon receipt of goods by the customer, in accordance with the delivery and acceptance terms agreed with the customers. The amount of revenue to be recognised is based on the consideration expected to be received in exchange for goods, net of trade discounts, volume discounts, sales returns and any taxes or duties collected on behalf of the government which are levied on sales such as sales tax, value added tax, goods and services tax, etc., where applicable. Invoices are payable within contractually agreed credit period. Any additional amounts based on terms of agreement entered into with customers, is recognised in the period when the collectability becomes probable and a reliable measure of the same is vailable.

Sale of services:

Revenue from rendering of services is recognised by measuring the progress towards complete satisfaction of performance obligations at the reporting period and there are no unfulfilled obligations.

A. Disaggregate revenue information:

The disaggregated revenue from contracts with the customers for the year ended 31st March 2024 is as under:

| Particulars | As at 31 st March 2024 | As at 31 st March 2023 |
|-----------------------------------------------|--------------------------------------|--------------------------------------|
| Revenue by type of goods or services: | | |
| a) Pesticides | 1,481.07 | 2,564.03 |
| b) Real estate | | 112.00 |
| Total | 1,481.07 | 2,676.03 |
| Revenue by geographical market : | <u> </u> | |
| India | 1,481.07 | 2,676.03 |
| Outside India | | - |
| Total | 1,481.07 | 2,676.03 |
| 42: | | |
| . Value of Imports calculated on CIF basis by | the Company: | |
| Particulars | Year ended | Year ended |
| | 31 st March 2024 | 31 st March 2023 |
| i. Raw materials: | Nil | Nil |
| ii. Components and spare parts: | Nil | Nil |
| iii. Capital Goods: | Nil | Nil |

b. Expenditure in foreign currency during the financial year on account of royalties, know how, professional, consultation and other matters: Nil

c. Total value of imported raw material consumed during the financial year and the total value of indigenous raw materials and the percentage of each to the total consumption:
 i. Raw material consumption (product wise):

| Particulars | Year ended | Year ended | |
|----------------------------------------------------------------|-----------------------------|-----------------------------|--|
| | 31 st March 2024 | 31 st March 2023 | |
| a. Technicals | 764.25 | 1,620.51 | |
| b. Solvents, emulsifiers and others (excluding freight inward) | 99.66 | 89.30 | |
| Total | 863.91 | 1,709.81 | |



Notes to financial statements for the year ended 31st March 2024

(All amounts in Indian Rupees in lakhs, except share and per share data and where otherwise stated)

Note 42 (Contd...)

II. Raw material consumption (Percentage)

| | Year ended 31 st March 2024 | | | Year | Year ended 31 st March 2023 | | |
|---------------|----------------------------------------|--------|------------------------------|---------------|----------------------------------------|------------------------------|--|
| Particulars | Qty (Kgs.) | Value | Percentage of Consumption | Qty (Kgs.) | Value | Percentage of Consumption | |
| a. Imported | - | - | - | - | - | - | |
| b. Indigenous | 6,47,807 | 863.91 | 100.00 | 588,740 | 1,709.81 | 100.00 | |
| Total | 6,47,807 | 863.91 | 100.00 | 588,740 | 1,709.81 | 100.00 | |

Note 43: Income and expenditure in foreign currency and foreign currency exposures: a. Earnings in foreign currency:

| Particulars | As at | As at |
|-------------------------------------|-----------------------------|-----------------------------|
| | 31 st March 2024 | 31 st March 2023 |
| FOB value of exports | - | - |
| o. Expenditure in foreign currency: | | |
| Particulars | As at | As at |
| | 31 st March 2024 | 31 st March 2023 |
| i. Commission paid | - | - |
| ii. Freight and CFS | Nil | Nil |
| iii. Machinery and spares | - | - |
| iv. Printing and stationery | - | - |
| v. Subscriptions and others | - | - |

c. Earnings in foreign exchange: Nil

Note 44:

Confirmation of balances of certain parties for amounts due to them/ due from them as per the accounts of the Company have been sent by the Company. Many of the debtors have confirmed their outstanding balances as indicated by the Company. There are no material deviations.

| SI. No. | Particulars | Numerator | Denominator | Year ended 31 st March 2024 | Year ended 31 st March 2023 | % Variance to Ratio | Reasons for variance |
|------------|-------------------------------------|-------------------------------------------|------------------------------------|----------------------------------------------|----------------------------------------------|---------------------------|---------------------------------------------------------------------|
| 1 | Current ratio | Current assets | Current liabilities | 1.31 | 1.44 | -9.03 | Due to decrease in current assets |
| 2 | Debt equity ratio | Total debt | Shareholders equity | 2.47 | 1.89 | 30.69 | Due to decrese in long term debt |
| 3 | Debt service coverage ratio | Earnings available for debt service | Debt service | -0.33 | 0.82 | 140.24 | Due to lack of profits during the year |
| 4 | Return on equity | Net profits after taxes | Average shareholder's equity | -0.37 | 0.02 | 1950.00 | Due to loss during the year |
| 5 | Inventory turnover ratio | Net sales | Average inventory | 1.28 | 1.97 | 35.03 | Due to reduction of closing stoc |
| 6 | Trade receivables turnover ratio | Net sales | Average accounts receivable | 0.95 | 1.34 | 29.10 | Due to increase in debtors |
| 7 | Trade payables turnover ratio | Net purchases | Average trade payables | 2.33 | 5.52 | -57.79 | Due to decreas in trade payable |
| 8 | Net capital turnover ratio | Net sales | Working capital | 2.22 | 2.41 | 7.88 | Due to decrease in sales |
| 9 | Net profit ratio | Net profit | Net sales | -0.22 | 0.01 | 2300.00 | Due to decrease in sales and heavy loss during the year |
| 10 | Retun on capital employed | Earning before interest and taxes | Capital employed | -0.05 | 0.08 | 162.50 | Due to loss during the year |
| 11 | Retun on Investment | Profit for the year | Average total equity | -0.37 | 0.03 | 1333.33 | Due to heavy loss |

Note:

1 Total Debt = Long term borrowings (including current maturities of Long term borrowings), Sales tax deferment loan (Current and non-current), short term borrowings and Interest accrued on Debts.

2 Earnings for Debt service = Net profit after taxes + Non-cash operating expenses like depreciation and other amortisations + Interest + other adjustments like loss on sale of fixed assets etc.

3 Debt service = Interest payments + Principal repayments.

4 Average shareholder's equity = Average of opening total equity and closing total equity.

- 5 Average Inventory = Average of opening inventory and closing inventory.
- 6 Average Trade receivables = Average of opening trade receivables and closing trade receivables.
- 7 Average Trade payables = Average of opening trade payables and closing trade payables.



Notes to financial statements for the year ended 31st March 2024

(All amounts in Indian Rupees in lakhs, except otherwise stated)

Note 45: Ratio Analysis (Contd...)

- 8 Working capital shall be calculated as current assets minus current liabilities.
- 9 Capital employed = Tangible Networth (excluding revaluation reserve) + Total Debt + Deferred tax liability.
- 10 Average total assets = Average of opening total assets and closing total assets.
- 11 Average total equity = Average of opening equity share capital + Other equity and closing equity share capital + Other equity.

Note 46: Additional regulatory information

- 46.1 The title deeds of the immovable property of the Company are held in the name of the Company.
- 46.2 The Company does not hold any Investment property and accordingly reporting on revaluation of investment property does not arise.
- 46.3 The property, plant and equipment held with the Company are not subjected to any revaluation during the year.
- 46.4 The Company does not hold any intangible assets and accordingly reporting on revaluation of intangible assets does not arise.
- 46.5 The Company has not granted any Loans or Advances in the nature of Loans to Promoters, Directors, KMP's and other related parties excluding Subsidiary Company.
- 46.6 The Company does not have Capital work in progress and accordingly disclosures to be made in respect of Capital work in progress are not provided.
- 46.7 The Company does not hold any intangibles under development.
- 46.8 The Company is not holding any Benami property and no proceeding has been intiated or pending against the Company.
- 46.9 The Company has borrowings from Banks or Financial Institutions on the basis of security of Current Assets. Quarterly returns or Statement of Current Assets filed by the Company with Banks or Financial Institutions are in agreement with the Books of Accounts other than the following: During the year, the Company has been sanctioned working capital limits from the banks on the basis of security of current assets. The Company has filed quarterly returns of statements with such banks, which are in agreement with the books of account other than those as set out below.

| S. No. | Name of the Bank | working capital limits | Nature of current asset offered as security | Quarter ended | Value of Stock, Debtors & Creditors disclosed as per bank quarterly return/statement (CA - CL) | Amount as per books of accounts at the end of each quarter (CA - CL) | Difference |
|-----------|-----------------------|------------------------------|---------------------------------------------------|---------------------------|---------------------------------------------------------------------------------------------------------------|-------------------------------------------------------------------------------------|------------|
| 1 | The Federal Bank Ltd. | 1,200.00 | Refer Note below | 30th June 2023 | 2,498.89 | 2,554.57 | (55.68) |
| 2 | The Federal Bank Ltd. | 1,140.00 | Refer Note below | 30 th Sep 2023 | 2,308.66 | 2,398.11 | (89.45) |
| 3 | The Federal Bank Ltd. | 1,110.00 | Refer Note below | 31st Dec 2023 | 2,322.75 | 2,493.59 | (170.84) |
| 4 | The Federal Bank Ltd. | 1,080.00 | Refer Note below | 31st March 2024 | 2,300.46 | 2,398.33 | (97.87) |

Notes to financial statements for the year ended 31st March 2024 (All amounts in Indian Rupees in lakhs, except otherwise stated)

Note 46: Additional regulatory information (Contd...)

Note on the differences in values:

The Company has declared less values of stock, debtors and creditors to the bankers when compared to the values of books of accounts. As such there is no violation.

- 46.10 The Company is not declared as willful defaulter by any Bank or Financial Institutions or RBI or other lenders.
- 46.11 The Company has no transactions and no relationship with companies struck off under Section 248 of the Companies Act, 2013 or Section 560 of Companies Act, 1956.
- 46.12 Satisfaction for the following charges is yet to be filed with ROC, which is beyond the statutory period.

| (Rs. | In | lakł | ne) |
|------|-----|------|-----|
| IRS. | 111 | iaki | 15) |

| S.No. | Charge holder Name | Date of creation of Charge | Charge Amount | Reason |
|-------|-----------------------|----------------------------------|------------------|-----------------------------|
| 1 | The Federal Bank Ltd. | 31-03-2021 | 150.00 | Loans are closed but |
| 2 | The Federal Bank Ltd. | 18-08-1994 | 16.35 | satisfaction of charges are |
| 3 | The Federal Bank Ltd. | 03-03-1996 | 75.00 | yet to be filed because |
| 4 | The Federal Bank Ltd. | 25-03-2010 | 9.99 | request for NOC is pending |
| 5 | The Federal Bank Ltd. | 09-10-2017 | 135.00 | with the Bank. |
| 6 | The Federal Bank Ltd. | 20-07-1994 | 1,800.00 | |

- 46.13 The Company is in compliance with the number of layers prescribed under clause (87) of section 2 of the Companies Act, 2013 read with the Companies (Restriction on number of Layers) Rules, 2017.
- 46.14 The Ratios are furnished seperately (refer note no.45).
- 46.15 There are no Schemes of Arrangements approved by the Competent Authority in terms of sections 230 to 237 of the Companies Act, 2013.
- 46.16 (A) The Company has not advanced or loaned or invested any funds in any other person(s) or entity(ies), including foreign entities (intermediaries) with understanding that the intermediary shall be directly or indirectly lend or invest in other person or entities on behalf of the Company or provide any guarantee or security or the like to or on behalf of the Company.
 - (B) The Company has not received any funds from any person(s) or entity(ies), including foreign entities (funding party) with the understanding that Company shall lend or invest in other person or entity identified in any manner by or on behalf of the funding party/ Ultimate beneficiary or provide any guarantee or security or the like on behalf of the funding party/ Ultimate beneficiary.
- 46.17 The Company has no transaction which is not recorded in the books of accounts that has been surrendered or disclosed as income during the year in tax assessments under the Income Tax Act, 1961 (such as search or survey or any relevant provisions of Income Tax Act, 1961).
- 46.18 The Company is not covered under Corporate Social Responsibility (CSR) scheme as per the provisions of Section 135 of the Companies Act, 2013.
- 46.19 The Company has not invested or traded in Crypto currency or Virtual currency during the financial year.



Notes to financial statements for the year ended 31st March 2024 (All amounts in Indian Rupees in lakhs, except otherwise stated)

Note 47:

Previous year figures have been regrouped / rearranged wherever necessary to make them comparable and there is no impact on profitability.

Note 48:

Figures shown in the Financial Statements have been rounded off to the nearest Rupees in lakhs.

As per our report of even date attached

For M/s. Yelamanchi & Associates Chartered Accountants Firm Regn.No.000041S

Y. P. Rao Partner, M.No.25266 UDIN: 24025266BKEIYK7420

Place : Hyderabad Date : 29th May, 2024 For and on behalf of the Board of Directors

Y. Nayudamma Managing Director DIN: 00377721

Pavansingh Thakur Company Secretary M.No: 56920

Place : Hyderabad Date : 29th May, 2024 G. S. R. Anjaneyulu Director DIN : 01874325

B. Sambasiva Rao Chief Financial Officer



Phyto Chem (India) Limited (CIN: L24110TG1989PLC009500)

Survey No. 628, Temple Street, Bonthapally - 502 313, Gummadidala Mandal, Sangareddy District, Telangana State.

Attendance Slip

The Company does not have the practice of providing gifts to Members at the Annual General Meeting

35th Annual General Meeting on 27th September 2024

:

1. Name & Registered Address of the Sole / first named Shareholder

- 2. Name(s) of the Joint Shareholder(s) (if any) :
- 3. Registered Folio No./ DP ID/ Client ID No.
- 4. Number of Shares held

I certify that I am a member/ Proxy for the member of the Company. I hereby record my presence at the 35th Annual General Meeting of the Company at Registered Office of the Company at # Survey No. 628, Temple Street, Bonthapally - 502 313, Gummadidala Mandal, Sangareddy District, Telangana State on Friday, 27th September 2024 at 11:45 A.M.

Member's/ Proxy's Name in Block Letters

Member's/ Proxy's Signature

SUBJECT: E-VOTING

In terms of the provisions of Section 108 of the Companies Act, 2013 read with Rule 20 of the Companies (Management and Administration) Rules, 2014 (hereinafter called "the Rules") and Regulation 44 of the SEBI (LODR) Regulations, 2015, the Company is providing facility to exercise votes on the items of business given in the Notice through electronic voting system, to members holding shares as on 30th August 2024 (End of Day) being the cut-off date (i.e. record date for the purpose of Rule 20(3)(vii) of the Rules) fixed for determining voting rights of members, entitled to participate in the e-voting process, through the e-voting platform provided by Central Depository Services Limited (CDSL).

The e-voting particulars are set out below:

| EVSN (E-Voting Sequence Number) | USER ID | PASSWORD |
|---------------------------------|------------------------------------------|---------------------------------|
| 240822025 | Please refer Notes No.7 d & 7 e of e-vot | ing instructions in the Notice. |

The e-voting period commences from 9:00 a.m. on 24th September 2024 and ends on 26th September 2024 by 5:00 p.m. The members of the Company, holding shares either in physical or demat form, as on the cut-off date of 30th August 2024, may cast their vote electronically.

For instructions on e-voting, please read the attached Notice of the Annual General Meeting. This communication forms an integral part of the Notice for convening the Annual General Meeting of the Company to be held on 27th September 2024.





Phyto Chem (India) Limited (CIN: L24110TG1989PLC009500)

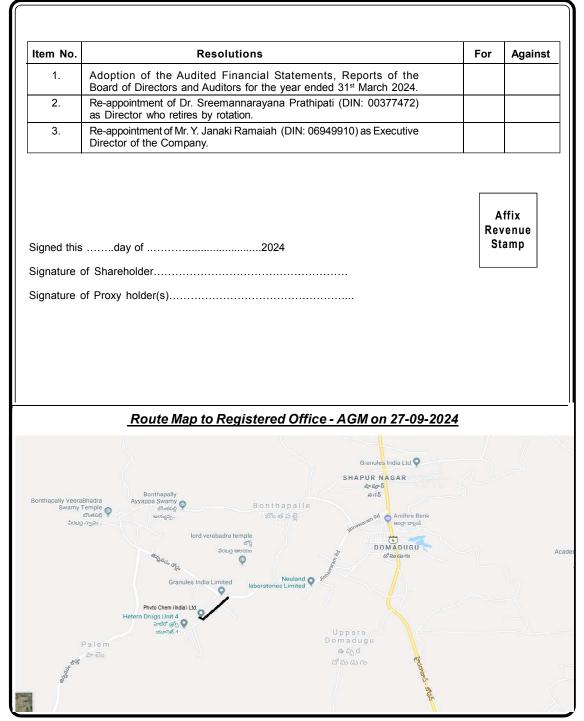
(CIN: L241101G1989PLC009500) Survey No. 628, Temple Street, Bonthapally - 502 313, Gummadidala Mandal, Sangareddy District, Telangana State.

Proxy Form

[Pursuant to Section 105(6) of the Companies Act, 2013 and Rule 19(3) of the Companies (Management and Administration) Rule, 2014.

| CII | N | L24110TG1989PLC009500 |
|-----|--------------------------------------------------------------------------------------------|--------------------------------------------------------------------------------------------------------------------|
| Na | me of the Company | M/s. Phyto Chem (India) Limited |
| Со | rporate office | No.8-3-229/23, First Floor, Thaherville, Yousufguda Checkpost, Hyderabad - 500 045, Telangana State. |
| Re | gistered office | Survey No. 628, Temple Street, Bonthapally - 502 313, Gummadidala Mandal, Sangareedy District, Telangana State. |
| Na | me of the Member(s) | |
| Re | gistered Address | |
| En | nail Id | |
| Fo | lio No / Client ID | DP ID: |
| | | |
| | reby appoint | r(s) of shares of the above named Company |
| 1 | Name | |
| 1 | Name Address | Gimestum |
| 1 | | Signature |
| 1 | Address | Signature |
| 1 | Address E- Mail ID | Signature |
| | Address E- Mail ID or failing him | |
| | Address E- Mail ID or failing him Name Address E- Mail ID | Signature |
| | Address E- Mail ID or failing him Name Address | |
| | Address E- Mail ID or failing him Name Address E- Mail ID | |
| 2 | Address E- Mail ID or failing him Name Address E- Mail ID or failing him | Signature |
| 2 | AddressE- Mail IDor failing himNameAddressE- Mail IDor failing himName | |

As my/ our proxy to attend and vote (on a poll) for me/ us and on my/ our behalf at the 35th Annual General meeting of the Company, to be held on Friday the 27th day of September 2024 at 11:45 A.M. at the Registered Office of the Company at # Survey No. 628, Temple Street, Bonthapally-502 313, Gummadidala Mandal, Sangareddy District, Telangana State and at any adjournment thereof in respect of such resolutions as are indicated below:



Printed Matter

If undelivered, Please return to :



Phyto Chem (India) Limited

CIN : L24110TG1989PLC009500 Survey No. 628, Temple Street, Bonthapally - 502 313, Gummadidala Mandal, Sangareddy District, Telangana State.

Leo Printers @ 9866353646